Deployment Health Assessments

U.S. Armed Forces

September 2020

(Data through August 2020)

Armed Forces Health Surveillance Branch

Report Date: 22 September 2020

Update: Deployment Health Assessments, U.S. Armed Forces, September 2020

Since January 2003, pronounced fluctuations in the monthly numbers of pre- and post-deployment health assessment (PDHA) forms transmitted to the Armed Forces Health Surveillance Branch (AFHSB) generally have corresponded to times of departure and return of large numbers of service members who deployed. For the purposes of this report about service members' responses to the assessment questions, it is important to note that the denominator is the total number of service members who completed deployment-related assessments, not the total number of service members eligible for the assessments.

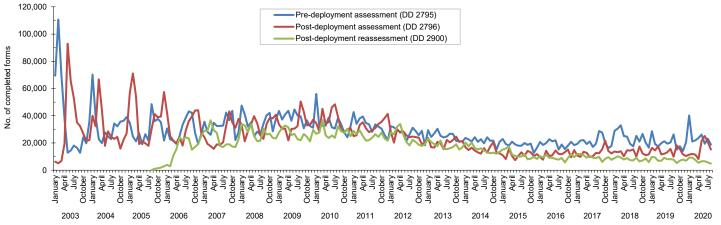
From January 2015 through August 2020, monthly counts of pre-deployment health assessment forms showed the greatest variation compared to the other deployment health assessment forms (Figure 1). The most pronounced fluctuations in monthly counts of pre-deployment health assessment forms during this period occurred from June 2017 through July 2020. (Figure 1). For the past 8 years, counts of post-deployment health reassessment (PDHRA) forms showed a pronounced downward trend; since June 2017, the monthly counts of these questionnaires were consistently lower than the monthly counts of PDHA forms. Moreover, the average monthly number of PDHRA forms (6,845) during the most recent 12 months (September 2019–August 2020) was the single lowest 1-year average since July 2006 (Table 1, data not shown). The average monthly number of PDHA forms (15,121) during the most recent 12 months was the highest 1-year average since November 2014 (Table 1, data not shown). This recent uptick in the number of PDHA forms reflects the spike in the monthly number of completed pre-deployment health assessment forms that occurred in January 2020 (Figure 1).

During the past 12 months, the percentages of total returned deployers who rated their health as either "fair" or "poor" ranged from 5.4% to 10.0% on PDHA questionnaires and from 6.4% to 9.3% on PDHRA questionnaires (**Figure 2**). The percentages of total service members who rated their health as either "fair" or "poor" on pre-deployment questionnaires during this period varied between 2.2% and 5.6%.

In general, the percentages of "exposure concerns" self-reported on PDHA and PDHRA forms were higher among reserve component members than among active component members; a similar pattern is apparent for the percentages of "health concerns" self-reported on PDHA forms (Table 2, Figure 3). Active component Marine Corps members were 1.6 times as likely to report 2 or more PTSD symptoms at the time of the PDHRA compared to the time of the PDHA (Table 2).

At the time of return from deployment, 18.9% of active component and 15.5% of reserve component service members reported any depression symptoms. Service members in the active and reserve components were 3.7 and 9.2 times as likely, respectively, to receive a mental health referral 3-6 months after deployment, compared to the time of their return from deployment. Moreover, at the time of the PDHRA, reservists were 2.0 times as likely to receive a mental health referral as members of the active component (Table 2).

Figure 1. Numbers of deployment health assessment and reassessment forms, by month, U.S. Armed Forces, January 2003–August 2020



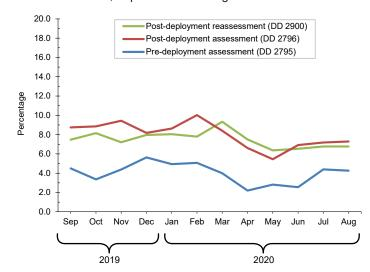
No., number

Table 1. Number of deployment-related health assessment forms, by month, U.S. Armed Forces, September 2019–August 2020

	Pre-depl assess DD 2	ment	Post-dep assess DD 2	ment	Post-deployment reassessment DD 2900		
	No.	%	No.	%	No.	%	
Total Average 2019	261,755 21,813	100.0	181,455 15,121	100.0	82,138 6,845	100.0	
September October November December 2020 January February March April	15,114 17,518 14,127 20,555 40,188 21,071 21,992 23,590	5.8 6.7 5.4 7.9 15.4 8.0 8.4 9.0	18,240 15,728 11,625 10,367 11,483 11,961 11,338 8,156	10.1 8.7 6.4 5.7 6.3 6.6 6.2 4.5	5,282 6,954 7,814 6,910 9,219 9,202 7,447 5,430	6.4 8.5 9.5 8.4 11.2 11.2 9.1 6.6	
May June July August	26,176 19,431 23,181 18,812	10.0 7.4 8.9 7.2	21,562 25,170 20,647 15,178	11.9 13.9 11.4 8.4	6,567 6,641 5,714 4,958	8.0 8.1 7.0 6.0	

Source: Defense Medical Surveillance System (DMSS) as of 03-SEP-2020 Prepared by Armed Forces Health Surveillance Branch (AFHSB)

Figure 2. Percentages of deployment health assessment forms with self-assessed health status rated as either "fair" or "poor," by month, U.S. Armed Forces, September 2019–August 2020



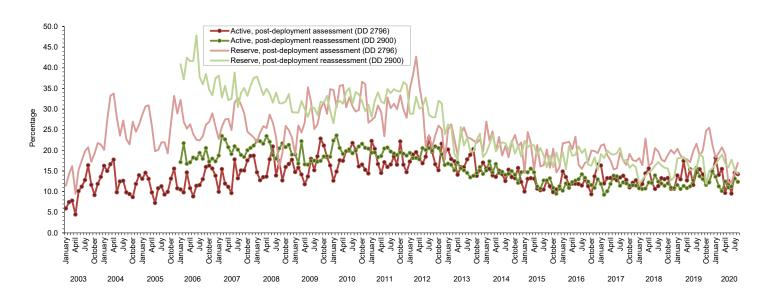
Pre-deployment health assessment forms are completed 30–90 days before departure for deployment. Post-deployment assessment forms are completed 1–30 days after return from deployment. Post-deployment health re-assessment forms are completed 90–180 days after return from deployment.

Table 2. Percentage of service members who endorsed selected questions or received referrals on health assessment forms, U.S. Armed Forces, September 2019-August 2020

	Army			Navy		Air Force		Marine Corps			All active component service members				
	Pre- deploy DD2795	Post- deploy DD2796	Reassessmt DD2900	Pre- deploy DD2795	Post- deploy DD2796	Reassessmt DD2900	Pre- deploy DD2795	Post- deploy DD2796	Reassessmt DD2900	Pre- deploy DD2795	Post- deploy DD2796	Reassessmt DD2900	Pre- deploy DD2795	Post- deploy DD2796	Reassessm DD2900
Active component	n= 98,230	n= 55,683	n= 22,853	n= 5,681	n= 5,621	n= 4,352	n= 40,157	n= 32,469	n= 25,436	n= 15,361	n= 16,276	n= 10,151	n= 159,429	n= 110,049	n= 62,792
	%	%	%	%	%	%	%	%	%	%	%	%	%	%	%
General health "fair" or "poor"	6.7	10.3	10.7	2.8	7.1	6.4	1.7	4.6	4.3	3.9	7.2	9.4	5.0	8.0	7.6
Health concerns, not wound or injury	6.9	17.8	10.7	5.3	15.7	11.6	3.6	10.7	8.9	4.8	11.7	10.7	5.8	14.7	10.1
Health worse now than before deployed	na	72.5	73.6	na	73.2	75.6	na	64.0	71.7	na	71.2	76.3	na	69.8	73.4
Exposure concerns	na	12.6	12.9	na	18.1	20.7	na	15.0	10.5	na	9.7	11.5	na	13.2	12.2
PTSD symptoms (two or more)	na	6.7	8.9	na	6.6	7.5	na	3.9	3.4	na	3.2	5.1	na	5.4	6.0
Depression symptoms (any)	na	22.5	22.3	na	22.5	22.3	na	12.6	10.7	na	17.7	19.8	na	18.9	17.2
Referral indicated by provider (any)	5.4	12.9	12.7	5.9	26.7	18.9	7.4	18.1	9.8	7.2	21.0	16.0	6.1	16.3	12.5
Mental health referral indicated ^a	1.6	2.5	10.1	0.9	6.0	16.4	1.4	3.4	8.7	0.8	2.4	14.5	1.4	2.9	10.7
Medical visit following referral ^b	98.3	98.3	97.1	87.6	84.6	88.7	99.1	98.6	99.2	96.4	91.0	90.7	98.0	95.7	95.2
	Army		Navy		Air Force		Marine Corps			All reserve component service members					
	Pre- deploy DD2795	Post- deploy DD2796	Reassessmt DD2900	Pre- deploy DD2795	Post- deploy DD2796	Reassessmt DD2900	Pre- deploy DD2795	Post- deploy DD2796	Reassessmt DD2900	Pre- deploy DD2795	Post- deploy DD2796	Reassessmt DD2900	Pre- deploy DD2795	Post- deploy DD2796	Reassessmi DD2900
Reserve component	n= 46,791	n= 46,687	n= 5,380	n= 3,249	n= 2,058	n= 2,306	n= 19,072	n= 15,561	n= 10,022	n= 871	n= 1,028	n= 999	n= 69,983	n= 65,334	n= 18,707
	%	%	%	%	%	%	%	%	%	%	%	%	%	%	%
General health "fair" or "poor"	1.4	7.7	8.8	1.1	10.4	10.3	8.0	4.5	5.0	0.8	11.3	8.6	1.2	7.1	6.9
Health concerns, not wound or injury	2.4	14.2	11.3	3.1	37.5	13.7	1.8	9.5	6.9	2.5	23.3	8.7	2.3	14.0	9.1
Health worse now than before deployed	na	72.4	69.8	na	75.0	77.7	na	72.7	74.3	na	78.1	77.0	na	72.7	73.5
Exposure concerns	na	15.8	12.2	na	40.6	36.8	na	16.0	12.8	na	20.4	16.5	na	16.7	15.8
PTSD symptoms (two or more)	na	6.5	8.0	na	9.0	10.7	na	3.0	3.2	na	6.7	9.3	na	5.7	5.8
Depression symptoms (any)	na	16.9	16.6	na	22.4	24.2	na	10.0	9.3	na	23.2	19.3	na	15.5	13.8
Referral indicated by provider (any)	2.3	13.5	16.2	6.7	43.4	39.2	3.4	16.7	22.0	5.7	43.0	31.6	2.8	15.6	23.0
Mental health referral indicated ^a	0.5	2.0	11.6	0.7	6.4	38.5	0.5	2.3	21.4	1.0	6.7	31.4	0.5	2.3	21.2
Medical visit following referral	84.8	99.7	55.2	94.7	93.1	57.5	90.1	83.1	79.0	96.7	95.5	34.6	87.8	94.1	68.0
PTSD, post-traumatic stress disorder															

PTSD, post-traumatic stress disorder

Figure 3. Percentages of service members with completed assessments who endorsed exposure concerns on post-deployment health assessments or reassessments, by component, by month, U.S. Armed Forces, January 2003-August 2020



^aIncludes behavioral health, combat stress and substance abuse referrals.

^bRecord of inpatient or outpatient visit within 6 months after referral.