Contract No.: 233-02-0086 MPR Reference No.: 6244-500

2006 Health Care Survey of DoD Beneficiaries:

Child Codebook and User's Guide

Publication Date: October 2006

Final

Submitted to:

TRICARE Management Activity 5111 Leesburg Pike, Suite 810 Falls Church, VA 22041 (703) 681-3636, ext. 5033

Task Order Officer: Kimberley Marshall, LCDR, Ph. D. Submitted by:

Mathematica Policy Research, Inc. 600 Maryland Ave., SW, Suite 550 Washington, DC 20024-2512 (202) 484-9220

Project Director: Eric Schone, Ph.D.

2006 ANNUAL HEALTH CARE SURVEY OF DOD BENEFICIARIES				
PAGE IS INTENTIONALLY LEFT BLANK TO ALLOW FOR DOUBLE-SIDED COPYING				

ij

10/12/06

Contents

Lists		Page
	Table of Variables	v
	Alphabetical Table of Variables	xi
Chapte	rs	
1	Introduction	1
2	Description of the HCSDB Child Database	5
3	Programming Guide	9
	 How to Make a Table Using SAS How to Make a Table Using SPSS Calculating Variances of Estimates 	30
4	Codebook	83
	References	179
	Appendices	
Α	Annotated Questionnaire	A-1
В	Crosswalk for 1999, 2000, 2002, 2003, 2004, 2005 and 2006 Child Questionnaires	B-1
С	Data Quality Coding Scheme and Coding Tables	C-1
D	SAS Proc Contents Alphabetical Child HCSDB 2006	D-1
Е	SAS Proc Contents Positional Child HCSDB 2006	E-1
F	Response Rate Table	F-1

10/12/06 iii

2006 ANNUAL HEALTH CARE SURVEY OF DOD BENEFICIARIES
PAGE IS INTENTIONALLY LEFT BLANK TO ALLOW FOR DOUBLE-SIDED COPYING

10/12/06 iv

Table of Variables

Page

	SAMPLING VARIABLES	
MPRID	- Unique MPR Identifier	85
MPCSMPL	- MPCSMPL - Military Personnel Category	85
SVCSMPL	- SVCSMPL - Branch of Service	85
SEXSMPL	- SEXSMPL - Sex	85
AGESMPL	- AGESMPL - Age	86
BGCSMPL	- BGCSMPL - Beneficiary Group	86
ENBGSMPL	- Enrollment by beneficiary category	86
STRATUM	- Sampling STRATUM	87
TNEXREG	- Beneficiary's TNEX Region	87
TNEXSMPL	- TNEXSMPL - Beneficiary TNEX region	87
E1	- Eligibility indicator for period = 1	88
E2	- Eligibility indicator for period = 2	88
E3	- Eligibility indicator for period = 3	88
E4	- Eligibility indicator for period = 4	88
E5	- Eligibility indicator for period = 5	88
E6	- Eligibility indicator for period = 6	89
	DEERS VARIABLES	
MRTLSTAT	- Marital Status	89
RACEETHN	- Race/Ethnic Code	89
DAGEQY	- Age (As of 11 December 2005)	89
FIELDAGE		90
PCM	- Age (As of April 1, 2006)	90
	- Primary Manager Code (CIV or MIL)	90
LEGDDSCD PNLCATCD	- DDS Code	90
	- Personnel Category Code (Duty Status)	90
MBRRELCD	- Member Relationship Code	91
DBENCAT	- Beneficiary Category	
DMEDELG	- Medical Privilege Code	91
DSPONSVC	- Derived Sponsor Branch of Service	92
MEDTYPE	- Medicare Type	92
PATCAT	- Aggregated Beneficiary Category	92
DCATCH	- Catchment Area	93
ACV	- ACV - Alternate Care Value	96
ENIL ON ADI	POST STRATIFICATION	
ENLSMPL	- ENLSMPL - Enrollment Sampling Group	96
FNSTATUS	- Final Status	96
KEYCOUNT	- # of Key Questions Answered	97
POSTSTR	- Post Stratification Cell	97
000001	QUESTIONNAIRE RESPONSES	
C06001	- Are you adult responsible for child	98
C06002A	- Child covered by TRICARE Prime	98
C06002B	- Child covered by TRICARE Extra/Standard	98
C06002C	- Child covered by civilian HMO	98
C06002D	- Child covered by other civilian insurance	98
C06002E	- Child covered by Medicaid	99
C06002F	- Child covered by Uniform Services Family Health Plan(USFHP)	99
C06002G	- Child covered by Federal Employee Health Benefit Program(FEHBP)	99
C06002H	- Not sure who child is covered by	99
C06002I	- Child was not covered by health plan last 12 months	99
C06003	- Which health plan did you use most	100
C06004	- Last 12 months:# months in a row child enrolled in health plan	100
C06005	- Type of facility child used most often	100
C06006	- Does child have personal Dr/Nurse	101

10/12/06 v

	- Rating of child's personal Dr/Nurse
	- Had same personal doctor/nurse before joining this health plan 101
	- How much problem to get personal Dr/Nurse102
	- Talk about feeling/growing/behaving102
	- Child has medical/behavioral/other condition lasting >3 months 102
	- Dr understands med/behvrl/othr cndtn's effect on child's daily life 102
C06013	- Dr understands med/behvrl/othr cndtn's effect on family's daily life
C06014	- Does child have primary care manager103
C06015	- Know name of child's primary care manager103
C06016	- In last 12 mos how much of problem to see PCM
	- Is primary care mgr military or civilian104
C06018	- Did you or a doctor think child needed to see specialist 104
	- How much problem to see specialist that child needed to see
	- In last 12 mos did child see specialist
	- Rating of specialist seen most often
	- Specialist same as personal Dr
C06023	- Call during regular hours to get help/advice
	- Called during regular hours did you get help
	- Have illness/injury that needed care right away
C06025	- Get needed care as soon as wanted
	- Make apptmnt for regular/routine healthcare
	0 11
	- Times to ER
	- Times to Dr office/Clinic (excluding ER)
	- Parent/Dr believed child needed care/tests/treatment
	- Problem to get necessary care
	- Needed approval from child's health plan for any care/tests/treatment
	- Problem wait for approval108
C06035	- Taken to exam room within 15 minutes
	- How often staff treat w/courtesy &respect109
	- How often were staff helpful109
C06038	- How often did staff listen carefully110
C06039	- How often did staff explain things to you110
C06040	- How often staff respect what had to say 110
C06041	- Child able to talk to Dr
	- Dr explain in way for child to understand 111
	- How often spend enough time w/child 111
	- Have questions about child's health or health care112
	- How often child's Dr made it easy to discuss concerns
	- How often you got specific info needed from child's Dr
	- How often you had your questions answered by child's Dr
	- Were any decisions made about your child's health care
	- How often child's Dr involved you as much as you wanted when decisions 113
0000-10	were made
C06050	- Rating of child's healthcare
	- Child enrolled in any kind of school or daycare
	- Child emblied in any kind of school of daycare
	- Got help needed from child's Dr in contacting child's school
C06054	- Got or tried to get special medical devices for child: eg walker, oxygen 115 equipmnt
C06055	- Problem getting special medical equipment for child
	- Someone from health plan/Dr's office helped get special med equipment 115
	- Got or tried to get special therapy for child: eg physical/occupational/speech 116
	therapy
	- Problem getting special therapy for child
	- Someone from health plan/Dr's office helped get special therapy for child 116
C06060	- Got or tried to get treatment/counseling for child's emotnl/develpmnt/behavrl 116 prblm
C06061	Problem getting treatment or counseling for child

10/12/06 vi

C06062	 Someone from health plan/Dr's office helped get treatmnt/counseling
C06063	- Child got care from more than one kind of health care provider
C06064	- Someone from health plan/Dr's office helped coordinate child's care from
000001	different services
C06065	- Look for info/written material
C06066	- Problem to find/understand info in written material
C06067	- Call customer service to get info
C06068	- Problem to get help when call customer service
C06069	- Experience with paperwork
C06070	- Problem with paperwork
C06071	- Rating of experience with child's health plan
C06072	- Child get prescription or you refilled child's prescription
C06073	- Problem getting child's prescription medicine
C06074	- Someone from health plan/Dr's office helped get child's prescription
C06075	- Rate child's overall health
C06076	- Child use medicine prescribed by Dr
C06077	- Medicine b/c medical,behavioral,other
C06078	- Medicine b/c condition expected last>=12 mos
C06079	- Child needs/uses more medical,mntl,eductnl services than is usual
C06080	- Use services b/c of medical/behavioral/othr health condition
C06081	- Svcs b/c condition expected last>=12 mos
C06082	- Limited/prevented in ability
C06083	- Limited b/c medical, behavioral, other condition
C06084	- Limited b/c condition expected last>=1yr
C06085	- Need special therapy
C06086	- Therapy b/c medical, behavioral, other condition
C06087	- Therapy b/c condition expected to last>=1yr
C06088	- Problem for which needs trtmnt/counseling
C06089	- Trtmnt/counseling b/c conditn last>=1yr
C06090A	- Child receives services under PFPWD/ECHO
C06090B	- Child receives services under ICMP-PEC
C06090C	- Child receives services under CCTP
C06090D	- Child doesn't receive PFPWD/ECHO/ICMP-PEC/CCTP
C06091	- Child's disorder requires care frm specialist
C06092	- Family enrolled in EFMP
C06092	- Feet portion of child's height without shoes
C06093I	- Inches portion of child's height without shoes
C06094	- Child's weight without shoes on in pounds
C06095	- Past Week: Days child exercised for at least 20 min with exertion
C06096	- Past Week: Days child exercised for at least 30 min without exertion
C06097	- Past Week: Hours per day child watched TV, DVDs, and video
C06098	- Past Week: Child played video game/used computer
C06099	- Past Week: Times child ate fast food
C06100	- Past Year: Child wore seatbelt/rode in safety seat
C06101	- Past Year: Child wore helmet while riding bicycle
C06102	- Past Year: Child wore helmet while rollerblading/skateboarding
C06103	- How old is your child
C06103	- Is child male or female
C06104 C06105A	- Child Hispanic/Latino: No
C06105B	- Child Hispanic: Mexican/Mexican American/Chicano
C06105C	- Child Hispanic: Puerto Rican
C06105D	- Child Hispanic: Cuban
C06105E	- Child Hispanic: Other Spanish/Hispanic/Latino
C06105	- Is child Hispanic/Latino
C06106A	- Child race: White
C06106B	- Child race: Black
C06106C	- Child race: American Indian/Alaskan
C06106D	- Child race: Asian
C06106E	- Child race: Native Hawaiian/Pacific Islander

10/12/06 vii

C06107	- Your age now	137
C06108	- Are you male or female	137
C06109	- Highest grade/level you completed	138
C06110	- How are you related to the policy holder	138
C06111	- How related to child	138
C00111	NDC CURVEY FIELDING VARIABLES	130
ONITINAT	NRC SURVEY FIELDING VARIABLES	400
ONTIME	- On time indicator	138
FLAG_FIN	- Final Disposition	139
DUPFLAG	- Multiple Response Indicator	139
WEB	- Web/mail-out survey indicator	139
	CODING SCHEME FLAGS AND COUNTS	
N1A	- Coding Scheme Note 1A	139
N1	- Coding Scheme Note 1	139
N2	- Coding Scheme Note 2	140
N3	- Coding Scheme Note 3	140
N4	- Coding Scheme Note 4	140
N5	- Coding Scheme Note 5	140
N6	- Coding Scheme Note 6	141
N7	- Coding Scheme Note 7	141
N8	- Coding scheme Note 8	141
N9	- Coding scheme Note 9	141
N10		142
	- Coding Scheme Note 10	
N11	- Coding Scheme Note 11	142
N12	- Coding Scheme Note 12	142
N13	- Coding Scheme Note 13	142
N14	- Coding Scheme Note 14	143
N15	- Coding Scheme Note 15	143
N16	- Coding Scheme Note 16	143
N17	- Coding Scheme Note 17	144
N18	- Coding Scheme Note 18	144
N19	- Coding Scheme Note 19	144
N20	- Coding Scheme Note 20	144
N21	- Coding Scheme Note 21	145
N22	- Coding Scheme Note 22	145
N23	- Coding Scheme Note 23	145
N24	- Coding Scheme Note 24	145
N25	- Coding Scheme Note 25	146
N26	- Coding Scheme Note 26	146
N27	- Coding Scheme Note 27	146
N28	- Coding Scheme Note 28	147
N29	- Coding Scheme Note 29	147
N30	- Coding Scheme Note 30	147
N31	- Coding Scheme Note 31	147
MISS_1	- Count of: Violates Skip Pattern	148
MISS_4	- Count of: Incomplete grid error	148
MISS 5	- Count of: Don't know or not sure	148
MISS_5		149
_	- Count of: Not applicable - valid skip	
MISS_7	- Count of: Out-of-range error	149
MISS_8	- Count of: Multiple response error	149
MISS_9	- Count of: No response - invalid skip	150
MISS_TOT	- Total number of missing responses	151
	CONSTRUCTED VARIABLES	
CONUS	- CONUS - CONUS/OCONUS Indicator	151
XENRLLMT	- Enrollment in TRICARE Prime	152
XENR_PCM	- Enrollment by PCM type	152
XINS_COV	- Insurance Coverage	152
XBNFGRP	- Constructed Beneficiary Group	152
XBMIPCT	- Body Mass Index Percentile	153

10/12/06 viii

XBMICAT	- Body Mass Index Category	155
	- TNÉX Region	155
KMILOFFC	- Office wait of more than 15 minutes-Mil	155
	- Office wait of more than 15 minutes-Civ	155
	- Big problem getting referrals to spclst	156
		156
KDGFKDZ	- Big problem getting necessary care	
KMILOP	- Outpatient visits to military facility	156
KCIVOP	- Outpatient visits to civilian facility	156
KCIVINS	- Beneficiary covered by civilian insurance	157
	WEIGHTS	
BWT	- BWT - Basic Sampling Weight	157
	- ADJWT - Adjusted Weight	157
POP	- DEERS population by CELLNAME for weights	158
	- Final Weight	158
WRWT1	- Replicated/JackKnife Weight 1	159
WRWT2	- Replicated/JackKnife Weight 2	159
WRWT3	- Replicated/JackKnife Weight 3	159
	- Replicated/JackKnife Weight 4	160
		160
VVEVVIO	- Replicated/JackKnife Weight 5	
WRWT6	- Replicated/JackKnife Weight 6	160
WRWT7	- Replicated/JackKnife Weight 7	161
WRWT8	- Replicated/JackKnife Weight 8	161
WRWT9	- Replicated/JackKnife Weight 9	161
WRWT10	- Replicated/JackKnife Weight 10	162
WRWT11	- Replicated/JackKnife Weight 11	162
WRWT12	- Replicated/JackKnife Weight 12	162
	- Replicated/JackKnife Weight 13	163
	- Replicated/JackKnife Weight 14	163
	- Replicated/JackKnife Weight 15	163
WRWT16	- Replicated/JackKnife Weight 16	164
WRWT17	- Replicated/JackKnife Weight 17	164
\\\\\\\\\\\\\\\\\\\\\\\\\\\\\\\\\\\\\\	Poplicated/JackKnife Weight 17	164
WRWT18	- Replicated/JackKnife Weight 18	
	- Replicated/JackKnife Weight 19	165
	- Replicated/JackKnife Weight 20	165
WRWT21	- Replicated/JackKnife Weight 21	165
WRWT22	- Replicated/JackKnife Weight 22	166
WRWT23	- Replicated/JackKnife Weight 23	166
WRWT24	- Replicated/JackKnife Weight 24	166
WRWT25	- Replicated/JackKnife Weight 25	167
WRWT26	- Replicated/JackKnife Weight 26	167
	- Replicated/JackKnife Weight 27	167
	- Replicated/JackKnife Weight 28	168
	- Replicated/JackKnife Weight 29	168
	- Replicated/JackKnife Weight 30	168
WEWTOO	- Replicated/JackKnife Weight 31	169
	- Replicated/JackKnife Weight 32	169
	- Replicated/JackKnife Weight 33	169
	- Replicated/JackKnife Weight 34	170
	- Replicated/JackKnife Weight 35	170
WRWT36	- Replicated/JackKnife Weight 36	170
WRWT37	- Replicated/JackKnife Weight 37	171
WRWT38	- Replicated/JackKnife Weight 38	171
	- Replicated/JackKnife Weight 39	171
	- Replicated/JackKnife Weight 40	172
	- Replicated/JackKnife Weight 41	172
	- Replicated/JackKnife Weight 42	172
	- Replicated/JackKnife Weight 43	173
	- Replicated/JackKnife Weight 44	173
WRWT45	- Replicated/JackKnife Weight 45	173

10/12/06 ix

- Replicated/JackKnife Weight 46	174
- Replicated/JackKnife Weight 47	174
- Replicated/JackKnife Weight 48	174
- Replicated/JackKnife Weight 49	175
- Replicated/JackKnife Weight 50	175
- Replicated/JackKnife Weight 51	175
- Replicated/JackKnife Weight 52	176
- Replicated/JackKnife Weight 53	176
- Replicated/JackKnife Weight 54	176
- Replicated/JackKnife Weight 55	177
- Replicated/JackKnife Weight 56	177
- Replicated/JackKnife Weight 57	177
- Replicated/JackKnife Weight 58	178
- Replicated/JackKnife Weight 59	178
- Replicated/JackKnife Weight 60	178
	- Replicated/JackKnife Weight 47 - Replicated/JackKnife Weight 48 - Replicated/JackKnife Weight 49 - Replicated/JackKnife Weight 50 - Replicated/JackKnife Weight 51 - Replicated/JackKnife Weight 52 - Replicated/JackKnife Weight 53 - Replicated/JackKnife Weight 54 - Replicated/JackKnife Weight 55 - Replicated/JackKnife Weight 56 - Replicated/JackKnife Weight 57 - Replicated/JackKnife Weight 58 - Replicated/JackKnife Weight 58 - Replicated/JackKnife Weight 59

10/12/06 x

Alphabetical Table of Variables

		Page
ACV	- ACV - Alternate Care Value	96
ADJWT	- ADJWT - Adjusted Weight	
AGESMPL	- AGESMPL - Age	
BGCSMPL	- BGCSMPL - Beneficiary Group	
BWT	- BWT - Basic Sampling Weight	
C06001	- Are you adult responsible for child	
C06002A	- Child covered by TRICARE Prime	
C06002B	- Child covered by TRICARE Extra/Standard	
C06002C	- Child covered by civilian HMO	
C06002D	- Child covered by other civilian insurance	
C06002E	- Child covered by Medicaid	
C06002F	- Child covered by Uniform Services Family Health Plan(USFHP)	99
C06002G	- Child covered by Federal Employee Health Benefit Program(FEHBP)	
C06002H	- Not sure who child is covered by	
C06002I	- Child was not covered by health plan last 12 months	99
C06003	- Which health plan did you use most	
C06004	- Last 12 months:# months in a row child enrolled in health plan	100
C06005	- Type of facility child used most often	
C06006	- Does child have personal Dr/Nurse	101
C06007	- Rating of child's personal Dr/Nurse	101
C06008	- Had same personal doctor/nurse before joining this health plan	101
C06009	- How much problem to get personal Dr/Nurse	102
C06010	- Talk about feeling/growing/behaving	102
C06011	- Child has medical/behavioral/other condition lasting >3 months	102
C06012	- Dr understands med/behvrl/othr cndtn's effect on child's daily life	102
C06013	- Dr understands med/behvrl/othr cndtn's effect on family's daily life	103
C06014	- Does child have primary care manager	103
C06015	- Know name of child's primary care manager	103
C06016	- In last 12 mos how much of problem to see PCM	
C06017	- Is primary care mgr military or civilian	
C06018	- Did you or a doctor think child needed to see specialist	
C06019	- How much problem to see specialist that child needed to see	
C06020	- In last 12 mos did child see specialist	
C06021	- Rating of specialist seen most often	105
C06022	- Specialist same as personal Dr	105
C06023	- Call during regular hours to get help/advice	
C06024	- Called during regular hours did you get help	
C06025	- Have illness/injury that needed care right away	
C06026	- Get needed care as soon as wanted	106
C06027	- Make apptmnt for regular/routine healthcare	106
C06028	- How often child got apptmnt for care as soon as wanted	
C06029	- Times to ER	107
C06030	- Times to Dr office/Clinic (excluding ER)	
C06031	- Parent/Dr believed child needed care/tests/treatment	
C06032	- Problem to get necessary care	108
C06033	- Needed approval from child's health plan for any care/tests/treatment	
C06034	- Problem wait for approval	108
C06035	- Taken to exam room within 15 minutes	
C06036	- How often staff treat w/courtesy &respect	
C06037	- How often were staff helpful	
C06038	- How often did staff listen carefully	
C06039	- How often did staff explain things to you	
C06040	- How often staff respect what had to say	110
C06041	- Child able to talk to Dr	111
C06042	- Dr explain in way for child to understand	111
C06043	- How often spend enough time w/child	111

10/12/06 xi

C06044	- Have questions about child's health or health care
C06045	- How often child's Dr made it easy to discuss concerns
C06046	- How often you got specific info needed from child's Dr
C06047	- How often you had your questions answered by child's Dr
C06048	- Were any decisions made about your child's health care
C06049	How often child's Dr involved you as much as you wanted when decisions were made
C06050	- Rating of child's healthcare
C06051	- Child enrolled in any kind of school or daycare
C06051	- Needed child's Dr to contact school about child's health
C06053	- Got help needed from child's Dr in contacting child's school
C06054	- Got or tried to get special medical devices for child: eg walker, oxygen equipmnt
C06055	- Problem getting special medical equipment for child
C06056	- Someone from health plan/Dr's office helped get special med equipment
C06057	
C06057	- Got or tried to get special therapy for child: eg physical/occupational/speech therapy
C06058	- Problem getting special therapy for child
C06059	- Someone from health plan/Dr's office helped get special therapy for child
C06060	- Got or tried to get treatment/counseling for child's emotnl/develpmnt/behavrl prblm
C06061	- Problem getting treatment or counseling for child
C06062	- Someone from health plan/Dr's office helped get treatmnt/counseling
C06063	- Child got care from more than one kind of health care provider
C06064	Someone from health plan/Dr's office helped coordinate child's care from different services
COGOGE	- Look for info/written material
C06065	
C06066	- Problem to find/understand info in written material
C06067	- Call customer service to get info
C06068	- Problem to get help when call customer service
C06069	- Experience with paperwork
C06070	- Problem with paperwork
C06071	- Rating of experience with child's health plan
C06071	- Child get prescription or you refilled child's prescription
C06073	- Problem getting child's prescription medicine
C06074	- Someone from health plan/Dr's office helped get child's prescription
C06075	- Rate child's overall health
C06076	- Child use medicine prescribed by Dr
C06077	- Medicine b/c medical, behavioral, other
C06078	- Medicine b/c condition expected last>=12 mos
C06079	- Child needs/uses more medical,mntl,eductnl services than is usual
	- Use services b/c of medical/behavioral/othr health condition
C06080	
C06081	- Svcs b/c condition expected last>=12 mos
C06082	- Limited/prevented in ability
C06083	- Limited b/c medical, behavioral, other condition
C06084	- Limited b/c condition expected last>=1yr
C06085	- Need special therapy
C06086	- Therapy b/c medical, behavioral, other condition
C06087	- Therapy b/c condition expected to last>=1yr
C06088	- Problem for which needs trtmnt/counseling
C06089	- Trtmnt/counseling b/c conditn last>=1yr
C06090A	- Child receives services under PFPWD/ECHO
C06090B	- Child receives services under ICMP-PEC
C06090C	- Child receives services under CCTP
C06090D	- Child doesn't receive PFPWD/ECHO/ICMP-PEC/CCTP
C06091	- Child's disorder requires care frm specialist
C06092	- Family enrolled in EFMP
C06093F	- Feet portion of child's height without shoes
C06093I	- Inches portion of child's height without shoes
C06094	- Child's weight without shoes on in pounds

10/12/06 xii

C06095	- Past Week: Days child exercised for at least 20 min with exertion	131
C06096	- Past Week: Days child exercised for at least 30 min without exertion	131
C06097	- Past Week: Hours per day child watched TV, DVDs, and video	131
C06098	- Past Week: Child played video game/used computer	132
C06099	- Past Week: Times child ate fast food	132
C06100	- Past Year: Child wore seatbelt/rode in safety seat	132
C06101	- Past Year: Child wore helmet while riding bicycle	133
C06102	- Past Year: Child wore helmet while rollerblading/skateboarding	133
C06103	- How old is your child	134
C06104	- Is child male or female	134
C06105	- Is child Hispanic/Latino	136
C06105A	- Child Hispanic/Latino: No	134
C06105B	- Child Hispanic: Mexican/Mexican American/Chicano	135
C06105C	- Child Hispanic: Puerto Rican	135
C06105D	- Child Hispanic: Cuban	135
C06105E	- Child Hispanic: Other Spanish/Hispanic/Latino	135
C06106A	- Child race: White	136
C06106B	- Child race: Black	136
C06106C	- Child race: American Indian/Alaskan	136
C06106D	- Child race: Asian	137
		137
C06106E	- Child race: Native Hawaiian/Pacific Islander	
C06107	- Your age now	137
C06108	- Are you male or female	137
C06109	- Highest grade/level you completed	138
C06110	- How are you related to the policy holder	138
C06111	- How related to child	138
CONUS	- CONUS - CONUS/OCONUS Indicator	151
DAGEQY	- Age (As of 11 December 2005)	89
DBENCAT	- Beneficiary Category	91
DCATCH	- Catchment Area	93
DMEDELG	- Medical Privilege Code	91
DSPONSVC	- Derived Sponsor Branch of Service	92
DUPFLAG	- Multiple Response Indicator	139
E1		88
	- Eligibility indicator for period = 1	
E2	- Eligibility indicator for period = 2	88
E3	- Eligibility indicator for period = 3	88
E4	- Eligibility indicator for period = 4	88
E5	- Eligibility indicator for period = 5	88
E6	- Eligibility indicator for period = 6	89
ENBGSMPL	- Enrollment by beneficiary category	86
ENLSMPL	- ENLSMPL - Enrollment Sampling Group	96
FIELDAGE	- Age (As of April 1, 2006)	90
FLAG_FIN	- Final Disposition	139
FNSTATUS	- Final Status	96
KBGPRB1	- Big problem getting referrals to spclst	156
KBGPRB2	- Big problem getting necessary care	156
KCIVINS	- Beneficiary covered by civilian insurance	157
KCIVOFFC	- Office wait of more than 15 minutes-Civ	155
KCIVOP		
	- Outpatient visits to civilian facility	156
KEYCOUNT	- # of Key Questions Answered	97
KMILOFFC	- Office wait of more than 15 minutes-Mil	155
KMILOP	- Outpatient visits to military facility	156
LEGDDSCD	- DDS Code	90
MBRRELCD	- Member Relationship Code	91
MEDTYPE	- Medicare Type	92
MISS_1	- Count of: Violates Skip Pattern	148
MISS_4	- Count of: Incomplete grid error	148
MISS_5	- Count of: Don't know or not sure	148
MISS_6	- Count of: Not applicable - valid skip	149
MISS_7	- Count of: Out-of-range error	149
·····•		

10/12/06 xiii

MICC	Count of Multiple recognition		
	Count of: Multiple response error		
	Count of: No response - invalid skip		
MISS_TOT -	- Total number of missing responses		
MPCSMPL -	· MPCSMPL - Military Personnel Category85		
	· Unique MPR Identifier 85		
	· Marital Status 89		
	· Coding Scheme Note 1		
N10 -	· Coding Scheme Note 10		
	· Coding Scheme Note 11		
N12 -	· Coding Scheme Note 12		
	· Coding Scheme Note 13		
	Coding Scheme Note 14		
	· Coding Scheme Note 15		
N16 -	· Coding Scheme Note 16 143		
N17 -	· Coding Scheme Note 17 144		
N18 -	· Coding Scheme Note 18 144		
	· Coding Scheme Note 19 144		
	· Coding Scheme Note 1A 139		
N2 -	· Coding Scheme Note 2		
N20 -	· Coding Scheme Note 20		
	· Coding Scheme Note 21		
	· Coding Scheme Note 23		
	· Coding Scheme Note 24		
	Coding Scheme Note 25		
	· Coding Scheme Note 26 146		
N27 -	· Coding Scheme Note 27 146		
N28 -	· Coding Scheme Note 28 147		
N29 -	- Coding Scheme Note 29 147		
N3 -	· Coding Scheme Note 3		
	· Coding Scheme Note 30 147		
	· Coding Scheme Note 31 147		
	· Coding Scheme Note 4		
	· Coding Scheme Note 5		
	· Coding Scheme Note 6		
	· Coding Scheme Note 7		
	· Coding scheme Note 9		
	On time indicator		
	Aggregated Beneficiary Category		
	Primary Manager Code (CIV or MIL)90		
	Personnel Category Code (Duty Status)90		
POP -	DEERS population by CELLNAME for weights		
POSTSTR -	Post Stratification Cell 97		
RACEETHN -	- Race/Ethnic Code		
	· SEXSMPL - Sex		
	Sampling STRATUM87		
SVCSMPL -	SVCSMPL - Branch of Service		
	· Beneficiary's TNEX Region		
	· TNEXSMPL - Beneficiary TNEX region		
	· Web/mail-out survey indicator		
WRWT -	Final Weight		
WRWT1 -	Replicated/JackKnife Weight 1		
	Replicated/JackKnife Weight 10		
	Replicated/JackKnife Weight 11162		
	Replicated/JackKnife Weight 12162		
WRWT13 -	Replicated/JackKnife Weight 13 163		
	Replicated/JackKnife Weight 14 163		
	· Replicated/JackKnife Weight 15 163		
	Replicated/JackKnife Weight 16		

10/12/06 xiv

WRWT17	- Replicated/JackKnife Weight 17 164	4
WRWT18	- Replicated/JackKnife Weight 18 164	4
WRWT19	- Replicated/JackKnife Weight 19 165	5
	- Replicated/JackKnife Weight 2	
	- Replicated/JackKnife Weight 20	
	- Replicated/JackKnife Weight 21	
	- Replicated/JackKnife Weight 22	
WRWT23	- Replicated/JackKnife Weight 23	
	- Replicated/JackKnife Weight 25	
	- Replicated/JackKnife Weight 26	
	- Replicated/JackKnife Weight 27	
	- Replicated/JackKnife Weight 28	
	- Replicated/JackKnife Weight 29	
	- Replicated/JackKnife Weight 3	
	- Replicated/JackKnife Weight 30	
	- Replicated/JackKnife Weight 31	Э
WRWT32	- Replicated/JackKnife Weight 32	9
WRWT33	- Replicated/JackKnife Weight 33 169	9
	- Replicated/JackKnife Weight 34 170	J
	- Replicated/JackKnife Weight 35 170	
	- Replicated/JackKnife Weight 36 170	
	- Replicated/JackKnife Weight 37	
	- Replicated/JackKnife Weight 38	
	- Replicated/JackKnife Weight 39	
	- Replicated/JackKnife Weight 4	
	- Replicated/JackKnife Weight 40	
	- Replicated/JackKnife Weight 41	
	- Replicated/JackKnife Weight 42	
	- Replicated/JackKnife Weight 43	
	- Replicated/JackKnife Weight 44	
	- Replicated/JackKnife Weight 45	
	- Replicated/JackKnife Weight 46	
	- Replicated/JackKnife Weight 47	
WRWT48	- Replicated/JackKnife Weight 48 174	4
WRWT49	- Replicated/JackKnife Weight 49 175	5
WRWT5	- Replicated/JackKnife Weight 5	J
WRWT50	- Replicated/JackKnife Weight 50 175	5
	- Replicated/JackKnife Weight 51 175	5
	- Replicated/JackKnife Weight 52 176	3
	- Replicated/JackKnife Weight 53 176	
	- Replicated/JackKnife Weight 54	
WRWT55	- Replicated/JackKnife Weight 55	
WRWT56	- Replicated/JackKnife Weight 56	
WRWT57	- Replicated/JackKnife Weight 57	
WRWT58	- Replicated/JackKnife Weight 58	
WRWT59	Poplicated/JackKnife Weight 50	
WEW 139	- Replicated/JackKnife Weight 59	
	- Replicated/JackKnife Weight 6	
	- Replicated/JackKnife Weight 60	
	- Replicated/JackKnife Weight 7	
	- Replicated/JackKnife Weight 8	
	- Replicated/JackKnife Weight 9	
	- Body Mass Index Category	
	- Body Mass Index Percentile	
	- Constructed Beneficiary Group	2
XENR_PCM	- Enrollment by PCM type	2
XENRLLMT	- Enrollment in TRICARE Prime	2
	- Insurance Coverage	
	- TNEX Region	

10/12/06 xv

2006 ANNUAL HEALTH CARE SURVEY OF DOD BENEFICIARIES

PAGE IS INTENTIONALLY LEFT BLANK TO ALLOW FOR DOUBLE-SIDED COPYING

10/12/06 xvi



Introduction

This Codebook and Users' Guide provides programmers and analysts with a tool to assist them in creating their own cross-tabulations and basic statistical estimates using the 2006 Child Health Care Survey of DoD Beneficiaries (HCSDB). It is intended for users wanting to create tables and to perform analyses other than those in the reports associated with this project.

Any user who wishes to recreate specific tables from the analytic report should also refer to "The 2006 Health Care Survey of DoD Beneficiaries: Child Technical Manual." That document outlines the procedures required to reproduce the child report cards using HCSDB data.

This chapter explains how to use this guide, reviews the survey, briefly describes the sample design, and concludes with a list of other documents on the HCSDB data that may be useful for policymakers, administrators, or other users.

How to Use This Guide

Chapter 2 describes the database conventions and types of variables in the database. This chapter explains the relationship of the raw survey data to the cleaned and constructed variables preferred for data analyses.

Chapter 3 provides table-making instructions in both SAS and SPSS, presenting the basic computer programming code needed to tabulate the data in SAS and the interactive steps for generating tables in SPSS. Either package may be used. While we assume that most users have some knowledge of computer systems and statistical processing, examples of how to create tables and the resulting output are given to simplify the process of tabulating the data. Because of the complex sample design, users interested in measuring the precision of their results will need to use a statistical package capable of calculating standard errors for stratified surveys, such as SUDAANTM or WesVar PC[®]. Sample programming code is included to estimate standard errors using methods that are appropriate for the complex sample design.

Chapter 4 is the codebook describing each variable in the database, including a list of all possible values of the variable, weighted and unweighted frequency counts and percent occurrences for each value, and the values' interpretation or formatting. The codebook helps users assess the availability of certain measures, specify variables of interest, and identify all possible values of a variable. The variables are listed in the order of their position on the data file, where they are grouped according to source as follows:

- Sampling variables used to place beneficiaries in appropriate strata
- Information from the Defense Enrollment Eligibility Reporting System (DEERS) at the time of sampling
- Post stratification
- Questionnaire responses: cleaned and recoded
- Variables created during the fielding of the survey
- Coding Scheme flags and missing value counts
- Constructed variables for analysis
- Weights

10/12/06

We also provide an alphabetical quick-reference list after the table of contents to help the user locate each variable.

Users who wish to know more about the technical aspects of the database creation, construction of new variables, or MPR's report production procedures should refer to "The 2006 Health Care Survey of DoD Beneficiaries: Child Technical Manual," available from the TRICARE Management Activity Office.

What is the HCSDB?

The HCSDB is an annual health care survey that was first fielded in 1995 for active duty military personnel, retirees, and their adult family members. In 1996 and 1997, the survey was expanded to include topics related to health care of children. In those years, the survey consisted of two separate questionnaires: Form A for adults and Form C for children's topics. The 1998 HCSDB did not include a child survey. With the 1999 HCSDB, fielding of the child survey was resumed. The survey is sponsored by the Assistant Secretary of Defense (Health Affairs) [OASD (HA)], under authority of the National Defense Authorization Act for Fiscal Year 1993 (P.L. 102-484). The child survey assesses parents' satisfaction with and access to their child's health care, TRICARE Prime, communication and customer service related to pediatric care. Note that prior to 2002, the title of the survey referred to the survey reference period. For example, the survey fielded in 2000 described children's experiences beginning in 1999 and was known as the 1999 Child HCSDB. Beginning in 2002, the survey title refers to the year the survey was fielded.

The 2006 Child HCSDB was closely modeled on the Consumer Assessment of Health Plans Survey (CAHPS) 3.0 survey instruments so that findings for children in the military health system (MHS) could be compared with the results of CAHPS surveys of privately insured children in the civilian sector. Most of the survey questions are identical to the CAHPS questions. CAHPS is a survey program sponsored by the Agency for Health Care Research and Quality (AHRQ), U.S. Department of Health and Human Services, and the Picker Institute. The program is designed to monitor the satisfaction and access of civilian health care plan beneficiaries. A few of the questions are "CAHPS-like" but are modified slightly to better fit the MHS context; some questions are unique to issues related to TRICARE. The annotated child questionnaire appears in Appendix A.

The Child HCSDB covers the following topics:

- Health Plan. This section collects data on TRICARE Prime enrollment and the use of supplemental insurance and/or other private insurance by the child in the past 12 months.
- Your Child's Personal Doctor or Nurse. In this section, respondents are asked about their relationship with their child's personal doctor or nurse. They are asked to rate their child's personal doctor or nurse on a scale of 0 to 10 where 0 is the worst and 10 is the best. There are additional questions on problems receiving care from a TRICARE primary care manager.
- Getting Health Care from a Specialist. This section collects information about the child's need
 for and access to care from specialists. Respondents rate the specialist that their child sees most
 frequently on a scale from 0 to 10 where 0 is the worst and 10 is the best.
- Your Child's Health Care in the Last 12 Months. This section collects information on the care children of DoD beneficiaries received in the past 12 months. These questions cover topics such as availability of providers and their staff, convenience, and courtesy and respect shown by providers and their staff. These questions are similar in content and format to questions in CAHPS.
- Specialized Services. In this section, parents are asked about requests for special medical equipment and therapy for their children. There are additional questions on how much of a problem it was to obtain each of these services.
- Your Child's Health Plan. This section is designed to measure beneficiaries' satisfaction with their child's primary health plan. Respondents are asked to rate their child's health plan on a scale of 0 to 10, where 0 is the worst and 10 is the best. Additionally, respondents are asked questions on problems with claims processing for their child, finding and understanding written materials from their child's health plan, customer service, and processing paperwork.

- Prescription Medications. This section collects information on obtaining prescription medication for beneficiaries' children.
- About Your Child and You. This section collects demographic information about the child, including general and special health conditions, physicial activities, age, gender, and race. Respondents also report their age, gender, education level, and relationship to the child. This section includes a battery of questions designed to identify children with special health care needs.

Sample Design Overview

The sample of beneficiaries for the child HCSDB was drawn from an extract file of the DEERS database of military health system (MHS) beneficiaries with a reference date of December 11, 2005. The DEERS extract file includes all eliqible MHS beneficiaries as follows:

- Younger than eighteen years of age on December 11, 2005.
- Eligible for military health care benefits as of December 11, 2005.
- Sponsor of the child beneficiary must have been a member of one the following: Army, Navy, Air Force, Marine Corps, Coast Guard, Public Health Service (PHS), or National Oceanic and Atmospheric Administration (NOAA).
- The sponsor of the child must have been one of the following: active duty, recalled to active duty, academy student/Navy OCS, National Guard, Reserve, transitional loss (RIF), or retired.

A stratified probability sample design was used to select DoD health care beneficiaries for the 2006 Child HCSDB. Strata were defined by a combination of geographic area, age group, and enrollment status. Specific information on the sample design appears in, "The 2006 Health Care Survey of DoD Beneficiaries: Child Sample Report", Mathematica Policy Research, Washington, D.C.

From a sample of 35,000, 8,954 sponsors of children in MHS completed and returned the 2006 Child HCSDB questionnaire by mail or by internet between March 2006 and May 2006, yielding a response rate of 25.8 percent. Information on developing response rates can be found in "The 2006 Health Care Survey of DoD Beneficiaries: Child Technical Manual".

Other Documents on the 2006 Child HCSDB

This document is intended for programmers and analysts using the 2006 Child HCSDB data. Following is a list of other documents that may be requested from the TRICARE Management Activity Office:

- The 2006 Health Care Survey of DoD Beneficiaries: Child Sample Report
- The 2006 Health Care Survey of DoD Beneficiaries: Child Technical Manual

2006 ANNUAL HEALTH CARE SURVEY OF DOD BENEFICIARIES

PAGE IS INTENTIONALLY LEFT BLANK TO ALLOW FOR DOUBLE-SIDED COPYING

10/12/06



Description of the Child HCSDB Database

This chapter presents the procedures for developing the database, and presents the database file layout.

Variable Naming Conventions

The conventions used to name variables on the 2006 Child HCSDB data file are listed below and summarized in Table 2.1.

- Survey Variables. Survey variable names consist of up to eight alphanumeric characters that start with an alpha character ("C" for Child survey variables), followed by a year designation ("06") and ending with question number and, if necessary, one alpha character to identify the relevant survey question. For example, the variable representing the first question on the Child survey is given the name C06001. Recoded variables have the same names as on the survey. The original ones are suffixed with "_O" (these will not be on the public release file).
- Coding Scheme Flags and Counts. Coding Scheme flags, variables N1-N31, reference the notes in the Coding Scheme for Child Survey. N4, for example, is set when checking the values of C06014 and C06015 through C06017. See the Coding Scheme in Appendix C for more information. Coding Scheme counts are sums of missing value responses for each questionnaire; each of these variable names begins with the 4 characters "MISS".
- Constructed Independent Variables. Independent variables are prefixed with an "X." These
 include original survey variables modified as a result of data cleaning or recoding and newly
 constructed variables that did not previously exist on the survey file. For example, since the
 variable EMBGSMPL was modified as a result of data cleaning and recoding, it was renamed
 XENR_PCM.
- Constructed Dependent Variables. All newly constructed dependent variables are prefixed with a "K".

TABLE 2.1

NAMING CONVENTIONS FOR 2006 HCSDB VARIABLES (VARIABLES REPRESENTING SURVEY QUESTIONS)

1 st Character: Survey Type	2 nd – 3 rd Characters: Survey Year	4 th – 6 th Characters: Question #	Additional Characters: Additional Information
C= Health Beneficiaries (17 and younger, Child Questionnaire)	06	001-111	A to I are used to label responses associated with a multiple response question

(Constructed Variables)

1 st Characters: Variable Group	Additional Characters: Additional Information
N=Coding scheme notes	Number referring to Note, e.g., N4
X=Constructed independent variable	Descriptive text, e.g., XENRLLMT
K=Constructed dependent variables	Descriptive text, e.g., KMILOP (Total number of outpatient visits to a military facility)

Cleaning and Editing Conventions

Data quality procedures are found in the Coding Scheme tables. The complete Coding Scheme appears in Appendix C. It contains detailed instructions for all editing procedures used to correct data inconsistencies and errors. Editing procedures check for appropriate response values and consistent responses throughout the questionnaire. The steps to insure data quality include the following:

- Initial Cleaning. Missing value flags were encoded when NRC created the SAS dataset:
 - Skipped items were encoded with SAS missing value code of '.'.
 - Incomplete grid responses were encoded as SAS missing value '.I' with two exceptions: 1) If there was a response in the right column(s) and none in the left column(s), the missing grids were zero-filled; 2) if there was a response in the left column(s) and none in the right column(s), the field was right-adjusted and then zero-filled.
- Data Cleaning and Recoding of Variables Implementation of the Coding Scheme. Skip patterns were checked for consistency, and questions that were skipped legitimately were recoded with the SAS missing value of ".N"; questions that were answered, but should have been skipped, were recoded with a SAS missing value of ".C". When possible, variables were backward coded or forward coded to make all responses consistent within a sequence. Numeric values were checked, and values that were out of range were flagged with the SAS missing value of ".O".
- Frequency Checks. Formatted and unformatted frequency tables for all variables in the 2006 Child HCSDB data file appear in Chapter 4 of this document. These frequency tables and other relevant cross tabulations were used to examine the range of values recorded for each data item to determine the type and magnitude of missing values. All value labels have been checked for accuracy.

Record Selection Criteria

Blank returns, nonrespondents, and any respondents found to be ineligible for MHS benefits were removed from the database. In addition, among eligible respondents with a non-blank questionnaire, a questionnaire must be "complete" to be included in the database.

To determine if a child questionnaire is "complete", 23 key questions were chosen. At least 50 percent of these key items (twelve or more) must be answered for a questionnaire. The key questions are: 3, 4, 5, 6, 14, 18, 23, 25, 27, 29, 30, 65, 67, 69, 71, 75, 104, 105, 107, 108, 109, and 111. These key questions were adapted from the complete questionnaire rule developed by AHRQ for CAHPS surveys.

We retained 8,954 eligible respondents.

Weighting Procedures

The analysis of survey data from complex sample designs, such as the 2006 Child HCSDB, requires weights to do the following:

- Compensate for variable probabilities of selection
- Adjust for differential response rates
- Improve the precision of the survey-based estimates through post-stratification [for details, see Brick and Kalton (1996) and references cited therein]

Sampling weights are equivalent to the reciprocal of the probability of each respondent's selection into the sample. Sampling weights are further adjusted for nonresponse within classes defined by sampling strata: a cross-classification of enrollment status, geographic area, and beneficiary group. These nonresponse-adjusted weights are then ratio-adjusted to population counts from the DEERS files to compensate for variations from the estimated population counts. To properly weigh the data, an analyst should use the final weight WRWT. Chapter 4 contains weighted and unweighted frequencies for each variable included in this data set.



PAGE IS INTENTIONALLY LEFT BLANK TO ALLOW FOR DOUBLE-SIDED COPYING



Programming Guide

This chapter is designed to help users create tables and variance estimates. Procedures for using SAS, SPSS, SUDAAN, and WesVarPC to create estimates are explained. Examples provided in the text are based on a preliminary version of the 2006 child data.

How To Make a Table Using SAS

The 2006 Child HCSDB dataset is provided in a Statistical Analysis System (SAS) format. SAS is a computer software system used for data management, summarization, and analysis. A format library for the child database is included along with the dataset. SAS can be run interactively or non-interactively (in batch mode), and the sample programs presented here can be run using either method. Special instructions are given later in the chapter for working interactively with the SAS Display Manager System in a Windows environment. All SAS programs generate a LOG and a LST file. The LOG file shows how SAS interprets your program and flags SAS syntax errors. The LST file shows the requested output.

File References, Libraries, and Options

SAS recognizes two types of datasets -- permanent and temporary. Permanent datasets, such as the HCSDB, are located through a LIBNAME that references the directory where the data is stored. For example, if the child dataset for 2006 is located on a CD-ROM in the subdirectory HCSDB06\FORMC, your LIBNAME statement must look like this:

LIBNAME INFORMC 'F:\HCSDB06\FORMC';

The Form C dataset can then be referred to as INFORMC.HCSDB06C, where INFORMC is the location of the file HCSDB06C.

A format library requires a LIBNAME LIBRARY statement that shows the location of the format library. For example, if the Form C format library is stored on your hard drive in a FMTLIB subdirectory, the LIBNAME statement should look like this:

LIBNAME LIBRARY 'C:\HCSDB06\FORMC\FMTLIB';

The OPTIONS statement controls page format and line length. A table with a "portrait" orientation might have this statement:

OPTIONS PS=79 LS=132;

A table with a "landscape" orientation that is left justified would have this OPTIONS statement:

OPTIONS PS=50 LS=175 NOCENTER;

10/12/06

DATA Step

The DATA step is used to create permanent or temporary datasets. It is also used to create new variables, modify existing variables, and limit the number of variables or observations. In a DATA step, you can do any or all of the following activities:

Construct new variables. For example, to construct a variable of family of active duty by sex:

```
/* Family of Active duty males */
IF SEXSMPL = 1 AND BGCSMPL = 2 THEN XSEX_AD = 1;

* Family of Active duty females;
ELSE IF SEXSMPL = 2 and BGCSMPL = 2 THEN XSEX_AD = 2;
ELSE XSEX_AD = .; /* missing value */
```

[Note: the two methods to insert comments: enclosed within /* */ or beginning with * and ending with a semicolon]

 Modify existing variables. For example, if the respondent is in TNEX Region 2, the respondent will be placed in the combined TNEX Region 2/3:

```
IF XTNEXREG = 2 THEN XTNEXREG = 3
```

Limit the number of variables. Use a KEEP statement:

```
KEEP XTNEXREG AGESMPL C06071 C06075;
```

Limit the number of observations. Use a subsetting IF:

```
/* Keep only TNEX Region 3 observations */
IF XTNEXREG = 3;
```

 Create a new temporary dataset. For example, CAC_1 is a temporary file of observations for only those respondents in age group 1:

```
LIBNAME INFORMC 'F:\HCSDB06\FORMC';

DATA CAC_1;

/* Input file is HCSDB06C */

SET INFORMC.HCSDB06C;

IF AGESMPL = 1;

RUN;
```

 Create a new permanent dataset. For example, OUT.CAC_2006 is a permanent dataset only of age group 2 respondents:

```
LIBNAME INFORMC 'F:\HCSDB06\FORMC';
LIBNAME OUT 'C:\HCSDB06\FORMC';
DATA OUT.CAC_2006;
SET INFORMC.HCSDB06C;
IF AGESMPL = 2;
RUN;
```

PROC TABULATE

PROC TABULATE produces summary statistics in a table layout. The table can have up to three dimensions: page, row, and column. Within any dimension, multiple variables can be reported one after another or hierarchically. Useful statistics that are available in PROC TABULATE include:

N number of observations with nonmissing valuesNMISS number of observations with missing values

MEAN the arithmetic mean

SUM the sum

PCTN percent that one frequency represents of another frequency

PCTSUM percent that one sum represents of another sum

The essential elements to execute PROC TABULATE are outlined below (items within < > are not required):

PROC TABULATE DATA=your dataset <option list>;

CLASS class variables:

VAR analysis variables;

TABLE << page expression, > row expression, > column expression ; WEIGHT WRWT;

RUN;

If the input file is to be limited to a specific population, a separate DATA step can precede the TABULATE, or a WHERE statement can be used within the TABULATE procedure. For example, to create a table from only respondents in age group 1, you would use the following statement after the PROC TABULATE statement:

WHERE AGESMPL = 1;

CLASS variables are any variables that are used for grouping; variables such as XTNEXREG, SEXSMPL, and AGESMPL are good examples of class variables. Class variables can be either character or numeric and typically have a discrete number of values. Unless MISSING is specified in the options list in the PROC TABULATE statement, any observations with a missing CLASS variable will be dropped from the table.

The VAR statement identifies all analysis variables for a table. Analysis variables must be numeric and can be either discrete or continuous. SAS excludes missing values when computing statistics such as means and percentages.

The WEIGHT statement identifies the numeric variable whose value is used for weighting each analysis variable. In the Child HCSDB for 2006, the weight variable is WRWT.

The TABLE statement defines the table features. Every variable listed in this statement **must** be classified as either a class variable or an analysis variable in the CLASS or VAR statements. A comma separates each table dimension (page, row, and column). If there are three dimensions, the first is the page, the second is the row, and the last is the column. If there are only two dimensions, the first is the row and the second is the column. Tables with only one dimension are in column form. Each dimension expression is composed of the same following elements:

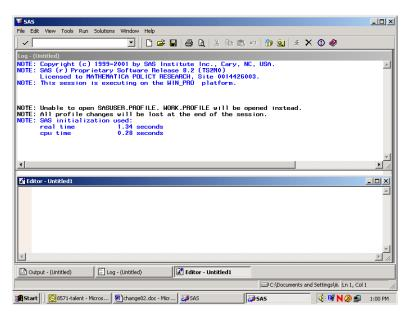
- Analysis variables
- Class variables
- The universal class variable ALL, which summarizes the class variables in the same group or dimension
- Keyword for the statistic to be performed, such as MEAN, SUM, or PCTSUM

- A format modifier, which defines how to format values in cells. For example, F=8.2 will present values with a maximum of 8 positions and 2 digits to the right of the decimal.
- Labels, which temporarily replace variable names and statistic keywords. These labels have the form ='label'; for example, AGESMPL='Age Group' or MEAN=' (to eliminate the word MEAN from the headings).
- Crossing operator * (asterisk). The asterisk is used to cross elements within the same dimension. For example, you would use XENRLLMT*SEXSMPL to cross enrollment status by sex. The asterisk is also used to connect the statistic (e.g., MEAN, SUM) to the appropriate dimension; for example, to calculate the mean of respondents' satisfaction with all their children's health care in the last 12 months, you would use C06050 *MEAN.
- Denominator definitions are enclosed by < > (brackets).
- Concatenation operator is a single space between elements in a dimension. For example, to concatenate satisfaction with all their children's health care in the last 12 months with satisfaction with their children's health plan, you would use C06050 C06071.
- Grouping is accomplished with parentheses. Below is an example of grouping, concatenation, and crossing within a single dimension:

(BGCSMPL ALL)*SEXSMPL

The SAS Display Manager System

The SAS Display Manager system provides an interactive tool for running SAS commands, like those given above, in the Windows environment. Double clicking the SAS icon on the desktop begins the SAS session. When you first enter the system, the following screen opens.

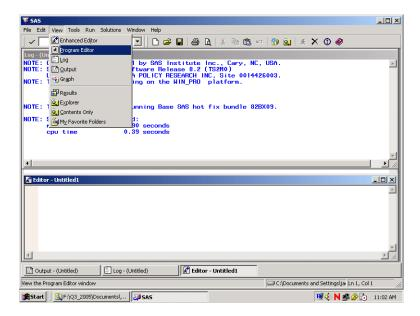


The screen is divided into two windows, a Log window above and an Editor window below.

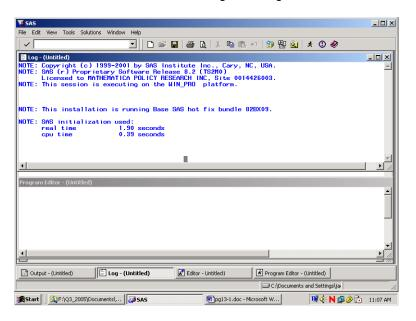
The Window Bar at the bottom of the screen includes tabs for the Log and Editor windows with an additional tab for the Output Window. Clicking on the Output tab will open the Output window. The instructions in this document will outline options for setting up the Editor and for displaying the windows themselves.

The default editor for version 8 is the SAS Enhanced Editor which is color coded to check SAS syntax. Another editing option is to use the Program Editor which includes line editing options. We will describe procedures for setting up the Program Editor.

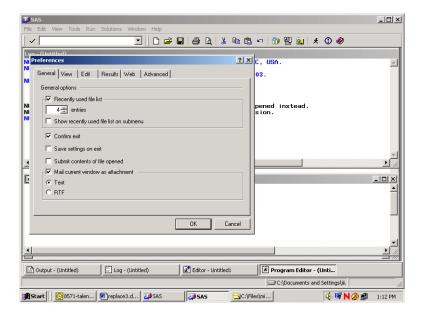
Click on view and select Program Editor as in the following:



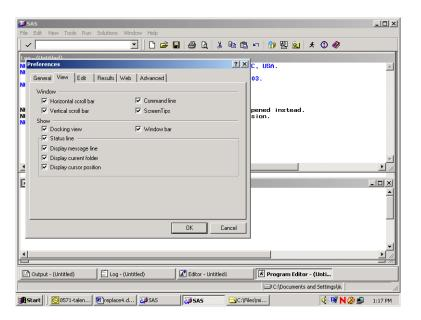
The lower Editor Window has now changed to Program Editor as in the following screen:



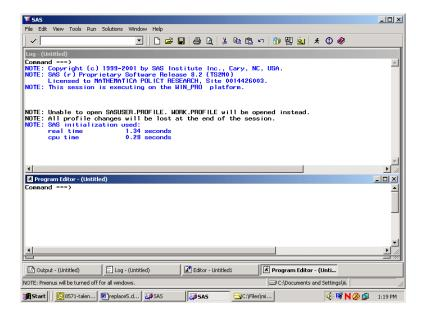
Open the Tools menu and choose Options and Preferences.



Many of these settings are system default options. To add a command line to the three windows. Do the following. Click on the view tab and click on the box opposite Command Line as follows:



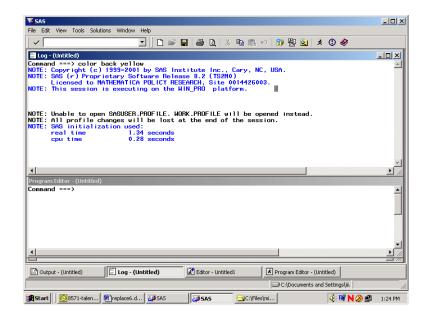
Click on OK and a command line will be added as in the screen below.



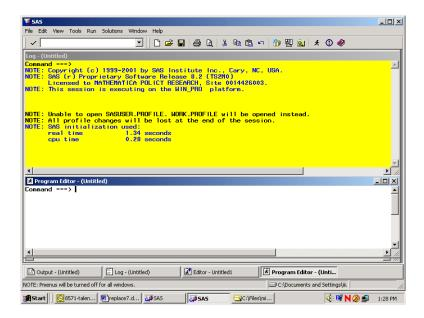
Each window shows the word **Command** followed by an arrow. Commands may be typed at this location. To arrive at the command line, depress the **Home** button on your keyboard. The cursor will appear opposite the arrow.

Toggling among the windows may be accomplished by typing the desired window name at the command line and pressing **Enter**. SAS recognizes **Pgm** as the abbreviated reference to the Program Editor and **Out** as a shortened name for the Output window. A few keystrokes allow you to navigate among the windows. For example, the command line lets you continue to customize our SAS session as follows.

In order to more easily distinguish between the SAS windows, it may be preferable to change the background color of selected windows. As an example, set the background color of the Log window to pink and the Output window to gray. Press the **Home** key to arrive at the command line. Type **Log** opposite the arrow to toggle to the Log window. Type the command, **color back yellow** (or some other color) on the command line. Your screen will resemble the following.

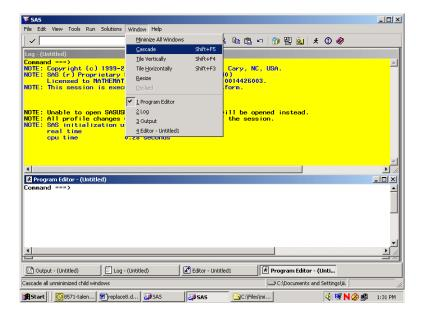


Press **Enter** to process the commands and the window will shade to yellow. Toggle to the Output window by typing **Out** and keying **Enter**. Type **color back gray** and key **Enter**. Return to the Program Editor and the screen will look like the following:

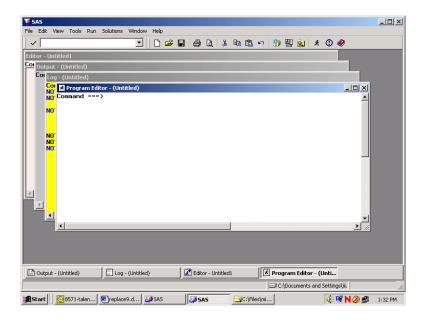


All SAS statements for building and processing SAS datasets are typed into the Program editor. A SAS session may involve typing statements like the ones above for library reference, computing new variables, data steps, etc. Entering a long series of statements in such a small space may be awkward, so another arrangement for the windows may be preferable.

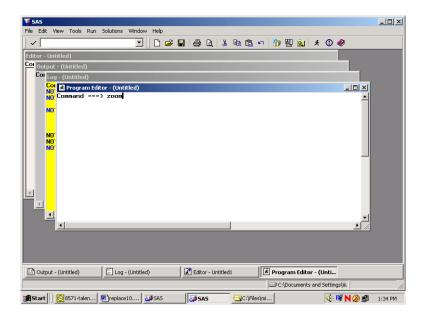
Cascading the windows is one option. To cascade the windows, open the **Window** menu, and choose **Cascade** as indicated in the following.



Clicking the option **Cascade** produces the following result.

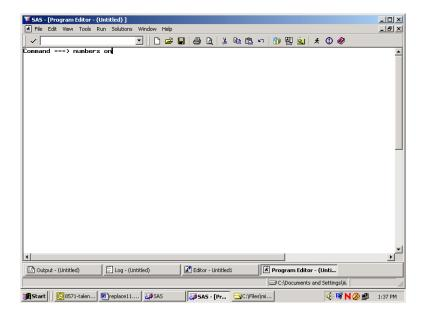


Each window is partly superimposed on the other. The colors distinguish between windows at a glance. With the Program Editor in front, SAS statements may be typed there with relative ease. As a final option, you can enlarge the Program Editor to fill the entire screen. At the command line, type **zoom** as in the following:

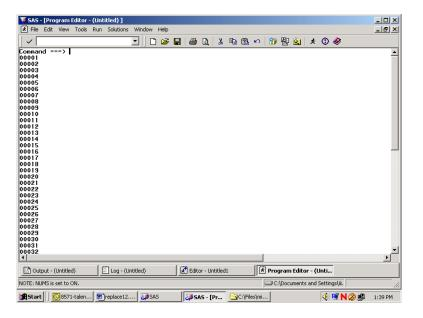


The window changes to fill the screen.

One more option for customizing screens is explained below. This involves adding line numbers to the editing environment in the Program Window. After adding the line numbers, many useful line-editing commands become available (see the SAS Manual). At the Command Line type "numbers on" as in the following screen.



The line numbers appear at the left of the full screen Program Editor as in the screen below, and the SAS statements can be typed into the screen and edited.

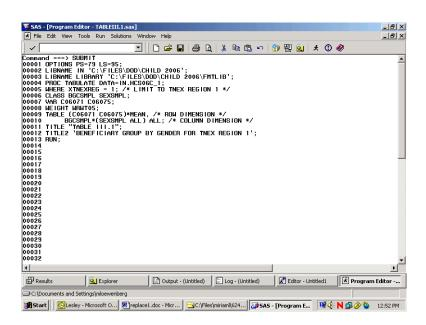


Below is an example of a PROC TABULATE to construct a table of health care variables by beneficiary group by gender for respondents in TNEX Region 1. Beneficiary group (BGCSMPL) and sex (SEXSMPL) are both class variables with a discrete number of values. The columns of the table are beneficiary group broken out by sex, a total for each beneficiary group, and a TNEX Region total. The questionnaire variables (C06071 and C06075) are the analysis variables appearing as the rows of the table. The statistic that we want to see is the weighted mean of these variables for each group in the table and for the entire TNEX Region as a whole.

Enter the following SAS statements into the **Program Editor**.

```
OPTIONS PS=79 LS=95;
LIBNAME IN 'C:\FILES\DOD\CHILD 2006';
LIBNAME LIBRARY 'C:\FILES\DOD\CHILD 2006\FMTLIB';
PROC TABULATE DATA=IN.HCS06C_1;
WHERE XTNEXREG = 1; /* LIMIT TO TNEX REGION 1 */
CLASS BGCSMPL SEXSMPL;
VAR C06071 C06075;
WEIGHT WRWT05;
TABLE (C06071 C06075)*MEAN= '', /* ROW DIMENSION */
BGCSMPL*(SEXSMPL ALL) ALL; /* COLUMN DIMENSION */
TITLE "Table III-1";
TITLE2' Beneficiary Group By Gender For TNEX Region 1';
Run;
```

Key **Home** and type the command **SUBMIT** on the Command Line. **Submit** instructs the SAS system to process the commands written in the Program Editor. Your screen should resemble the following.

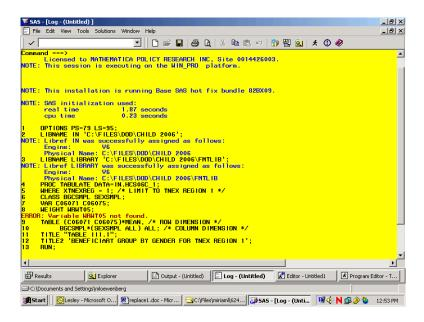


Enter the Submit command, and the SAS statements disappear from the Program Editor.

10/12/06

If a table is successfully produced, the Output window will open and the table will be displayed. If no output is produced, then SAS has encountered an error. SAS statements about the error can be seen and evaluated in the **Log** window. In *all* cases, the Log window should be carefully examined after SAS statements are processed. SAS may produce a table even if there are errors in the program, so the table may not be correct.

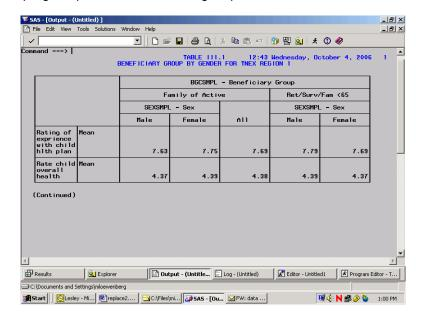
No table was produced for this run. The error is indicated in the Log Window as shown below.



The variable WRWT05 was not found in the dataset. Type **Pgm** on the Command line to return to the Program Editor. Type **Recall** on the Command line and the program statements will reappear in the window.

You can correct the error by entering the correct variable name, WRWT into the program and rerunning the procedure.

The corrected program produces the following output.



The result of this process is Table III.1.

Note that the TITLE statement defines the heading for each page. Titles of more than one line are entered as TITLE, TITLE2, etc.

	Group	 				
		 Fa	amily of Activ	Ret/Surv/Fam <65		
		SEXSMPI	Ĺ - Sex		SEXSMPL - Sex	
		Male	Female	All	Male	Female
Rating of exprience with child hlth plan		7.63	7.75	7.69	7.79	7.69
Rate child overall health	Mean	4.37	4.39	4.38	4.39	4.37

(Continued)

Table III.1
Beneficiary Group by Gender for TNEX Region 1

		BGCSMPL - Beneficiary Group Ret/Surv/Fam <65All	All
Rating of exprience with child hlth plan	Mean	7.75	7.71
Rate child overall health	Mean	4.38	4.38

Using Formats

The format library is the key to interpreting values of discrete variables. For example, in the program above, the format library found at C:\FILES\DOD\CHILD 2006\FMTLIB indicates that a Value of 1 for

SEXSMPL means male, and a value of 2 for SEXSMPL means female. Similarly, if BGCSMPL equals 2, the respondent is a family member of active duty personnel; if BGCSMPL equals 3, the respondent is an under-65 retiree or a survivor or one of their family members.

Since formats are associated with the variables in the HCSDB, formatting is automatic as long as SAS can locate the format library. Error messages will result if the LIBNAME LIBRARY statement is not present. If the format library is not available for some reason, use the statement

FORMAT_ALL_;

within the PROC TABULATE to prevent SAS from searching for the missing format library. The default formats in the format library were used to produce the table described in the previous section.

Table Appearance

Format modifiers and temporary labels improve the appearance of a table. In Table III.1, the values of the statistics are of the form x.xx. If each cell is defined to be six positions wide with two positions to the right of the decimal, there is adequate space plus some extra room to keep the table from looking crowded. This is done by crossing the statistic with the format modifier:

MEAN*F=6.2

Labels are attached to all variables in the Child HCSDB. You can use temporary labels to override the label within the SAS dataset. It is not always necessary to use both the variable label and the formatted values for each value of a class variable. In the previous example, the formatted values of BGCSMPL are active duty, family members of active duty, etc. which we know to be beneficiary groups; the title also tells you that these are beneficiary groups. The table can be made attractive by deleting the heading for BGCSMPL by including a blank for the temporary label:

BGCSMPL=' '

Similarly, because the statistic being reported here is a mean, you do not need MEAN on each row. You can add or eliminate a label and include a format modifier to the same variable:

```
MEAN=' "F=6.2
```

The headings for SEX and ALL can be improved:

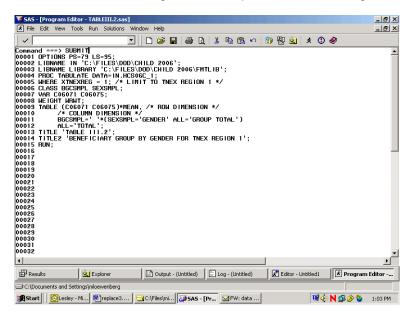
```
SEXSMPL='Gender'
ALL='Group Total' for the ALL that is crossed with BGCSMPL
ALL='Total' for the TNEX Region 1 total
```

The new program looks like this:

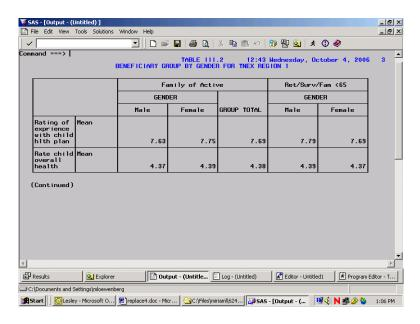
TITLE "Table III.2";

TITLE2 'Beneficiary Group By Gender For TNEX Region 1'; RUN:

Typing these statements into the Program Window produces the following screen.



After the Submit command is entered, the following table is displayed in the Output window.



The resulting output is in Table III.2.

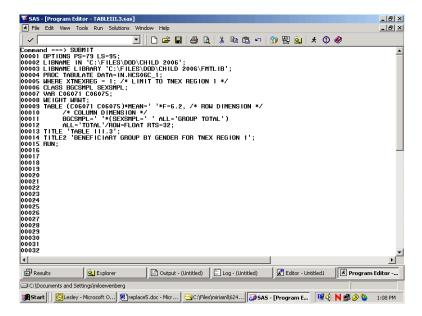
Table III.2
Beneficiary Group by Gender for TNEX Region 1

	Famil	ly of Ad	ctive	Ret/S			
	Gend	der	Group	Gender		Group	
	Male	Female		Male	Female		Total
Rating of exprience with child hlth plan	7.63	7.75	7.69	7.79	7.69	7.75	7.71
Rate child overall health	4.37	4.39	4.38	4.39	4.37	4.38	4.38

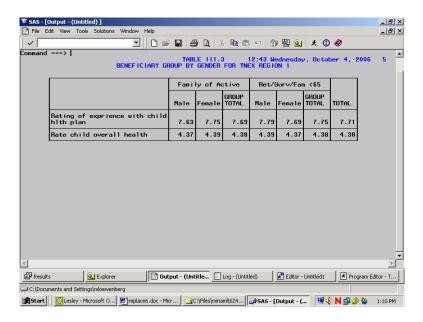
Although the label for MEAN is deleted, there is still a space in the table for this label. You can eliminate this blank space by using the TABLE option of ROW=FLOAT. SAS row headings are automatically allocated; you can override this by using the TABLE option of RTS=n where n is an integer value specifying the number of print positions to be used for row headings. If you decide that we don't need the label 'Gender' for SEXSMPL because 'male' and 'female' are self-explanatory, the revised program is as follows:

```
OPTIONS PS=79 LS=95;
LIBNAME IN 'C:\FILES\DOD\CHILD 2006';
LIBNAME LIBRARY 'C:\FILES\DOD\CHILD 2006\FMTLIB';
PROC TABULATE DATA=IN.HCS06C_1;
WHERE XTNEXREG = 1; /* LIMIT TO TNEX REGION 1 */
CLASS BGCSMPL SEXSMPL;
VAR C06071 C06075;
WEIGHT WRWT;
TABLE (C06071 C06075)*MEAN=' "*F=6.2, /* ROW DIMENSION */
/* COLUMN DIMENSION */
BGCSMPL=' "*(SEXSMPL=' "ALL="GROUP TOTAL")
ALL="TOTAL" / ROW=FLOAT RTS=32;
TITLE "Table III.3";
TITLE2' Beneficiary Group By Gender For TNEX Region 1';
RUN;
```

Typed into the Program Window, the revised program appears as follows.



The output table is displayed in the Output Window as follows.



The result is Table III.3.

Table III.3 Beneficiary Group by Gender for TNEX Region 1

	Family of Active			Ret/Surv/Fam <65			
			Group Total				i
Rating of exprience with child hlth plan							
Rate child overall health	4.37	4.39	4.38	4.39	4.37	4.38	4.38

Calculating Percents

When calculating percentages, it is necessary to appropriately define the denominator. To calculate a column percentage, the denominator definition must include all class variables that define the row. For example, if you want to look at the percentage of people in your TNEX Region and each of the catchment areas who answered yes (or no) to question 20, 'In the last 12 months, did your child see a specialist?', your TABLE statement in the TABULATE procedure would look like this:

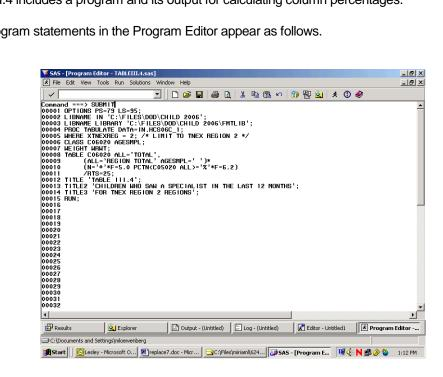
WHERE XTNEXREG = 2;

TABLE C06020 ALL='Total',

(All='Age Group Total' AGESMPL)*PCTN<C06020 ALL>='Percent';

Table III.4 includes a program and its output for calculating column percentages.

The program statements in the Program Editor appear as follows.



The submitted statements produce the following output.

10/12/06 26

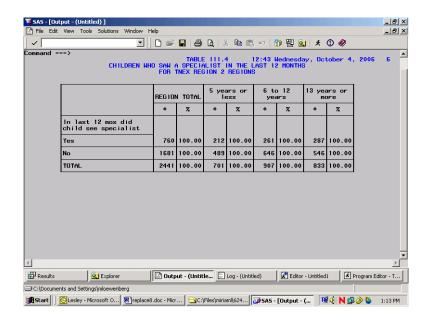


Table III.4
Children Who Saw a Specialist in the Last 12 Months for TNEX Region 2 Regions

	 Total		5 years or less				13 years or more	
		%	#	%	+ #	%	 #	%
In last 12 mos did child see specialist		+ 						
Yes	760	31.13	212	30.24	261	28.78	287	34.45
No		68.87		69.76		71.22		65.55
Total		100.00						

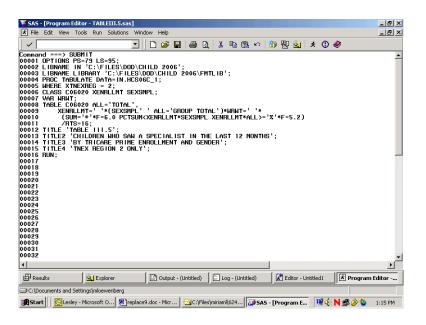
The statistic N is included with PCTN to make it easier to verify that the denominator definitions have been set up properly. After you check to see that the percentages are accurate, the N statistic can be removed. Note that the output for Table III.4 is unweighted. The N statistic (and PCTN statistic) is always unweighted even if a WEIGHT statement is included.

Similarly, if you want to look at the percentage of TRICARE enrollees (and non-enrollees) by gender who answered yes to question 20, this would be a row percentage. To calculate a row percentage, the denominator definition must include all *class* variables that define the column. Your TABLE statement would look like this:

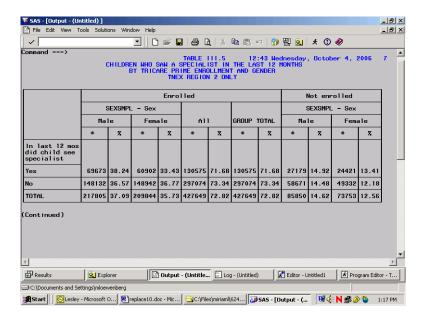
TABLE C06020 ALL='Total',
XENRLLMT *(SEXSMPL=' 'All='Group Total')*
PCTN<XENRLLMT*SEXSMPL XENRLLMT*ALL>='Percent';

Notice that there are no parentheses used in the denominator definition. Because parenthetical groupings are not allowed in the denominator definition, all crossings and concatenations must be included. As noted above, the N and PCTN statistic are unweighted counts of CLASS variables. If you want to produce a weighted count and percentage for this table, you would include WRWT (the 2006 weight variable) as an analysis variable in the VAR statement and in the column crossing of the TABLE statement; the statistics to be generated should be specified as SUM and PCTSUM. A program and output to demonstrate weighted row percentages appears in Table III.5.

The following screen shows the new program typed into the Program Editor.



These commands produce the following output.



Here, as above, the SUM statistic is included to help determine the accuracy of the denominator definition.

Additional information about running SAS is available from the SAS Institute. Please consult the appropriate manuals for more detailed information.

See Table III.5 to view the entire table.

Table III.5
Children Who Saw a Specialist in the Last 12 Months
by TRICARE Prime Enrollment and Gender
TNEX Region 2 Only

			Enrol	led	Not enrolled					
	Male		Female		Group Total		Male		Female	
	#	%	# #	%	#	8	#	% 	#	%
In last 12 mos did child see specialist										
Yes	69673	38.24	60902	33.43	130575	71.68	27179	14.92	24421	13.41
No	148132	36.57	148942	36.77	297074	73.34	58671	14.48	49332	12.18
Total	217805	37.09	209844	35.73	427649	72.82	85850	14.62	73753	12.56

(Continued)

Table III.5
Children Who Saw a Specialist in the Last 12 Months
by TRICARE Prime Enrollment and Gender
TNEX Region 2 Only

	Not en	colled
	Group	Total
	#	%
In last 12 mos did child see specialist	+ 	
Yes	51600	28.32
No	108003	26.66
Total	159603	27.18

How to Make a Table Using SPSS

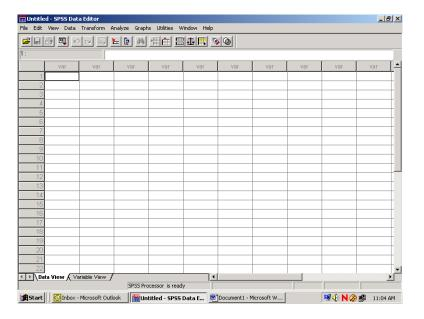
The 2006 Child HCSDB dataset is in an SPSS format. SPSS is a computer software system used for data management, summarization, and analysis. SPSS can be run interactively, using menus, or in batch mode, using syntax commands. This guide instructs users on how to use SPSS dialog boxes to:

- Construct new variables
- Recode existing variables
- Select cases for analysis
- Weight cases for analysis
- Create customized tables

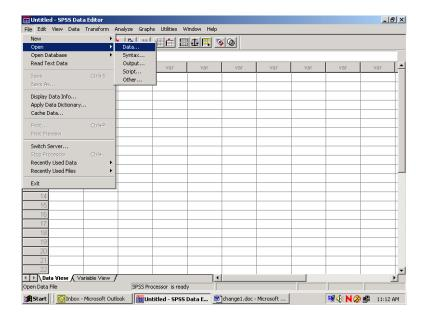
As you use the dialog boxes, you generate syntax automatically. This syntax may be pasted into a syntax file for future use or for modification.

Locating and opening the data file

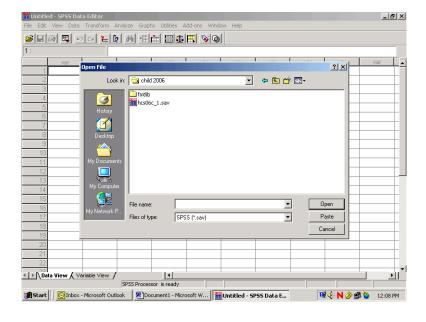
To begin an SPSS session, double click on the SPSS icon on your desktop. The Data Editor window will open and present a blank spreadsheet like the following screen:



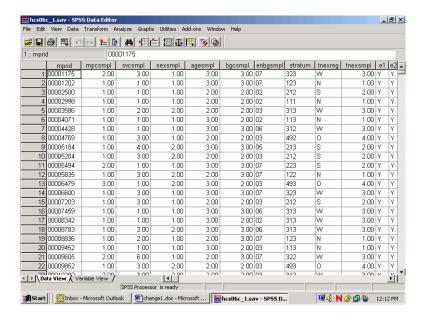
Click on **File** in the upper left corner to open the following menu:



Select the **Open** option or choose a file from the list displayed. **Open** and **data** produces the following screen:



If the file is not in this directory, navigate through your folders until you locate it. Mark the file and click **Open**. You will be returned to the spreadsheet Data Editor with the file on view. The 2006 Child HCSDB dataset has been opened and is displayed below.



Constructing new variables

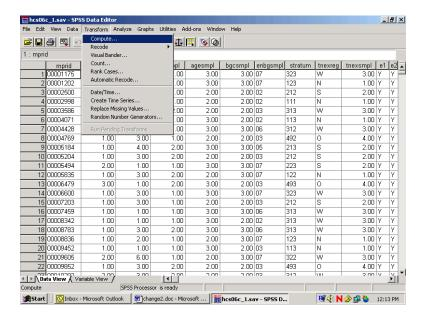
Data can be evaluated from many different aspects. It is sometimes useful to build new variables from combinations of the existing ones and to examine their distributions.

For example, the variable in the file for beneficiary group at the time of sampling is called **BGCSMPL**, and the variable for sex is **SEXSMPL**. The value **1** for **BGCSMPL** indicates that the sponsor is on active duty. The relationships for constructing a new variable for family of active duty by sex are:

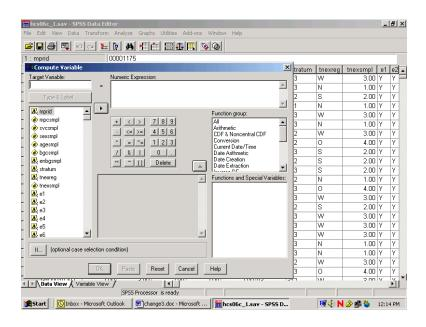
Family of active-duty-males: SEXSMPL=1 and BGCSMPL=1

Family of active-duty-females: SEXSMPL=2 and BGCSMPL=1

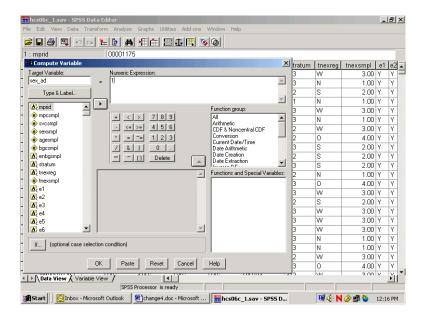
Open the **Transform** menu and select **Compute** as in the following:



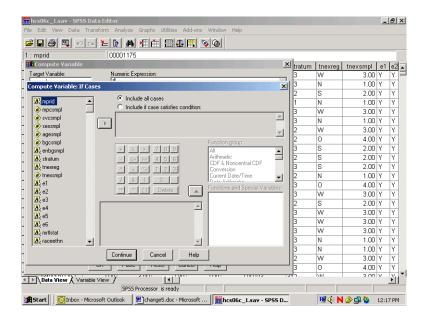
The following dialog box will open:



You can build the new variable in two steps to express the two conditions. The first task is to give the new variable a name and its first value. Enter the **Target Variable** slot and name the new variable **sex_ad**. Next, assign the value **1** to **sex_ad** by entering it into the slot for **Numeric Expression**. Your screen should look like the following:

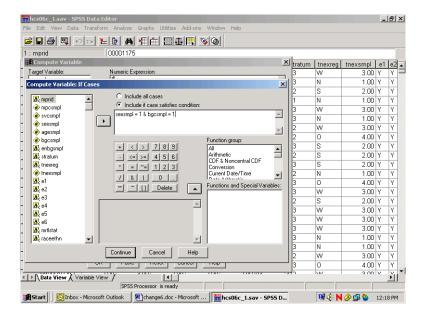


Once you we have assigned the value 1 to **sex_ad**, you can build the condition that qualifies the assignment. Click on **If.** and open the following dialog box:

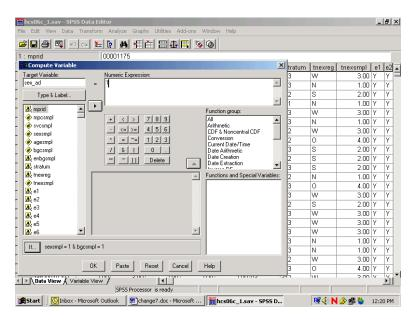


Click on the circle indicating **Include if case satisfies condition**, and the black dot will move to that circle. The slot underneath will open, ready for your input. Build the "if" condition. Write it directly into the slot or move the elements into the slot from the given options. Add the elements **SEXSMPL=1 & BGCSMPL = 1**.

The screen should resemble the following:



Click on **Continue** and return to the previous screen, which will now look like this:



Your condition will be written next to the **If** button. Click on **OK** to exit the dialog box, and the variable **sex ad** will be created with its value set to **1**.

The next step is to build the second condition for the new variable, which will set it to the value 2. Reopen the **Compute** dialog box. The commands you just gave still appear in the dialog box. Simply assign the value 2 to **sex_ad**, press **If**, and enter '2' for the value of **sexsmpl**. Click **Continue**, and finish with **OK**. The condition, **sexsmpl = 2 and bgcsmpl = 1**, will be added to the new variable **sex_ad**.

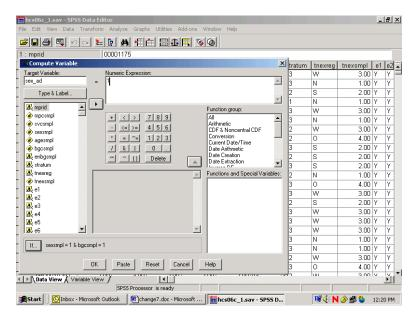
Once you have created a new variable, you may want to add it permanently to the dataset. The new variable is computed for each case in the file and added to the view in the Data Window after the last variable in the dataset. The variable name is the column heading.

Since the HCSDB data set carries Read-Only status to protect it from corruption, changes to it cannot be saved. At the end of the day, when the work session ends and you exit SPSS, the file will revert to its former status and the new variables will be lost. The solution is to save the dataset under a new name when you exit. Choose the **Save As** option on the **File** menu, and you will be prompted to name the file and to save it in a folder of your choosing. Give the file a new name and save it. Open the new expanded file anytime for processing.

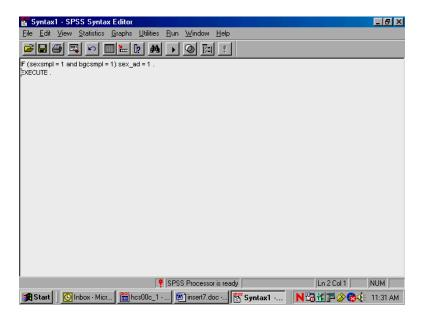
Suppose you do not want to use up your disk space for expanded copies of the dataset. Another option is to save the **syntax** you have generated in a file that can be run as it is needed. Syntax is a written instruction generated by the commands you give in a dialog box. These "sentences" can be saved in a file and executed when needed. This is the **batch mode** of processing syntax commands. Syntax files take up very little space.

Experienced SPSS programmers, who have mastered SPSS syntax, often prefer to work only in batch mode. This option is available to users who have not mastered the syntax language. You can *paste* the commands, generated interactively in the dialog box, onto a syntax file.

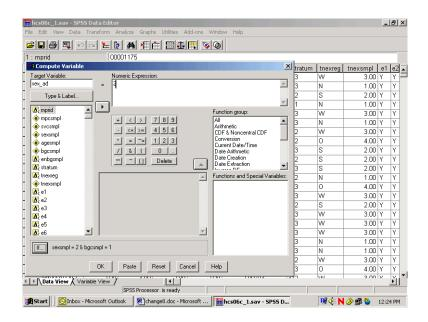
Recall the compute example for the new variable **sex_ad**. The screen below is the result of assigning **1** to **sex_ad** according to an **If** condition. You clicked on **OK** to set the value. Returning to the screen and clicking on **Paste** writes the command to a syntax file.



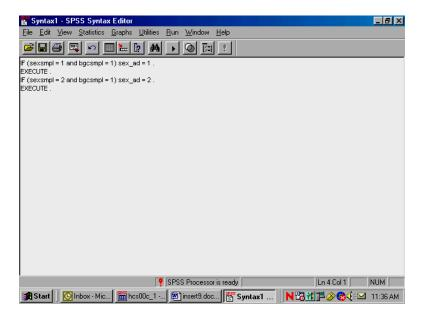
Click on the **Paste** button, and the syntax window below will open with the syntax written in it.



Now return to the compute dialog box.



Assign the value **2** to **sex_ad** as in the diagram above. Select **Paste**, and these commands will be appended to the syntax file.



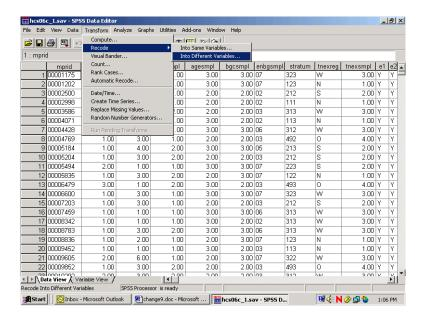
The results appear in the screen above. SPSS gives default names to syntax files, such as Syntax1, Syntax2, etc., as they are created. It is a good idea to save the syntax, re-naming the file using the **Save As** option on the **File** menu. Use a name that has some meaning to you, e.g., **New_computes**. The file will automatically receive the suffix .**sps**.

Another option for adding new variables to the dataset is to **Recode** existing variables **into** new variables. A common example involves **grouping** an age variable into age categories as shown below, using the variable **DAGEQY**, which exists on our dataset. **DAGEQY** is coded in years from 0 to 17, which can be grouped into three age categories:

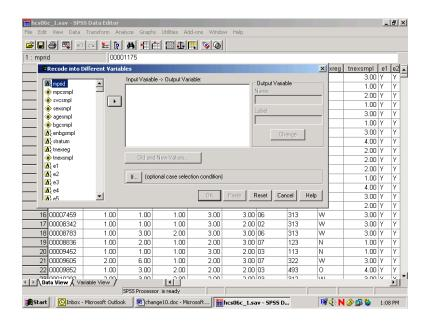
- 0 to 5 = 1 label: "5 years or less"
- 6 to 12 = 2 label: "6 to 12 years"
- 13 to 17 = 3 label: "13 + years"

The new variable is called age_grp.

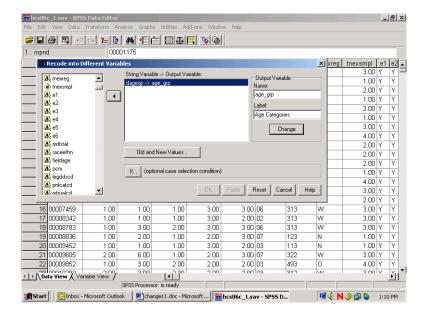
From the Transform menu, choose Recode and Into Different Variables as pictured below:



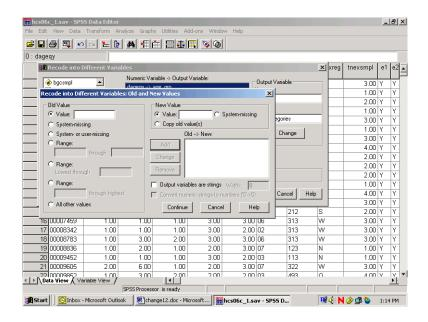
The following dialog box will open:



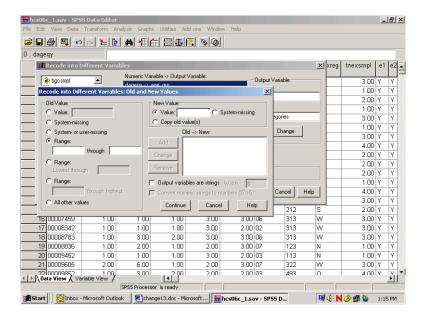
Move **DAGEQY** from the variable list on the left to the box labeled **Input Variable -> Output Variable**. In the **Name** slot, enter the new variable name **age_grp**. Enter **Age Categories**, the variable label, in the **Label** slot. Click on **Change**. The dialog box should look like the one below.



Click on **Old and New Values**, and the following dialog box will open:

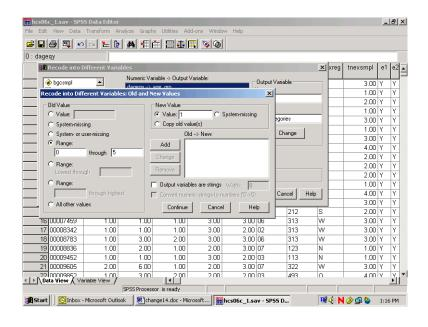


The next step in grouping the age variable is to specify the existing values of **DAGEQY** to be recoded. To do this, click on the **Range** circle under **Old Value**.

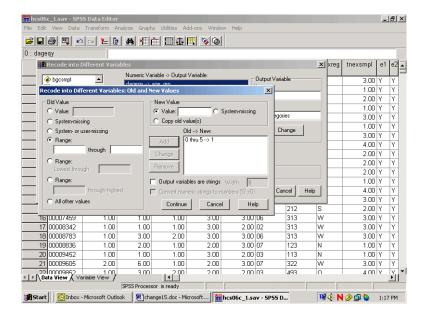


Once the appropriate slots are open, you have four ranges to enter.

First, enter 0 **through** 5 in the slots provided under **Range**. Next, enter the value 1 in the **Value** slot under **New Value**. Add is now illuminated.

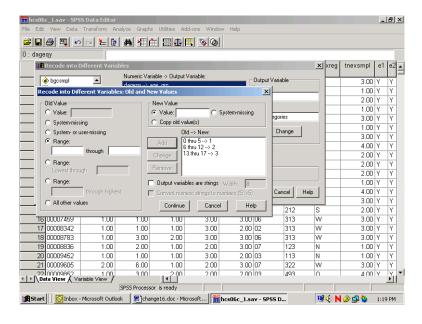


Clicking on **Add** produces the following result:

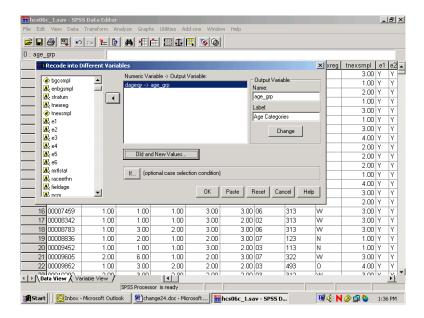


The specified range appears in the box labeled **Old → New**, and the **Range** and **Value** slots have been cleared to permit additional entries.

The three remaining ranges are built in the same manner, adding each specification, until the dialog box looks like the one below.



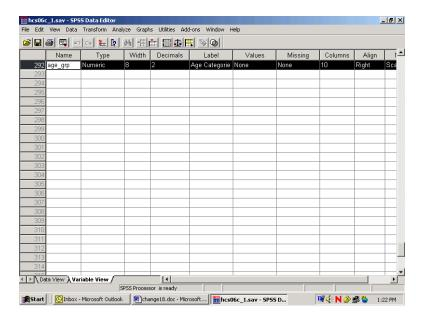
Click on **Continue** and return to the previous screen.



Click on **OK** to exit the screen. The new variable **age_grp** has been created. The **Recode** syntax can be pasted to a syntax file.

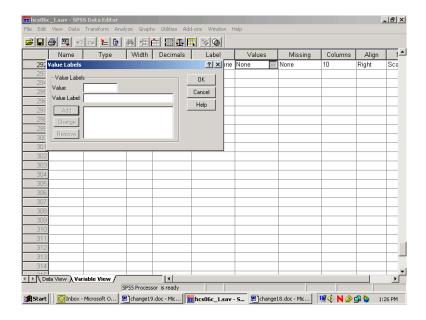
The final task is to create the value labels for the new variable **age_grp**. Labeling variables makes output from statistical reporting procedures much clearer and more elegant.

In the **Data Window**, go to the column for the new variable **age_grp** and double click in the gray area containing the variable name. The screen will change to variable view:

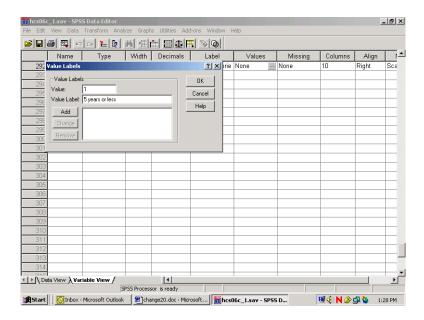


The variable age_grp is shown with its attributes.

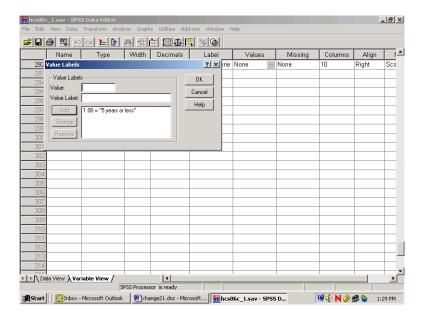
Click on the cell under values and the following dialog box with open:



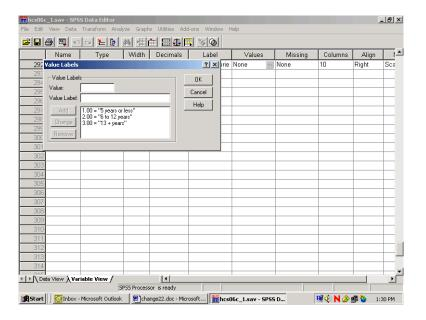
You can begin to label the values of age_grp. Enter 1 in the slot marked Value, and enter the label 5 years or less in the slot marked Value Label. The screen will look like the following:



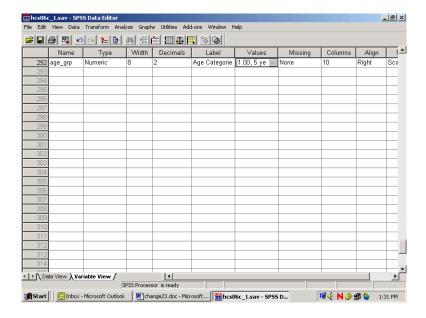
Add is now illuminated. Click on **Add** and the text of your command will appear in the central box, clearing the slots for further entries, as in the next screen.



Build the other two labels until the screen looks like the following:



Click on OK and the screen will appear as follows:



Click on the Data View tab to return to the data screen.

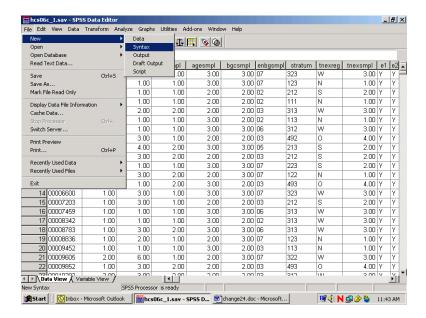
Limiting the Number of Variables

The HCSDB dataset contains many variables. To speed up software performance time, it may be desirable to limit the number of variables for analysis. There are ways to do this.

The first is to **Save** a subset of variables in a new file with a new name. This option is available only through syntax. The **Keep** or **Drop** command lets you save a subset of variables. The choice of **Keep** or **Drop** is dependent on which list is shorter to write.

For example, suppose you want to run some procedures to evaluate the rating of health care as it relates to the beneficiaries' state of health. You are also interested in the differences between TNEX regions, and in differences within these groupings by gender. Also you may be interested in differences within different beneficiary groups; enrolled or not enrolled in TRICARE prime. Moreover, you want to look at age group differences. You can do all the work on a subset of only nine variables, saving them in a separate file.

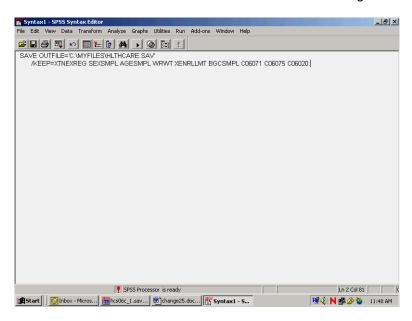
To write the syntax, open a syntax window. If you want to create a new syntax file, choose **New**, **Syntax** on the **File** menu as in the following:



A blank syntax window will open.

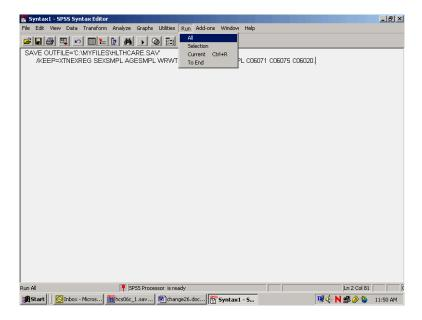
Write the following command, substituting the file name and directory specification:

SAVE OUTFILE='C:\MYFILES\HLTHCARE.SAV'/KEEP=XTNEXREG SEXSMPL AGESMPL WRWT XENRLLMT BGCSMPL C06071 C06075 C06020. as in the following:



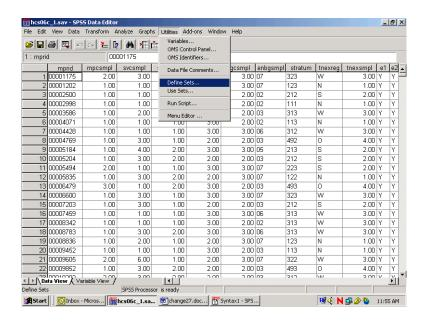
Upper case is optional. Be sure to enclose the entire file name in single quotes and to type a period at the end of the command.

Run the command by choosing the **Run** menu and selecting **All** from the choices.

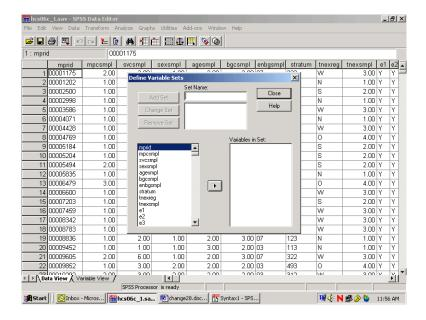


Open the new file according to the specifications at the beginning of this chapter.

The second way to limit the number of variables for analysis is to define a subset of *variables* that will appear in the dialog boxes for procedures. Using the **Utility** menu, define a subset of variables as in the following:

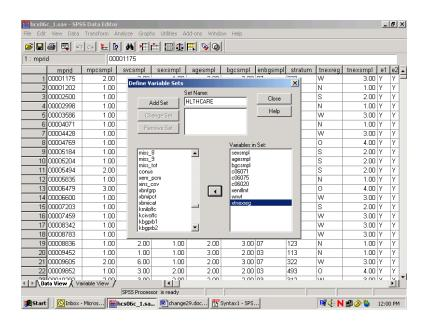


Select Define Sets.

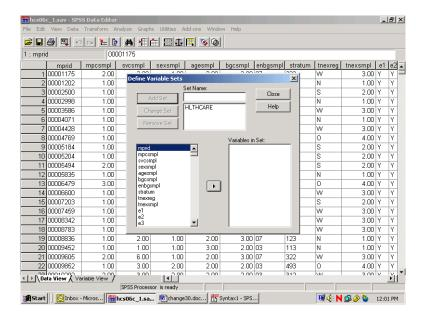


Insert a name for the subset of variables in the slot labeled **Set Name**. Move the variables you want to subset from the list on the left to the slot marked **Variables in Set**. By way of illustration, we will move the nine variables selected for the day's processing.

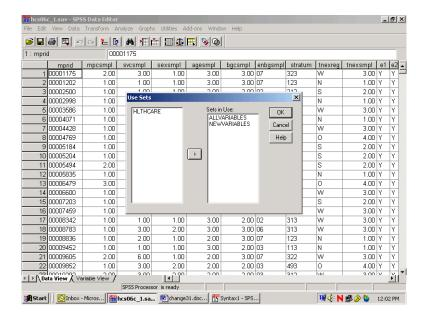
The screen should look like the following:



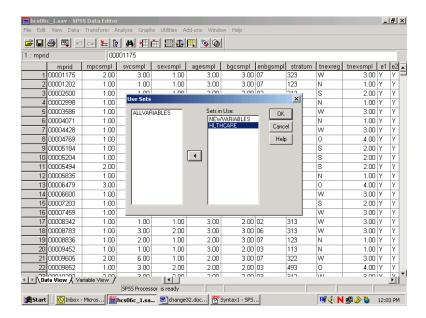
Click on **Add Set** to save the set specifications. The screen will change to the following:



The set is now available for use. To use the set, **Close** the dialog box, reopen the **Utilities** menu, choose **Use Sets...**, and receive this screen:



Move HLTHCARE from the left slot to the right slot, which is labeled **Sets in Use**. Transfer ALLVARIABLES from the right to the left slot. Leave NEWVARIABLES where it is. **OK** saves this change.



Until you change this specification, only nine original variables and any new variables will appear in the dialog boxes associated with procedures.

Limiting the Number of Observations

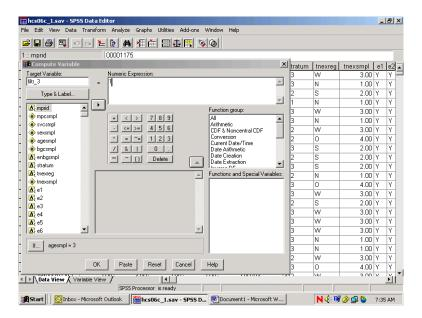
There are many ways to limit the number of observations available to statistical reporting procedures. The method illustrated here involves using **filter variables** with a menu-driven **Filter By** option. Using filters *deactivates* but does not *delete* cases from the file. A diagonal line appears next to the filtered cases in the **Data Window**.

The first task is to **compute** a filter variable for all the cases in the file.

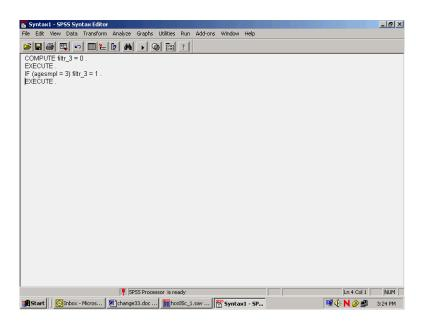
A filter variable has two values: **0** and **1**. The **1** indicates that the case will be included for procedures. The **0** flags the case for removal.

For example, suppose you want to produce a table for children 13 years or more, i.e., cases for which the variable **AGESMPL = 3**. You would build a filter variable named **filtr_3**, which has the value **1** associated with the cases of children 13 years or more and **0** for all the other cases in the file. The logic is: if **AGESMPL = 3**, then **filtr_3 = 1**, else **filtr_3 = 0**.

The screen below shows the final step in computing the filter variable. The variable was first initialized to **0** in the same way as **0** was assigned to the new variable, sex_ad. Then, the "If" condition was built for setting the filter variable to **1**.

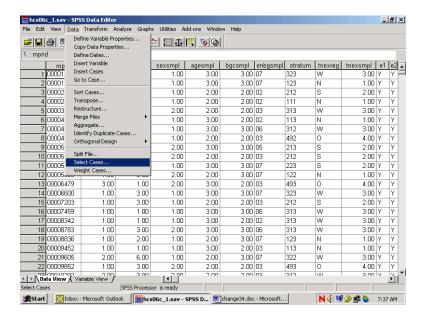


The screen that follows shows the syntax that was generated as you built the variable filtr_3.



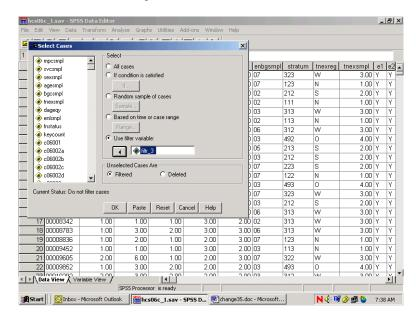
Once you build the filter variable, you can apply it for analyzing only children 13 years or more.

Using the Data menu, choose Select Cases.

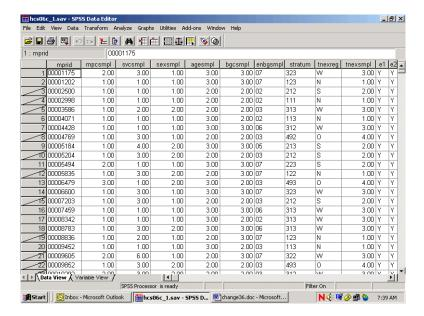


In the dialog box, check **Use filter variable**. Move the variable **filtr_3** from the variable list on the left side of the dialog box into the slot provided, as indicated below. Check that the option **Filtered** is checked under **Unselected Cases Are**. This is the default option.





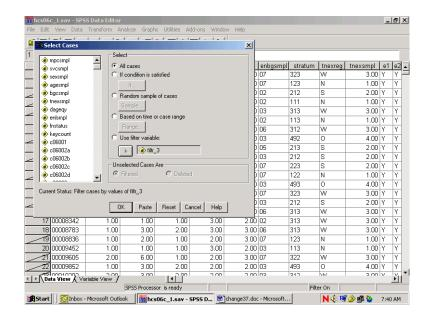
When you return to the **Data Window**, notice the slanting line next to some of the cases in the file. Those cases have been filtered out.



You can now produce tables for the subset of cases.

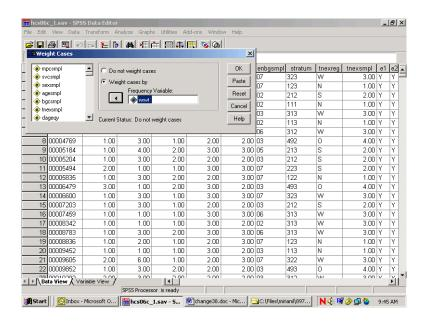
When using filter variables, it is important to check the filter status and to adjust it to fit the present need. Filtered cases are not available for procedures. Moreover, a filter is in effect until it is turned off or until another filter is activated. Check the status line at the bottom of the **Data Editor** window to see if a filter is activated. In the example above, **Filter On** is indicated on the status line. To see *which* filter is active, you must re-enter the **Select Cases** dialog box. There you can deactivate the filter or activate a new one.

To deactivate a filter, choose **All cases** and **OK** as in the screen below.

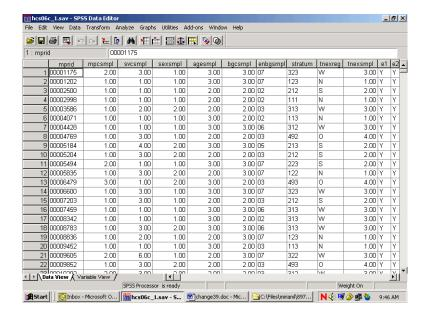


Weighting Data

The data file includes a weighting variable, **WRWT**, which should be applied to all procedure runs. Again, using the **Data** menu, choose **Weight Cases**. In the dialog box, choose **Weight cases by**. Move the weight variable from the list on the left into the slot labeled **Frequency Variable** on the right as shown below:



Click on **OK** and exit the dialog box. The indication that the data is weighted appears on the status line near the bottom of the screen. As in the following screen, **Weight On** is specified there.



The status line indicates *if* the data is weighted. *Which* weight variable is in effect can only be checked by re-entering the **Weight Cases** dialog box. Weighting stays in effect until it is canceled or until another weight variable is activated.

BUILDING TABLES

Building tables starts with creating a new subset of variables that includes C06071, C06075, C06020, AGESMPL, BGCSMPL, SEXSMPL, XENRLLMT, WRWT, and XTNEXREG. The procedures *Means* and *Crosstabs* will probably meet most of your statistical reporting needs. SPSS also offers many options for editing the output tables themselves. Some of these options are explained here.

Calculating Means

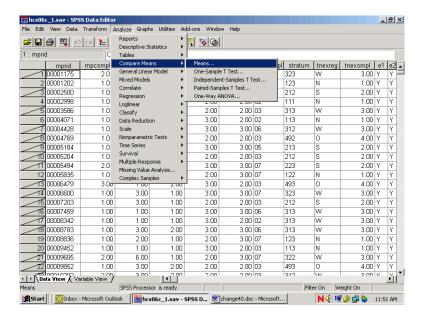
As an example, suppose you want to analyze the health care variables and you want to focus on the North TNEX Regions (XTNEXREG = 1). Suppose you are also interested in overall differences in the mean rating of the child's overall health as opposed to the mean rating of experience with the health plan. Within this grouping, you want to examine the effects of the beneficiary group, BGCSMPL, and sex, SEXSMPL.

The questionnaire variables are **C06071** – rating of the health plan, and **C06075** – rating of the child's overall health. The statistic you want to see is the mean of the health care variables for each group in our breakdown.

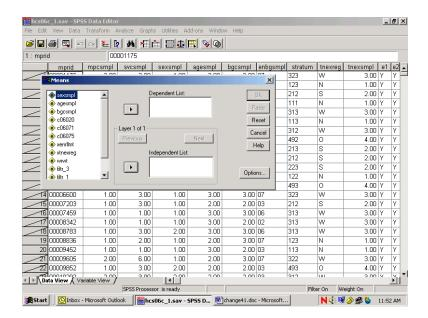
For this analysis, you can use the subset of variables defined above. The subset includes the weight variable, **WRWT**, which you would activate for procedure runs. The subset also includes new variable, **filtr_1**, which allows us to select only those cases in the North TNEX Regions (XTNEXREG=1).

Open the **Data** menu in the **Data Window**. In the **Weight Cases** dialog box, activate the weight variable **WRWT**. Reopen the **Data** menu and, in the **Select Cases** dialog box, activate the filter variable, **filtr_1**. On the status line, **Filter On** and **Weight On** should appear.

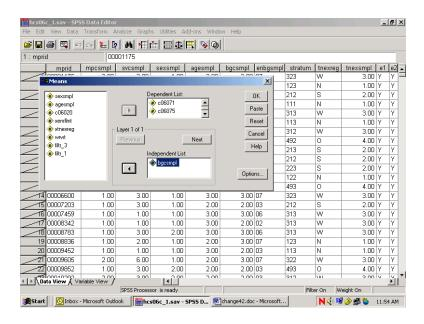
Open the **Analyze** menu in the **Data Window**. Choose **Compare Means** and **Means** from the options as illustrated below.



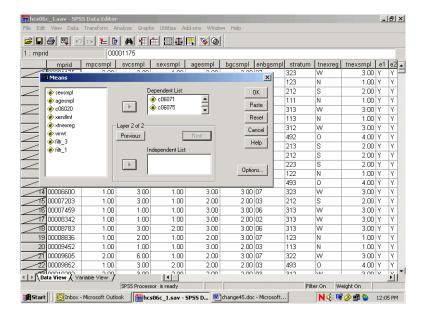
The dialog box for the Means procedure will open as in the following screen:



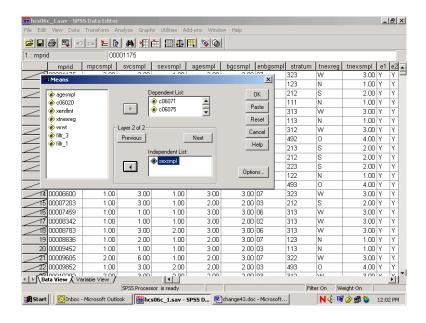
Move the questionnaire variables, **C06071** and **C06075**, from the variable list on the left to the box underneath **Dependent List**. These are the two analysis variables. Notice that **Layer 1 of 1** is specified in the middle of the dialog box. Move **BGCSMPL** from the variable list on the left into the box under **Independent List**. **BGCSMPL** is the first grouping variable. The screen should look like the following:



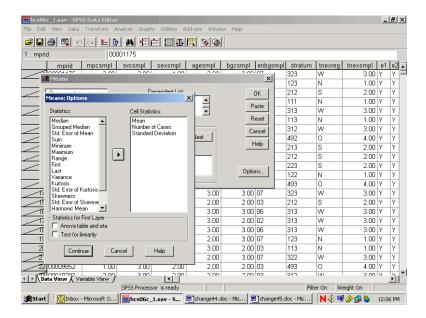
Click on **Nex**t in the center of the box to create a second layer. The following screen will open:



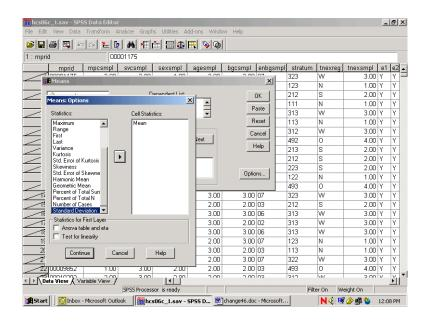
Notice that **Layer 2 of 2** is specified in the middle of the dialog box. Move **SEXSMPL** from the variable list on the left into the box under **Independent List**. **SEXSMPL** is the second grouping variable. The screen should look like the following:



To set some options, click on **Options** and the following dialog box will open:

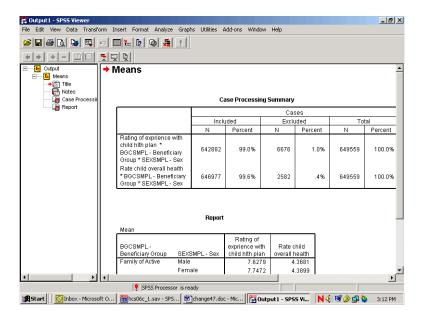


On the left of the box is a list of statistics, under **Statistics**. These are all the possible options for statistical output. In the box under **Cell Statistics** are the default output statistics for the analysis. In this case, **Mean** is the statistic of interest. Highlight **Number of Cases** and **Standard Deviation** and move them to the box at the left, removing them from the analysis, as follows:



Click on **Continue** and return to the previous screen. Click **OK**. The **Means** procedure will run. On the status line, **Running Means** will appear, and a counter for the number of cases processed will be activated.

When **Means** has finished processing, the **Output Navigator** window will open automatically. As the name suggests, the output window is not just for looking at output. A number of options are available for *navigating* through output, moving tables, and even editing the tables themselves.



The output is organized into two sections. On the left side is a navigating tool, which lists the components of the right side, the actual output. In the left pane, **Means** is indicated, and indented under it appear **Title**, **Notes**, **Case Processing Summary**, and **Report**. Clicking on **Means** highlights *and selects* all the elements. Lines appear around these elements in the right pane. The indenting indicates that the elements are hierarchically organized, with **Means** at the top. Clicking on any of the sub-elements selects just that element.

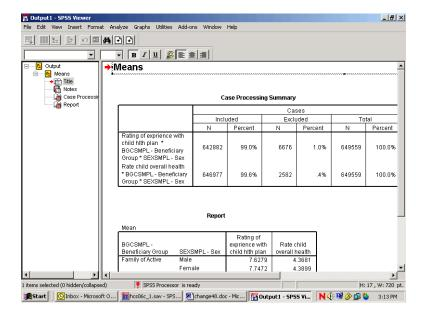
A closer look at the left pane reveals another feature. Hiding underneath the element icons are book icons. The books are either open or closed. If a book is closed, the element is *hidden*. Notice that the book under the **Notes** icon is closed. This is a default SPSS option. Double-clicking the icon will open the book, and the Notes will appear in the output. Double-clicking an **open** book will close it, and the physical element will *disappear* from the output. Closing a book and hiding the element does *not delete* the element.

It is possible to select elements in the right pane of the output. Simply click anywhere inside of the actual output element, and that element will be selected.

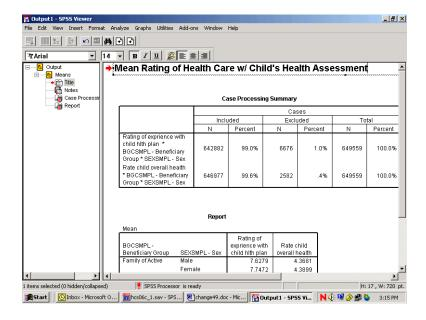
The output may contain many different procedures. The procedure name will be at the top of the list for each section in the left pane. The procedure name does not actually parallel physical output but indicates the category of the output elements.

As you click on each element in the left pane, you will notice that the screen jumps to the actual output of the element, in the right pane. When you click on the procedure name, you jump to the beginning of the next procedure output. This is a quick way to scroll through your output. It also lets you **delete, move**, and **edit** selected elements.

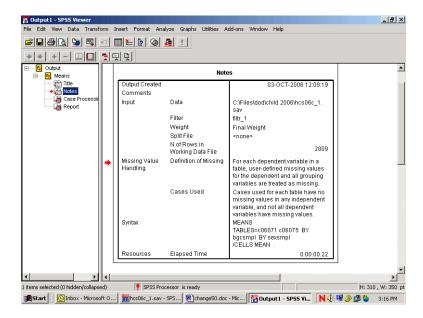
To **Edit** the **Title** element, **Means**, to create a more appropriate title, select the table title by clicking once on the **Title** icon in the left pane. A box now surrounds the title in the right pane. Double-click anywhere within this box, and a box appears around **Means**, as shown in the following screen.



You have entered the **edit** mode for this element, and the cursor appears inside the box. You can delete the word **Means** and write a title that relates to the information in the table. A possible title appears in the next screen. To exit edit mode, click anywhere outside the box. The change you made will be saved.



If you navigate to the next element, **Notes**, you see a closed book. Double click this item, and the notes will appear as follows:

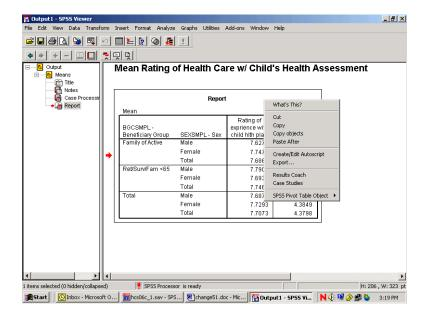


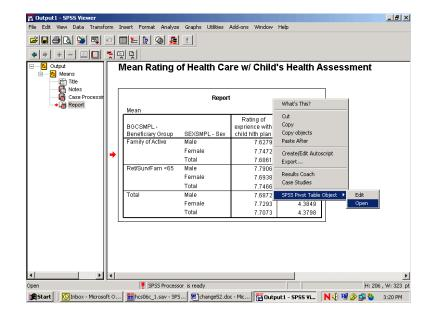
Decide if you want this information to appear in your report. If not, simply double-click the **Notes** icon, and the notes will again become hidden.

Navigate to **Case Processing Summary**. Click to bring up the Case Processing Summary table that gives useful information about the number of cases included in and the number of cases excluded from a given procedure. This information is important for the researcher but probably not necessary for the report, so you would delete this item after examining it.

Navigate to **Report**. Click to see the actual table output from the procedure **Means**. You can view this table by scrolling through the output. If the table is large, however, scrolling in the output window can be problematic. A better way to review the table is to open it as a **Pivot Table Object** in a special editor.

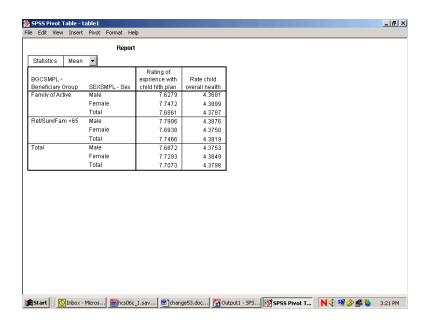
Select the table by clicking the **Report** icon or by clicking inside the table itself. A box will appear around the table. Insert the mouse pointer inside the table and right-click, opening the following dialog box:





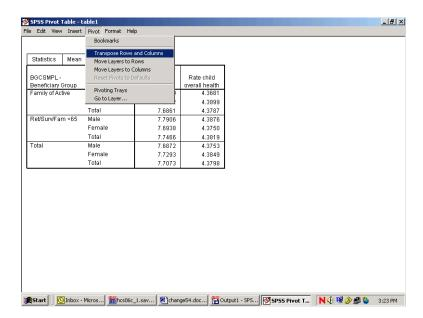
Select SPSS Pivot Table Object and Open as pictured below:

The table will appear in a new screen superimposed on the output. Maximize this screen as shown below.

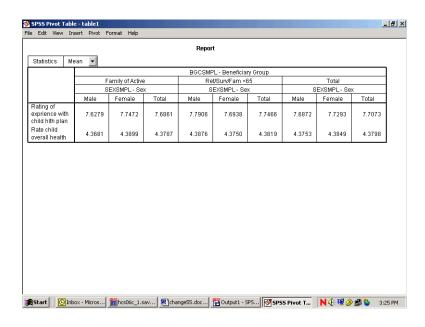


In this special editor, there are many options for formatting the table.

Suppose you want to change the table format from vertical to horizontal. Open the **Pivot** menu in the tool bar and choose **Transpose Rows and Columns** as shown below:

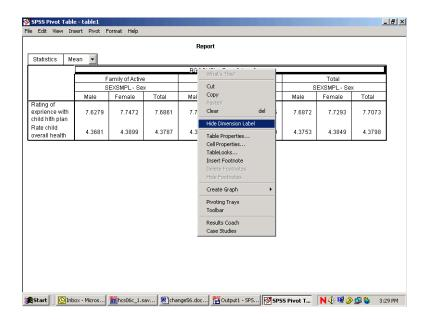


The rows and columns will be reversed as shown in the following screen.

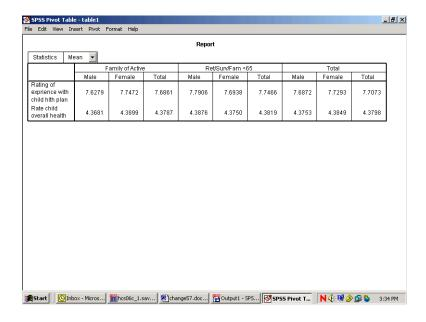


You would then notice that certain labels are redundant. The labels, **BGCSMPL – BENEFICIARY GROUP and SEXSMPL-SEX** are the **Variable Labels** for the variables. The information in these labels is echoed in the **Value Labels**, which are also reproduced in the table. You would delete the Variable Labels as follows.

Click inside the section of the table where the label, **BGCSMPL – Beneficiary Group**, appears. Right-click to open a dialog box, choosing **Hide Dimension Label**, as illustrated below.



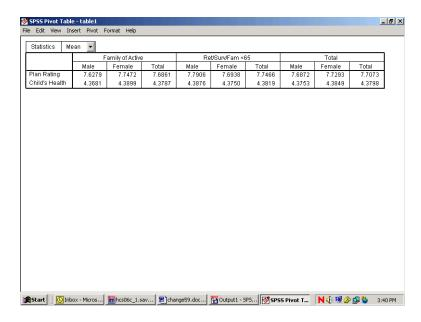
Click inside the table section labeled **SEXSMPLE** - **Sex** and repeat the above procedure. An improved table is shown in the following screen.



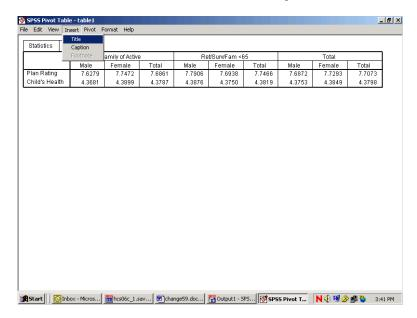
The mean values reported are formatted to allow space for the labels of the health variables. The spaces between the values are not pleasing to the eye. You can shorten these labels and add the lost information in another place, according to the following procedures:

Double-click on the label for child's overall health. Delete the text, entering only the words, **Child's Health**. Do the same for the health care label, entering only the words, **Plan Rating**.

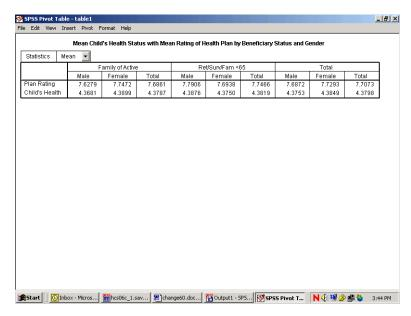
Double-click on the word, **Report**, in the center at the top of the table, right-click, and choose **Delete** from the dialog box.



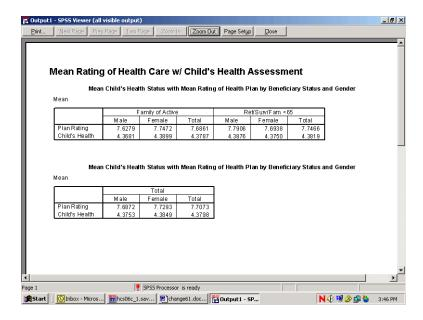
The resulting table is much more readable. You can then add the deleted information to clarify the table output. Open the Insert menu and choose Title as in the following:



Type in a new title for the table. The final result appears below:



After all the editing changes have been made, exit the Pivot Table editor and return to the output navigator. Click on the **File** menu and choose **Print Preview**. Zoom in on the page and review the appearance of the report. The page will appear as the page below.



Calculating Percents

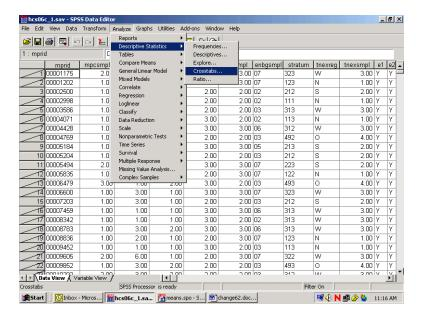
The **Crosstabs** procedure offers many options for analyzing data. The distribution of cases resulting from "crossing" one variable with another is often of interest. The number of cases, row percentages, column percentages, total percentages, and residuals are easily reproduced by **Crosstabs**. A full array of statistics is also available.

The examples given here involve examining relationships between variables, with a view toward the number of cases and the percent of cases in cells produced by "crossing" the variables.

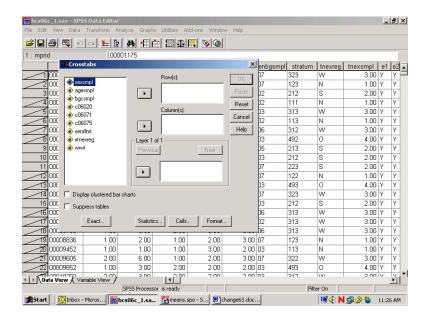
For example, suppose you want to see the percentage of people in certain catchment areas who answered "yes" or "no" to the question, "In the last 12 months, did the child see a specialist?" The variables in this analysis are **AGESMPL** – the age group, and **C06020** – the question variable. The cases for the analysis are from the South Region.

The first task is to build a new filter variable, assigning 1 to the variable when XTNEXREG = 2. You would call the variable filtr_2 and build it the same way you built the filter, filtr_1. Cases from the South Regions are selected when you activate the filter, and the other cases are filtered out. Check the status line for Filter On. For this table the cases will be unweighted. Using the DATA menu, choose Weight Cases. In the dialog box, choose Do Not Weight Cases.

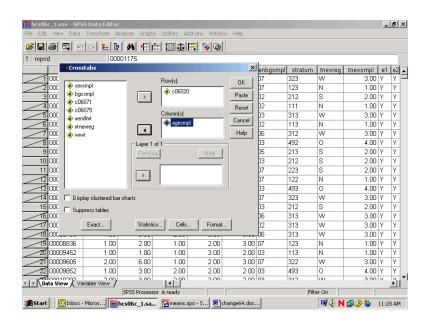
Next, open the **Analyze** menu in the **Data Window**, choosing **Descriptive Statistics** and **Crosstabs**, as shown below.



The **Crosstabs** dialog box will open as follows:

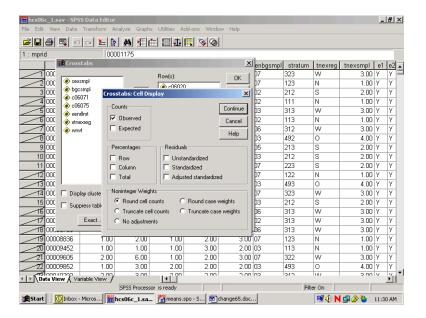


Move **C06020** from the variable list on the left into the box marked **Row(s)**:, and move the variable **AGESMPL** into the box marked **Column(s)**:. The screen will resemble the following:



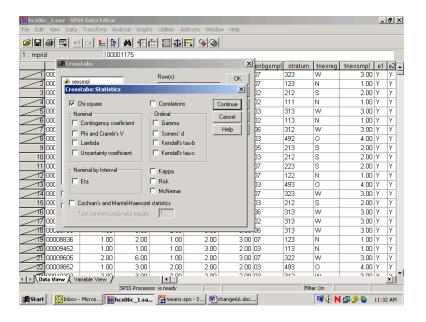
For this analysis, there are no **Layer** variables, so you can proceed to format the table cells.

Click on Cells... and open the following dialog box.



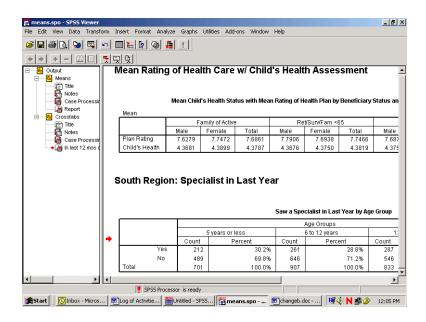
Under **Counts**, **Observed** is checked. This refers to the cell count, a statistic you want to see, so you would leave it checked. Under **Percentages**, check **Column** because you are interested in the percentage of people in each age group. Click **Continue** and return to the original screen.

Suppose you also want to see the chi-square statistic. Click on **Statistics**, and the following screen will open:



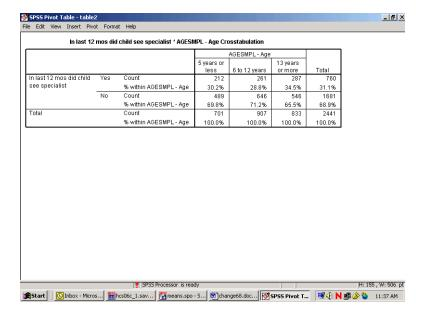
Check **Chi-square** as in the screen above, click **Continue** to return to the first screen, and click **OK** to run the procedure. **Running Crosstabs** will appear on the status line, together with the case counter.

When the run is completed, the output window will open, and you can proceed to reformat the table. For a given work session, SPSS appends new output to previous output--in our case, the **Means** procedure. As shown in the next screen, a second section now appears in the left pane, headed by the word **Crosstabs**. Navigate to the **Title** section and double-click inside the title box to change the text in the box to fit the table, as in the example below.

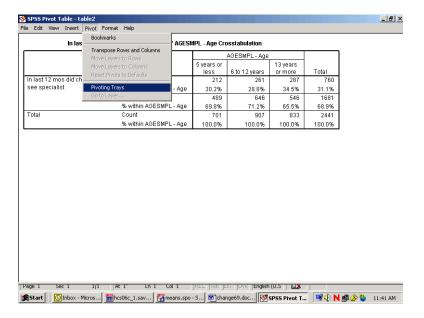


As you did for the **Means** procedure, you would again evaluate the **Notes** and examine the **Case Processing Summary**. Hide the **Notes** and delete the **Case Processing Summary** as you did before.

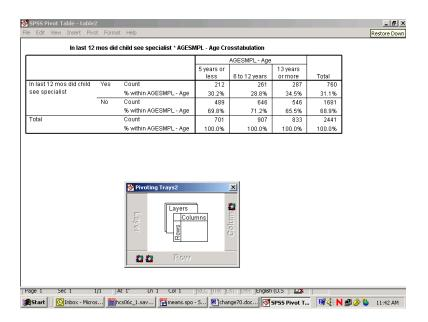
Navigate to the procedure icon. Follow the procedure for opening an **SPSS Pivot Table Object**, open the table in the special editor and maximize the screen as in the following:



The information you requested is in the table, but the table is hard to read. The first possibility is to realign the percent statistic, bringing it into the column dimension. To do this, open the **Pivot** menu and choose **Pivoting Trays**, as in the following screen:



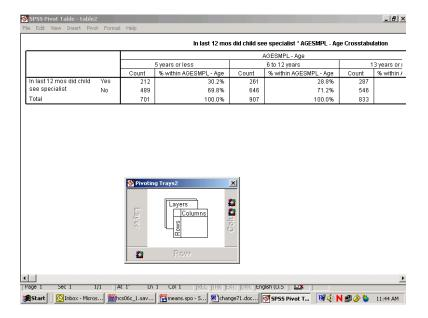
The pivoting tool will appear:



This tool reflects the table structure: rows, columns, and layers. The icons in the margins of the pivoting trays represent the table elements: the variables and the cell statistics. Place the mouse pointer on each

icon and notice the element name appear. In this example, on the ROW axis, you would find the variable, **C06020 – in last 12 months, did child see specialist**, and **Statistics** – the percent of people in each catchment area. On the column axis is the variable, **AGESMPL** – the age group.

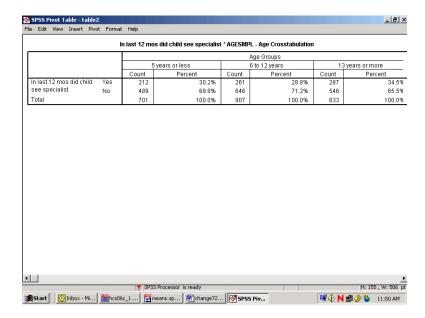
Place the mouse pointer on the **Statistics** icon. Click and drag the icon from the ROW to the COLUMN dimension. The table immediately reformats as in the following screen:



Close the pivoting tool and scroll from side to side in the table. The table appears too wide, but the report will print properly. Notice that the table is much more readable.

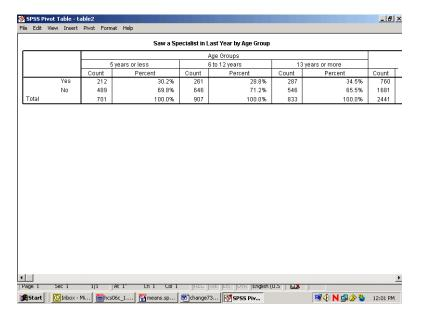
The label at the top of the table is the **Variable Label** for **AGESMPL**. Select it by double-clicking and edit it for clarity (see the screen below).

The table is now formatted to accommodate the long percent label, creating a lot of wasted space. Double-click this element, delete the text, and replace it with the word, "Percent". The empty space disappears and the table appears as follows:



Next, notice that the label for C06020 is awkward. Select and clear it.

Last, edit the text in the table label so that it better expresses the content of the table. The finished table appears as follows:

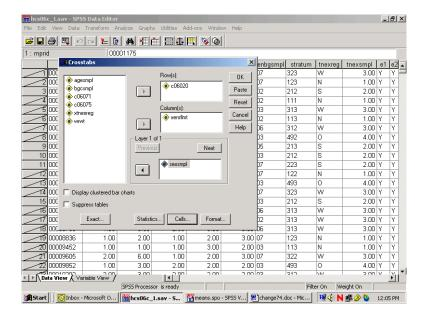


Check **Print Preview** to see if the table is acceptable.

The last example shows you how to add a **Layer** dimension to a **Crosstabs** analysis. Using the same row variable, **C06020**, suppose you want to look at the percentage of children by their enrollment status in TRICARE Prime, **xenrllmt**, who saw a specialist in the past 12 months. Suppose you are also interested in sex differences, **sexsmpl**, among the groupings. **Sexsmpl** is the **Layer** variable. You want to remain in the South Regions, using **filtr_2** as the filter variable. The cases will be weighted by **WRWT**.

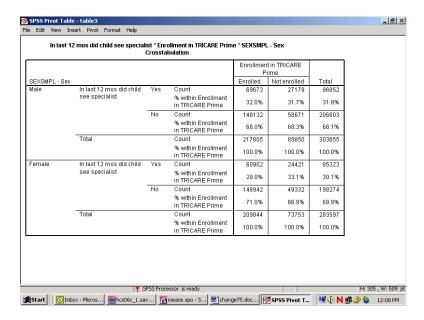
Activate the weight variable, WRWT. The status line indicates **Weight On** and **Filter On**. Verify that both the weight and the filter variables are appropriate.

Once more, open the **Crosstabs** dialog box, enter the analysis variables, and set the **Cells** options, checking **Column** under **Percentages** until the dialog box looks like the following:



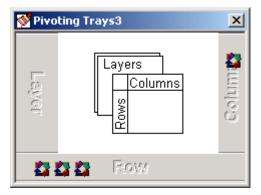
Do the following:

- Run Crosstabs.
- Edit the Title element in the Output Navigator.
- Examine Notes and the Case Processing Summary to verify that the CrossTab ran as expected.
- Open the table as an SPSS Pivot Table Object, and the following will appear:

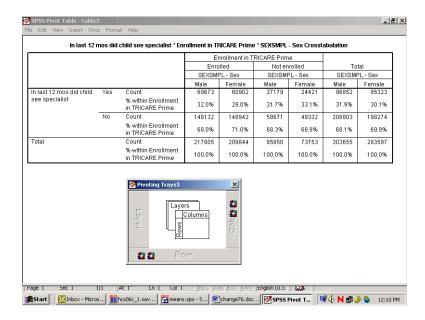


The table is difficult to read, but you can improve it by doing the following.

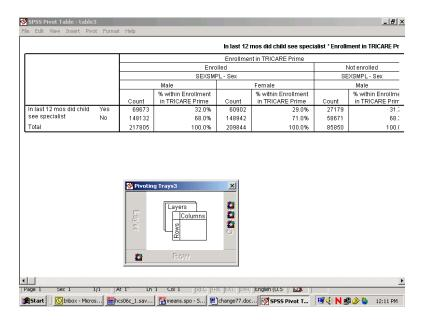
Select the **Pivot** menu to activate the **Pivoting Trays**. The table structure is reproduced in the tool as follows:



Place the mouse pointer on each small icon to find the second grouping variable, SEXSMPL, in the ROW dimension. Move it to the COLUMN dimension, and the table changes to the following:

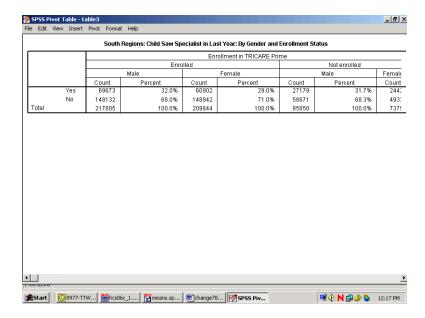


Then drag the **Statistics** icon to the COLUMN dimension to produce the following change:

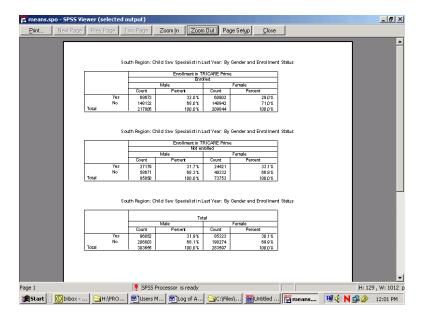


Close the **Pivoting Trays** and hide the dimension label, SEX, in the table. Then, change the percent label to "Percent" and delete the label for **C06020** in the row dimension. Last, revise the label above the table to make it more informative.

The resulting table is both clear and informative.



The Print Preview, as in the view below, shows how the report will print.



CALCULATING VARIANCES OF ESTIMATES

Sampling error occurs when estimates are derived from a sample rather than a complete census of the population. The sample used for a particular survey is only one of a large number of possible samples of the same size and design that could have been selected. Even if the same questionnaire and instructions were used, the estimates from each sample would differ from the others. The standard error (or square root of the variance) indicates the magnitude of the sampling error and thus measures the precision expected from a particular sample.

It is desirable to assess the accuracy of an estimate. The standard error of a survey estimate measures the precision with which an estimate from one sample approximates the true population value. The standard error can then be used to construct confidence intervals for survey parameters, within which the true parameter lies with a measurable degree of certainty.

This section explains how to estimate standard errors or variances for estimators computed from the 2006 Child HCSDB. For a full discussion of variance estimation methods, see Wolter (1985) and references cited therein.

Variance Estimation Methods

To account for the sample design, it is customary to use either Taylor series linearization or a resampling method for variance estimation. Neither variance estimation method is, in general, better so the choice of one or the other is largely a matter of convenience. To help users to estimate standard errors using Taylor series linearization or jackknife replication, the public release files for the 2006 Child HCSDB include the following variables:

- The poststratum variable (POSTSTR) and the final weight (WRWT) for the Taylor series linearization method
- Jackknife replicate weights (WRWT01 to WRWT60) for the jackknife replication method

Two popular software packages are available for performing Taylor series linearization or the jackknife replication method: SUDAANTM (Shah et al. 1996) and WesVarPC (Brick et al. 1996), respectively.² The discussion below explains how SUDAAN and WesVarPC are used to calculate variance estimates using Taylor series linearization and jackknife replication methods.

Taylor Series Linearization Method

For most sample designs (including the 2006 Child HCSDB), design-based variance estimates for linear estimators of totals or means can be obtained with explicit formulas. However, nonlinear functions such as ratios do not have exact expressions for the variance. The Taylor series linearization method approximates the variance of a nonlinear estimator with the variances of the linear terms from the Taylor series expansion. Woodruff (1971) presented applications of this technique to sample surveys. Details on this method can also be found in "The 2006 Health Care Survey of DoD Beneficiaries: Child Technical Manual".

To calculate variance estimates based on Taylor series linearization method with the Child HCSDB's stratified sampling design, both the poststratum variable (POSTSTR) and the final weight (WRWT)

¹The 2006 HCSDB uses a stratified sampling design. For details, see Nancy Clusen et al, 2006 Health Care Survey of DoD Beneficiaries: Child Sample Report." Washington, DC: Mathematica Policy Research, May 2006.

²The latest version for SUDAAN 8.0, can also be used for replication methods including jackknife variance estimation. SAS 8.0 can be used for Taylor series approximation methods.

specified for each data record are needed. The public release files for the 2006 Child HCSDB include these variables: POSTSTR and WRWT.

SUDAAN incorporates the final analysis weight and the survey design to obtain estimates and their sampling errors. With a small overall sampling rate of about 1 percent, you can use the withreplacement design procedure (STRWR) in calculating standard errors.

All SUDAAN procedures require the following:

- The specification of sampling designs. The terminology for the stratified with-replacement sample design is DESIGN = STRWR.
- The data file sorted by the variable specified in the NEST statement. For the 2006 Child HCSDB, the data file must be sorted by POSTSTR before using any SUDAAN procedure.
- A FILE TYPE appropriate for SUDAAN, if you use a stand-alone SUDAAN program. For example, some SUDAAN PC versions under Windows or MS-DOS accept only V6.02 through V6.04 SAS files, and FILE TYPE must be specified as SAS. SAS-callable SUDAAN is also available and can be invoked directly in a SAS program with any available SAS file as input; FILE TYPE is not needed here.
- The WEIGHT variable for 2006, which is WRWT.

The following program is an example of how to use SUDAAN to calculate variance estimates for a mean statistic. Suppose you want to estimate:

The health plan rating (C06071) among all beneficiaries in the past 12 months who saw a specialist (C06020=1) for each TNEX region (XTNEXREG)

PROC DESCRIPT DATA=HCSDB06 /*FILETYPE=SAS*/ DESIGN=STRWR;

WEIGHT WRWT; **NEST** POSTSTR: SUBPOPN C06020=1; **SUBGROUP** XTNEXREG:

LEVELS 4;

VAR C06071;

The following program is an example of how to use SUDAAN to calculate variance estimates for column percentages or row percentages. Suppose you want to estimate:

A cross tabulation of children in TNEX region 3 who in the past 12 months most often used a military facility, a civilian facility, a uniformed services family health plan facility (USFHP) or used no health care (C06005) by TRICARE enrollment (XENRLLMT).

PROC CROSSTAB DATA=HCSDB06 /*FILETYPE=SAS*/ DESIGN=STRWR;

WEIGHT WRWT: **NEST** POSTSTR: XTNEXREG = 3: SUBPOPN C06005 XENRLLMT; SUBGROUP

LEVELS 4 5;

TABLES C06005 *XENRLLMT;

From the above examples, users should note that:

- PROC DESCRIPT can be used to compute estimates of means and the corresponding standard errors.
- PROC CROSSTAB can be used to compute estimates of proportions and the corresponding standard errors.

For a more detailed and complete discussion of how to use SUDAAN, see Shah et al. (1996).

10/12/06 80

Jackknife Replication Method

Another popular way to estimate the variance is to use a resampling method such as jackknife replication, balanced repeated replication, random groups, or the bootstrap method. Like other replication methods, jackknife replication constructs a number of subsamples (replicates) from the full sample and computes the statistics of interest for each replicate (with the same formula as the full sample estimate). The mean square error of the replicate estimates around their corresponding full estimate provides an estimate of the sampling variance of the statistic of interest regardless of the functional form of the statistic.

There are 60 replicate weights (WRWT01-WRWT60) for the 2006 Child HCSDB in the public use file. Construction of these weights is described in the Child Technical Manual. With the replicate weights, you can produce jackknife standard errors using in-house or custom written software, or you can use a publicly available software package such as WesVarPC or SUDAAN 7.5 or higher. Because WesVarPC 2.02 is available as freeware on the World Wide (http://www.wesvar/licensing/index.html), the following example explains how it is used to produce jackknife variance estimates for statistics from the 2006 Child HCSDB.

Suppose you want to estimate the mean rating of specialists (C06021) by beneficiaries whose child went to a specialist in the past 12 months (C06020=1) for each TNEX Region (XTNEXREG). You would use WesVarPc as follows.

- Create a SAS V6.04 file, SAS Transport file, or ASCII file. WesVarPC has a restriction for the
 input data format. All files must be converted to one of these three types of files before being
 imported to WesVarPC.
- Create a WesVarPC data file. From the *Prep* menu, choose the *Import Data Files* screen and import all variables for the analysis. For this example, input C06020, C06021, and XTNEXREG into the *Variables* box, WRWT01-WRWT60 into the *Replicates* box, and MPRID into the *ID* box. Also specify the replication method as JK1 on this screen.
- Create a data file for the subpopulation. Specify the subpopulation by choosing the Subpop WesVarPC Data File from the Prep menu: C06020=1.
- Calculate estimates. From the *Tables* menu, choose *New* and select the file created from the above procedure. Then, from the *Table Request* screen, specify C06020=1 as the *Analysis* variable, MEAN (C06021) as the *Compute Statistics*, and AGESMPL C06021 *Table*.

The above steps can also be followed to produce standard errors. The WesVarPC user's manual (Brick et al. 1996) provides other possible methods for producing standard errors. The latest WesVarPC 4.0 is no longer freeware and can be purchased from Westat.

2006 ANNUAL HEALTH CARE SURVEY OF DOD B	ENEFICIARIES

PAGE IS INTENTIONALLY LEFT BLANK TO ALLOW FOR DOUBLE-SIDED COPYING



Codebook

This chapter describes every variable in the database. This codebook will also be helpful in identifying which data are available for various analyses, and what, if any, recoding of variables will benefit your needs. It may also be useful in reviewing output.

The variables are in order based on their position in the database. An alphabetical listing (see Table of Contents) is provided to assist in locating variables.

The codebook contains frequency distributions for both discrete and continuous variables. A discrete variable is one that has only a few values. A continuous variable may have many possible values.

Below are two examples of the presentation of variables in the codebook. For each variable, we include the variable name, definition, weighted and unweighted frequency distributions, and the format value for each value. The first example contains a frequency distribution for a discrete variable.

C06071 -	
Rating of experience with child's hea	ılth plan

	Unweigh	ted	Weighte	ed	
Value	Count	Percent	Count I	Percent	Formatted Value
	101	1.13	20987	1.07	No response
0	68	0.76	14502	0.74	0 Worst plan
1	41	0.46	8532	0.44	1
2	102	1.14	22828	1.17	2
3	143	1.60	31975	1.64	3
4	208	2.33	46850	2.40	4
5	718	8.04	158069	8.09	5
6	607	6.80	131733	6.74	6
7	1233	13.81	268803	13.76	7
8	2065	23.13	450003	23.04	8
9	1730	19.38	378598	19.38	9
10	1912	21.42	420290	21.52	10 Best plan

The table below contains an example of a frequency distribution for a continuous variable: final weight. The frequency does not list every possible value of final weight individually but instead shows several ranges that together cover all possible values of final weight. You will notice that the last range representing the final weight with range 273.079 to 327.003 includes 602 sponsors in this range.

WRWT - Final Weight					
	Unweig	hted	Weigh	ted	
Value	Count	Percent	Count	Percent	Formatted Value
75.091 136.604	903	10.11	101240	5.18	Minimum to 10th
					Percentile
137.585 193.365	1530	17.14	267522	13.70	>10th to 25th Percentile
194.781 232.970	2145	24.03	475441	24.34	>25th to 50th Percentile
234.047 247.107	2159	24.18	516130	26.43	>50th to 75th Percentile
248.030 272.134	1589	17.80	418129	21.41	>75th to 90th Percentile
273.079 327.003	602	6.74	174708	8.94	>90th to 100th
					Percentile

MPRID - Unique MPR Identifier					
	Unweig	hted	Weigh	ted	
Value	Count	Percent	Count	Percent	Formatted Value
00001175 03211007	8928	100.00	1953169	100.00	0000000199999999

MPCSMPL - MPCSMPL - Military Per	sonnel Categ	ory			
	Unweig	hted	Weigh	ted	
Value	Count	Percent	Count	Percent	Formatted Value
1	6299	70.55	1374680	70.38	Enlisted/Unknown
2	2382	26.68	524850	26.87	Officer
3	247	2.77	53639	2.75	Warrant Officer

SVCSMPL - SVCSMPL - Branch o	f Service				
	Unweig	hted	Weigh	ted	
Value	Count	Percent	Count	Percent	Formatted Value
1	3289	36.84	705446	36.12	Army
2	2226	24.93	495781	25.38	Navy
3	2408	26.97	527383	27.00	Air Force
4	722	8.09	159575	8.17	Marine Corps
5	237	2.65	54938	2.81	Coast Guard
6	46	0.52	10047	0.51	Other/Unknown

SEXSMPL - SEXSMPL - Sex					
	Unweig	hted	Weigh	ted	
Value	Count	Percent	Count	Percent	Formatted Value
1	4658	52.17	1020028	52.22	Male
2	4270	47.83	933141	47.78	Female

AGESMPL AGESMPL	-	
AGESMPL	-	Age

	Unweig	Unweighted		ted	
Value	Count	Percent	Count	Percent	Formatted Value
1	2746	30.76	623127	31.90	5 years or less
2	3357	37.60	736814	37.72	6 to 12 years
3	2825	31.64	593229	30.37	13 years or more

BGCSMPL -

BGCSMPL - Beneficiary Group

Unweighted		Weigh	ted		
Value	Count	Percent	Count	Percent	Formatted Value
2	5783	64.77	1272612	65.16	Family of Active
3	3145	35.23	680557	34.84	Ret/Surv/Fam <65

ENBGSMPL -
Enrollment by beneficiary category

Emoliment by Beneficiary category								
	Unweigh	Unweighted		ed				
Value	Count	Percent	Count	Percent	Formatted Value			
02	1118	12.52	278455	14.26	Active duty			
					fam,Prime,civ PCM			
03	3470	38.87	769255	39.38	Active duty			
					fam,Prime,mil PCM			
04	1195	13.38	224902	11.51	Active duty fam,non- enrollee			
05	700	7.84	164016	8.40	Retired,<65,civ PCM			
06	907	10.16	204790	10.49	Retired,<65,mil PCM			
07	1538	17.23	311751	15.96	Retired,<65,non-			
					enrollee			

STRATUM -
Sampling STRATUM

	Unweig	hted	Weigh	ted	
Value	Count	Percent	Count	Percent	Formatted Value
111	580	6.50	150752	7.72	111
112	683	7.65	165129	8.45	112
113	569	6.37	121374	6.21	113
121	277	3.10	47244	2.42	121
122	332	3.72	77263	3.96	122
123	356	3.99	86762	4.44	123
211	467	5.23	137388	7.03	211
212	662	7.41	168252	8.61	212
213	523	5.86	117473	6.01	213
221	232	2.60	39307	2.01	221
222	254	2.84	56291	2.88	222
223	304	3.41	70166	3.59	223
311	586	6.56	159883	8.19	311
312	695	7.78	163673	8.38	312
313	483	5.41	109805	5.62	313
321	259	2.90	34389	1.76	321
322	282	3.16	51395	2.63	322
323	320	3.58	61310	3.14	323
491	312	3.49	52991	2.71	491
492	374	4.19	51800	2.65	492
493	378	4.23	30522	1.56	493

TNEXREG -	
Beneficiary's TNEX	Region

	Unweig	Unweighted Weighted		ted	
Value	Count	Percent	Count	Percent	Formatted Value
N	2809	31.46	649559	33.26	North
0	1050	11.76	134925	6.91	Overseas
S	2445	27.39	588195	30.11	South
W	2624	29.39	580490	29.72	West

TNEXSMPL -

TNEXSMPL - Beneficiary TNEX region

	Unweig	hted	Weighted		
Value	Count	Percent	Count	Percent	Formatted Value
1	2809	31.46	649559	33.26	North
2	2445	27.39	588195	30.11	South
3	2624	29.39	580490	29.72	West
4	1050	11.76	134925	6.91	Overseas

E1 Eligibility indicator for period = 1

Unweig	hted	Weighted		
Count	Percent	Count	Percent	Formatted Value
2664	44.04	011022	44.50	No
				No Yes
		3661 41.01	Count Percent Count 3661 41.01 811032	Count Percent Count Percent 3661 41.01 811032 41.52

E2 -Eligibility indicator for period = 2

	Unweig	hted	Weighted		
Value	Count	Percent	Count	Percent	Formatted Value
N	3102	34.74	683553	35.00	No
Υ	5826	65.26	1269616	65.00	Yes

E3 -Eligibility indicator for period = 3

	Unweig	hted	Weighted		
Value	Count	Percent	Count	Percent	Formatted Value
N	2560	28.67	561044	28.72	No
Υ	6368	71.33	1392126	71.28	Yes

E4 -Eligibility indicator for period = 4

Ligibility mulduter for period = 4								
	Unweigh	ted	Weighted					
Value	Count	Percent	Count	Percent	Formatted Value			
N	1919	21.49	415180	21.26	No			
Υ	7009	78.51	1537990	78.74	Yes			

E5 -Eligibility indicator for period = 5

	Unweigh	nted	Weighted		
Value	Count	Percent	Count	Percent	Formatted Value
N	695	7.78	141908	7.27	No
Υ	8233	92.22	1811261	92.73	Yes

E6 - Eligibility indicator for period = 6							
	Unweig	hted	Weigh	ted			
Value	Count	Percent	Count	Percent	Formatted Value		
Υ	8928	100.00	1953169	100.00	Yes		

MRTLSTAT - Marital Status					
	Unweig	hted	Weigh	ted	
Value	Count	Percent	Count	Percent	Formatted Value
	7876	88.22	1732810	88.72	Missing
N	24	0.27	3338	0.17	Never Married
Z	1028	11.51	217021	11.11	Unknown

RACEETHN - Race/Ethnic Code					
	Unweig	hted	Weigh	ted	
Value	Count	Percent	Count	Percent	Formatted Value
	8113	90.87	1784241	91.35	Missing
А	1	0.01	81	0.00	American Indian or Alaskan Native
В	8	0.09	963	0.05	Asian or Pacific Islander
С	12	0.13	1924	0.10	Black(not Hispanic)
D	46	0.52	6103	0.31	White(not Hispanic)
Χ	4	0.04	326	0.02	Other
Z	744	8.33	159531	8.17	Unknown

DAGEQY - Age (As of 11 December 2005)							
	Unweig	hted	Weigh	ted			
Value	Count	Percent	Count	Percent	Formatted Value		
000	474	5.31	106376	5.45	Less than 1 yr		
001 002	978	10.95	222733	11.40	001002		
003 005	1294	14.49	294018	15.05	003005		
006 012	3357	37.60	736814	37.72	006012		
013 017	2825	31.64	593229	30.37	013017		

	DAGE			
Age	(As of	April	1,	2006

	Unweig	Unweighted		ted	
Value	Count	Percent	Count	Percent	Formatted Value
000	318	3.56	69596	3.56	Less than 1 yr
001 002	983	11.01	224380	11.49	001002
003 005	1297	14.53	294262	15.07	003005
006 012	3353	37.56	738209	37.80	006012
013 017	2794	31.29	587181	30.06	013017
018	183	2.05	39541	2.02	18 yrs

PCM -	
Primary Manager Code (CIV o	or MIL)

	Unweig	Unweighted Weighted			
Value	Count	Percent	Count	Percent	Formatted Value
	2733	30.61	536653	27.48	Missing/Unknown
CIV	1818	20.36	442471	22.65	TRICARE enrollee w/civ
					PCM
MTF	4377	49.03	974045	49.87	TRICARE enrollee w/mil
					PCM

LEGDDSCD - DDS Code					
	Unweig	hted	Weigh	ted	
Value	Count	Percent	Count	Percent	Formatted Value
01	8928	100.00	1953169	100.00	Dependent Child

PNLCATCD -	
Personnel Category Code (Duty Status)

Tologimol Galogoly Godo (Daty Glatico)							
	Unweig	Unweighted		ted			
Value	Count	Percent	Count	Percent	Formatted Value		
Α	4597	51.49	1023287	52.39	Active duty		
С	4	0.04	921	0.05	DoD civil service		
E	5	0.06	908	0.05	DoD contractor		
N	718	8.04	148585	7.61	National Guard		
Q	1	0.01	244	0.01	Reserve retiree		
R	3088	34.59	667845	34.19	Retired		
V	513	5.75	110869	5.68	Reserve		
W	2	0.02	510	0.03	Based on prior sponsor eligibility		

MBRRELCD - Member Relationship Code							
	Unweig	hted	Weigh	ted			
Value	Count	Percent	Count	Percent	Formatted Value		
	9	0.10	1828	0.09	Missing		
С	8806	98.63	1926961	98.66	Child or stepchild		
D	19	0.21	3731	0.19	Ward (not court ordered)		
E	94	1.05	20650	1.06	Ward (court ordered)		

DBENCAT - Beneficiary Category					
	Unweig	hted	Weigh	ted	
Value	Count	Percent	Count	Percent	Formatted Value
DA	4548	50.94	1012513	51.84	Dependent of Active
					Duty
DGR	999	11.19	216548	11.09	Dependent of Guard/Reserve
DR	3020	33.83	653174	33.44	Dependent of Retiree
DS	112	1.25	24715	1.27	Survivor
IDG	236	2.64	43551	2.23	Dependent of Inactive Guard
OTH	13	0.15	2668	0.14	Other

DMEDELG - Medical Privilege Code					
	Unweighted		Weighted		
Value	Count	Percent	Count	Percent	Formatted Value
2	8361	93.65	1830337	93.71	Direct Care and
					CHAMPUS
5	86	0.96	15726	0.81	Transitional Direct Care
_					and CHAMPUS
С	400	4.48	88194	4.52	No Direct Care but
					CHAMPUS Eligible
U	81	0.91	18912	0.97	Unknown

DSPONSVC -	
Derived Sponsor Branch of Service	;

	Unweig	Unweighted		ted	
Value	Count	Percent	Count	Percent	Formatted Value
Α	3290	36.85	705597	36.13	Army
С	237	2.65	54938	2.81	Coast Guard
F	2407	26.96	527232	26.99	Air Force
M	723	8.10	159744	8.18	Marine Corps
N	1770	19.83	390151	19.98	Navy .
V	456	5.11	105629	5.41	Navy Afloat
Χ	45	0.50	9877	0.51	Other

MEDTYPE - Medicare Type					
	Unweighted		Weigh	ited	
Value	Count	Percent	Count	Percent	Formatted Value
N	8928	100.00	1953169	100.00	No Medicare eligibility

PATCAT - Aggregated Beneficiary Category							
	Unweighted		Weighted				
Value	Count	Percent	Count	Percent	Formatted Value		
DEPACT	5783	64.77	1272612	65.16	Dependent of Active		
NABB of	04.45	05.00	000557	04.04	Duty & Guard/Reserve		
NADD<65	3145	35.23	680557	34.84	Retiree/Depend of		
					Retir/Surviv/Other <65		

DCATCH -	
Catchment	Area

Catchment Area					
	Unweigl	nted	Weigh	ted	
Value	Count	Percent	Count	Percent	Formatted Value
0005	21	0.24	5280	0.27	5
0006	50	0.56	11369	0.58	6
0014	68	0.76	14838	0.76	14
0024	158	1.77	35929	1.84	24
0028	35	0.39	8309	0.43	28
0029	229	2.56	53548	2.74	29
0030	10	0.11	2489	0.13	30
0032	54	0.60	12416	0.64	32
0033	88	0.99	19912	1.02	33
0037	73	0.82	17257	0.88	37
0038	52	0.58	13137	0.67	38
0039	160	1.79	39232	2.01	39
0042	84	0.94	20559	1.05	42
0045	91	1.02	22171	1.14	45
0047	37	0.41	8849	0.45	47
0048	51	0.57	12545	0.64	48
0049	63	0.71	15454	0.79	49
0052	150	1.68	34406	1.76	52
0053	13	0.15	3104	0.16	53
0055	63	0.71	14911	0.76	55
0056	59	0.66	13612	0.70	56
0057	34	0.38	8274	0.42	57
0060	79	0.88	18629	0.42	60
0061	49	0.55	11495	0.59	61
0064	23	0.35	6115	0.33	64
0066	91	1.02	21166	1.08	66
0067	112	1.02	25934	1.33	67
0073	37	0.41	9215	0.47	73
0075	38	0.41	8754	0.47	75 75
0073	64	0.43	14087	0.43	78
0078	58	0.72	13507	0.72	76 79
0086	22	0.25	5155	0.26	86
0089	178	1.99	41766	2.14	89
0091	96 41	1.08	23263	1.19	91
0092	41	0.46	9777	0.50	92
0095	71 24	0.80	16405	0.84	95
0098	34	0.38	8261 11743	0.42 0.60	98
0103	48 18	0.54		0.60 0.22	103 104
0104		0.20	4251		
0105	49 55	0.55	11818	0.61	105
0108	55 104	0.62	12268	0.63	108
0109 0110	104	1.16	25599	1.31	109
	131	1.47	32505	1.66	110
0117	92	1.03	22887	1.17	117
0120	59 67	0.66	13845	0.71	120
0121	67	0.75	15650	0.80	121
0123	214	2.40	49266	2.52	123
0124	346	3.88	81099	4.15	124
0125	131	1.47	29984	1.54	125
0126	61	0.68	14333	0.73	126

п					
0127	26	0.29	6025	0.31	127
0131	9	0.10	2110	0.11	131
0606	86	0.96	11109	0.57	606
0607	89	1.00	11530	0.59	607
0609	52	0.58	6722	0.34	609
0612	29	0.32	3450	0.18	612
0615	3	0.03	471	0.02	615
0617	15	0.17	1939	0.10	617
0618	3	0.03	390	0.02	618
0620	66	0.74	8139	0.42	620
0621	122	1.37	16196	0.83	621
0622	45	0.50	5733	0.29	622
0623		0.06	791	0.04	623
	5				
0624	7	80.0	977	0.05	624
0629	3	0.03	515	0.03	629
0633	54	0.60	6933	0.35	633
0635	4	0.04	558	0.03	635
0638	8	0.09	1155	0.06	638
0639	18	0.20	2403	0.12	639
0640	38	0.43	5003	0.26	640
0781	5	0.06	1190	0.06	781
0782	24	0.27	5421	0.28	782
0783	6	0.07	1311	0.07	783
0784	87	0.97	17643	0.90	784
0785	132	1.48	28707	1.47	785
0786	14	0.16	3353	0.17	786
0787	1	0.01	221	0.01	787
0788	59	0.66	12143	0.62	788
0789	6		1419	0.02	789
		0.07			
0805	29	0.32	3807	0.19	805
0808	12	0.13	1651	0.08	808
0901	159	1.78	37447	1.92	901
0902	15	0.17	3550	0.18	902
0904	82	0.92	18964	0.97	904
0906	48	0.54	9994	0.51	906
0907	45	0.50	10418	0.53	907
0908	19	0.21	4263	0.22	908
0911	213	2.39	50928	2.61	911
0912	6	0.07	1019	0.05	912
0914	49	0.55	10994	0.56	914
0915	58	0.65	12978	0.66	915
0917	76	0.85	15824	0.81	917
0918	47	0.53	10147	0.52	918
0920	46	0.52	10768	0.55	920
0921	37	0.41	8885	0.45	921
0922	43	0.48	9859	0.50	922
0923	90	1.01	20413	1.05	923
0924	82	0.92	15567	0.80	924
0925	51	0.57	11749	0.60	925
0927	40	0.45	8048	0.41	927
0928	13	0.15	2411	0.12	928
0929	21				929
		0.24	4535	0.23	
0930	16	0.18	3577	0.18	930
0931	77	0.86	17306	0.89	931
0932	59	0.66	12969	0.66	932
0933	113	1.27	26459	1.35	933
0934	87	0.97	19710	1.01	934
1 0007	01	0.31	131 10	1.01	JJ -1

0935	44	0.49	10145	0.52	935	
0936	82	0.92	18562	0.95	936	
0937	81	0.91	19582	1.00	937	
0938	41	0.46	8476	0.43	938	
0939	155	1.74	34381	1.76	939	
0940	24	0.27	5700	0.29	940	
0941	44	0.49	10379	0.53	941	
0942	26	0.29	5649	0.29	942	
0943	123	1.38	28439	1.46	943	
0945	87	0.97	18794	0.96	945	
0946	9	0.10	2021	0.10	946	
0948	92	1.03	19282	0.99	948	
0950	64	0.72	14600	0.75	950	
0951	22	0.25	4610	0.24	951	
0953	68	0.76	8298	0.42	953	
0957	74	0.83	10063	0.52	957	
0960	25	0.28	2985	0.15	960	
0961	21	0.24	2948	0.15	961	
0963	3	0.03	336	0.02	963	
0965	13	0.15	1630	0.08	965	
0966	1	0.01	81	0.00	966	
0967	2	0.02	308	0.02	967	
0968	19	0.21	2515	0.13	968	
0970	1	0.01	78	0.00	970	
0971	1	0.01	81	0.00	971	
0972	3	0.03	451	0.02	972	
0973	3	0.03	743	0.04	973	
0974	31	0.35	6358	0.33	974	
0975	9	0.10	1338	0.07	975	
0976	3	0.03	381	0.02	976	
0977	6	0.07	543	0.03	977	
0978	5	0.06	553	0.03	978	
0979	21	0.24	2683	0.14	979	
0982	4	0.04	443	0.02	982	
0983	13	0.15	1847	0.02	983	
0985	110	1.23	23248	1.19	985	
0986	164	1.84	36484	1.87	986	
0987	176	1.97	41684	2.13	987	
0988	42	0.47	10401	0.53	988	
0989	42	0.47	10346	0.53	989	
0990	46	0.52	10617	0.54	990	
0993	311	3.48	73097	3.74	993	
0995	17	0.19	3851	0.20	995	
0996	70	0.78	16098	0.82	996	
0999	70 70	0.78	7891	0.40	999	
0000	10	0.70	7001	0.70		

ACV -ACV - Alternate Care Value

	Unweighted Weighted		ted		
Value	Count	Percent	Count	Percent	Formatted Value
E	5280	59.14	1287978	65.94	Non-Active Duty Prime
F	34	0.38	4731	0.24	TRICARE Global
					Remote Overseas
					Prime ADF
G	53	0.59	5782	0.30	TRICARE Plus
					(CHAMPUS/TFL
					Eligible)
J	747	8.37	99113	5.07	TRICARE Overseas
					Prime ADFM
R	79	0.88	14673	0.75	TRICARE Reserve
					Select
U	81	0.91	18912	0.97	USFHP/USTF
Z	2654	29.73	521980	26.72	Not enrolled in
					TRICARE Prime or
					USFHP

ENLSMPL -
ENLSMPL - Enrollment Sampling Group

	Unweig	hted	Weigh	ted	
Value	Count	Percent	Count	Percent	Formatted Value
1	5342	59.83	1305739	66.85	Conus - Enrolled
2	2536	28.41	512506	26.24	Conus - Not Enrolled
9	1050	11.76	134925	6.91	Oconus - Enrolled & Not
					enrolled

FNSTATUS - Final Status					
	Unweig	hted	Weigh	ted	
Value	Count	Percent	Count	Percent	Formatted Value
11	8928	100.00	1953169	100.00	Elig,return complete

KEYCOUNT -# of Key Questions Answered

	Unweig	hted	Weigh	ted	
Value	Count	Percent	Count	Percent	Formatted Value
12	7	0.08	1500	0.08	12
13	3	0.03	793	0.04	13
14	2	0.02	342	0.02	14
15	1	0.01	246	0.01	15
16	5	0.06	1126	0.06	16
17	52	0.58	11846	0.61	17
18	19	0.21	3997	0.20	18
19	17	0.19	3929	0.20	19
20	36	0.40	7731	0.40	20
21	51	0.57	10570	0.54	21
22	461	5.16	98433	5.04	22
23	8274	92.67	1812656	92.81	23

POSTSTR -	
Doct Stratification	

Post Stratification Cell					
	Unweig	hted	Weigh	ted	
Value	Count	Percent	Count	Percent	Formatted Value
111	599	6.71	151969	7.78	111
112	730	8.18	170232	8.72	112
113	527	5.90	118416	6.06	113
121	265	2.97	47696	2.44	121
122	334	3.74	76043	3.89	122
123	354	3.97	85202	4.36	123
211	503	5.63	139181	7.13	211
212	633	7.09	165251	8.46	212
213	554	6.21	123944	6.35	213
221	199	2.23	36460	1.87	221
222	276	3.09	57219	2.93	222
223	280	3.14	66140	3.39	223
311	627	7.02	162251	8.31	311
312	690	7.73	164516	8.42	312
313	479	5.37	109980	5.63	313
321	233	2.61	33521	1.72	321
322	288	3.23	50872	2.60	322
323	307	3.44	59351	3.04	323
491	320	3.58	52048	2.66	491
492	406	4.55	52681	2.70	492
493	324	3.63	30196	1.55	493

C06001 -	
Are you adult responsible for ch	ild

	Unweighted		Weighted		
Value	Count	Percent	Count	Percent	Formatted Value
•	108	1.21	23033	1.18	No response
1	8797	98.53	1926057	98.61	Yes
2	23	0.26	4080	0.21	No

C06002A -
C06002A - Child covered by TRICARE Prime

	Unweighted		Weighted		
Value	Count	Percent	Count	Percent	Formatted Value
1	6671	74.72	1500860	76.84	Marked
2	2257	25.28	452309	23.16	Not marked

- 1	
	C06002B -
	Child covered by TRICARE Extra/Standard

	Unweig	hted	Weighted		
Value	Count	Percent	Count	Percent	Formatted Value
1	1858	20.81	372647	19.08	Marked
2	7070	79.19	1580522	80.92	Not marked

C06002C -	
C06002C - Child covered by civilian	HMO

	Unweigl	hted	Weighted		
Value	Count	Percent	Count	Percent	Formatted Value
1	283	3.17	57465	2.94	Marked
2	8645	96.83	1895705	97.06	Not marked

C06002D -		
Child covered by other	civilian	insurance

	Unweig	hted	Weighted		
Value	Count	Percent	Count	Percent	Formatted Value
4	000	40.40	400000	0.04	Madaad
1	936	10.48	192208	9.84	Marked
2	7992	89.52	1760962	90.16	Not marked

C06002E -Child covered by Medicaid

Office Covered by Medicald								
	Unweighted		Weighted					
Value	Count	Percent	Count	Percent	Formatted Value			
1	212	2.37	44282	2.27	Marked			
2	8716	97.63	1908887	97.73	Not marked			

C06002F -

Child covered by Uniform Services Family Health Plan(USFHP)

	Unweighted Weighted				
Value	Count	Percent	Count	Percent	Formatted Value
1	128	1.43	28135	1.44	Marked
2	8800	98.57	1925034	98.56	Not marked

C06002G -

Child covered by Federal Employee Health Benefit Program(FEHBP)

	Unweighted		Weighted			
Value	Count	Percent	Count	Percent	Formatted Value	
	400	0.00	40000	0.40	Madad	
1	196	2.20	40999 1912170	2.10	Marked	
2	8732	97.80	1912170	97.90	Not marked	

C06002H -

Not sure who child is covered by

	Unweigh	Unweighted		ted	
Value	Count	Percent	Count	Percent	Formatted Value
1	223	2.50	47412	2.43	Marked
2	8705	97.50	1905758	97.57	Not marked

C06002I -

Child was not covered by health plan last 12 months

	Unweighted		Weighted		
Value	Count	Percent	Count I	Percent	Formatted Value
1	237	2.65	50672	2.59	Marked
2	8691	97.35	1902498	97.41	Not marked

C06003 -Which health plan did you use most

	Unweig	hted	Weigh	ted	
Value	Count	Percent	Count	Percent	Formatted Value
	38	0.43	7131	0.37	Did not answer
N	383	4.29	81173	4.16	Didn't use any health
					plan in lst 12 mos
D	118	1.32	23855	1.22	Not sure
1	5946	66.60	1347391	68.98	TRICARE Prime
3	1153	12.91	228269	11.69	TRICARE Extra or
					Standard
5	147	1.65	30800	1.58	Federal Employees
					Health Benefit Program
6	125	1.40	25442	1.30	Medicaid
7	231	2.59	46589	2.39	A civilian HMO
8	713	7.99	145920	7.47	Other civilian health
					insurance
9	74	0.83	16600	0.85	Uniformed Services
					Family Health Plan

C06004 Last 12 months:# months in a row child enrolled in health plan

	Unweighted		Weigh	ted	
Value	Count	Percent	Count	Percent	Formatted Value
N	129	1.44	25303	1.30	No health plan
	105	1.18	21833	1.12	No response
2	131	1.47	26531	1.36	Less than 2 months
3	347	3.89	72182	3.70	2-6 months
4	8216	92.03	1807320	92.53	7-12 months

C06005 - Type of facility child used most often									
	Unweig	hted	Weigh	ted					
Value	Count	Percent	Count	Percent	Formatted Value				
	27	0.30	5522	0.28	No response				
N	317	3.55	65760	3.37	None				
1	4096	45.88	904835	46.33	Mil facility				
2	4439	49.72	966149	49.47	Civ facility				
3	49	0.55	10904	0.56	Uniformed Services				

C06006 - Does child have personal Dr/Nurse									
	Unweigh	ted	Weight	ted					
Value	Count	Percent	Count	Percent	Formatted Value				
	35	0.39	7354	0.38	No response				
1	6336	70.97	1395998	71.47	Yes				
2	2557	28.64	549817	28.15	No				

C06007 - Rating of child's pers	onal Dr/Nurse				
	Unweig	hted	Weigh	ted	
Value	Count	Percent	Count	Percent	Formatted Value
N	2318	25.96	498363	25.52	No personal Dr
	558	6.25	122490	6.27	No response
С	186	2.08	39942	2.04	Should be skipped
0	18	0.20	3872	0.20	0 Worst Personal Dr
1	12	0.13	2544	0.13	1
2	37	0.41	8898	0.46	2
3	47	0.53	10675	0.55	3
4	76	0.85	17530	0.90	4
5	278	3.11	62380	3.19	5
6	239	2.68	51699	2.65	6
7	684	7.66	152371	7.80	7
8	1330	14.90	292129	14.96	8
9	1208	13.53	265735	13.61	9
10	1937	21.70	424540	21.74	10 Best Personal Dr

C06008 - Had same personal doctor/nurse before joining this health plan									
	Unweig	hted	Weigh	ted					
Value	Count	Percent	Count	Percent	Formatted Value				
	21	0.24	4465	0.23	No response				
С	169	1.89	36404	1.86	Should be skipped				
N	2335	26.15	501902	25.70	Valid skip				
1	1238	13.87	263195	13.48	Yes				
2	5165	57.85	1147204	58.74	No				

10/12/06 101 1013

1849

4587

1

2

C06009 - How much problem to	C06009 - How much problem to get personal Dr/Nurse									
	Unweig	hted	Weigh	ted						
Value	Count	Percent	Count	Percent	Formatted Value					
	241	2.70	53611	2.74	No response					
N	1238	13.87	263195	13.48	Not applicable					

11.35

20.71

51.38

C06010 - Talk about feeling/growing/behaving										
	Unweig	hted	Weigh	ted						
Value	Count	Percent	Count	Percent	Formatted Value					
	107	1.20	22588	1.16	No response					
1	5730	64.18	1266735	64.86	Yes					
2	3091	34.62	663846	33.99	No					

227549

410775

998039

11.65

21.03

51.10

A big problem

A small problem Not a problem

C06011 - Child has medical/behavioral/other condition lasting >3 months										
	Unweighted Weighted									
Value	Count	Percent	Count	Percent	Formatted Value					
	40	0.45	8718	0.45	No response					
1	2590	29.01	575774	29.48	Yes					
2	6298	70.54	1368677	70.07	No					

C06012 - Dr understands med/behvrl/othr cndtn's effect on child's daily life										
Value	Count	Percent	Count	Percent	Formatted Value					
	164	1.84	36466	1.87	No response					
N	6298	70.54	1368677	70.07	Valid skip					
1	2030	22.74	450278	23.05	Yes					
2	436	4.88	97748	5.00	No					

C06013 -
Dr understands med/behvrl/othr cndtn's effect on family's daily life

	Unweighted		Weighted			
Value	Count	Percent	Count	Percent	Formatted Value	
	180	2.02	40092	2.05	No response	
N	6298	70.54	1368677	70.07	Valid skip	
1	1924	21.55	427774	21.90	Yes	
2	526	5.89	116626	5.97	No	

C06014 -
C06014 - Does child have primary care manage

	Unweighted		Weigh	ted	
Value	Count	Percent	Count	Percent	Formatted Value
D	1002	11.22	215991	11.06	I don't know
N	1007	11.28	199494	10.21	No TRICARE Prime
	65	0.73	13368	0.68	No response
1	5336	59.77	1212733	62.09	Yes
2	1518	17.00	311584	15.95	No

C06015 -			
Know name of child's	primary	y care	manager

	Unweighted		Weighted		
Value	Count	Percent	Count	Percent	Formatted Value
N	3430	38.42	707436	36.22	No TRICARE PCM
	120	1.34	25574	1.31	No response
С	97	1.09	19633	1.01	Should be skipped
1	4140	46.37	944937	48.38	Yes
2	1141	12.78	255591	13.09	No

C06016 -In last 12 mos how much of problem to see PCM

	Unweighted		Weighted		
Value	Count	Percent	Count	Percent	Formatted Value
N	3477	38.94	717262	36.72	No prmry care mgr
	273	3.06	59929	3.07	No response
С	50	0.56	9807	0.50	Should be skipped
1	572	6.41	132095	6.76	A big problem
2	1112	12.46	255294	13.07	A small problem
3	3444	38.58	778784	39.87	Not a problem

C06017 -Is primary care mgr military or civilian

	Unweighted		Weigh	ted	
Value	Count	Percent	Count	Percent	Formatted Value
	241	2.70	52237	2.67	No response
N	3497	39.17	720729	36.90	Not enrolled in
					TRICARE/no PCM
D	101	1.13	22067	1.13	Not sure
С	30	0.34	6339	0.32	Should be skipped
1	3259	36.50	729690	37.36	PCM at military facility
2	1800	20.16	422107	21.61	PCM at civilian facility

C06018 Did you or a doctor think child needed to see specialist

	Unweighted		Weighted		
Value	Count	Percent	Count	Percent	Formatted Value
	10	0.11	2182	0.11	No response
1	2852	31.94	630625	32.29	Yes
2	6066	67.94	1320363	67.60	No

C06019 How much problem to see specialist that child needed to see

	Unweighted		Weigh	ted	
Value	Count	Percent	Count	Percent	Formatted Value
N	5622	62.97	1222149	62.57	Didn't see specialist
	67	0.75	14545	0.74	No response
С	444	4.97	98214	5.03	Should be skipped
1	380	4.26	85149	4.36	A big problem
2	608	6.81	133691	6.84	A small problem
3	1807	20.24	399423	20.45	Not a problem

C06020 - In last 12 mos did child see	
In last 12 mas did child see	enacialies

	Unweighted		Weighted		
Value	Count	Percent	Count	Percent	Formatted Value
	14	0.16	3131	0.16	No response
1	2614	29.28	576101	29.50	Yes
2	6300	70.56	1373937	70.34	No

C06021 -		
Rating of s	pecialist seen	most ofter

	Unweighted Weighted				
Value	Count	Percent	Count	Percent	Formatted Value
	144	1.61	31050	1.59	No response
N	6108	68.41	1333083	68.25	No specialist
С	192	2.15	40854	2.09	Should be skipped
0	20	0.22	4823	0.25	0 Worst specialist
1	9	0.10	2089	0.11	1
2	16	0.18	3893	0.20	2
3	38	0.43	8982	0.46	3
4	41	0.46	9554	0.49	4
5	135	1.51	29691	1.52	5
6	117	1.31	24715	1.27	6
7	257	2.88	56749	2.91	7
8	486	5.44	104868	5.37	8
9	533	5.97	118181	6.05	9
10	832	9.32	184639	9.45	10 Best specialist

C06022 -	
Specialist same as personal	Dr

	Unweig	Unweighted		ted	
Value	Count	Percent	Count	Percent	Formatted Value
N	6122	68.57	1335774	68.39	No dr/specialist
	117	1.31	25062	1.28	No response
С	178	1.99	38163	1.95	Should be skipped
1	238	2.67	52204	2.67	Yes
2	2273	25.46	501965	25.70	No

ı	C06023 -
ı	Call during regular hours to get help/advice

	Unweig	Unweighted		ted	
Value	Count	Percent	Count	Percent	Formatted Value
				-	
	27	0.30	5899	0.30	No response
1	5082	56.92	1122599	57.48	Yes
2	3819	42.78	824671	42.22	No

C06024 -	
Called during regular hours did you get help	

	117				
	Unweig	Unweighted		ted	
Value	Count	Percent	Count	Percent	Formatted Value
N	3596	40.28	776322	39.75	No call for help/advice
	167	1.87	36300	1.86	No response
С	223	2.50	48349	2.48	Should be skipped
1	129	1.44	29704	1.52	Never
2	758	8.49	169579	8.68	Sometimes
3	1322	14.81	293573	15.03	Usually
4	2733	30.61	599342	30.69	Always

C06025 - Have illness/injury tł	nat needed care	right away			
	Unweig	hted	Weigh	ted	
Value	Count	Percent	Count	Percent	Formatted Value
	22	0.25	4639	0.24	No response
1	4078	45.68	901608	46.16	Yes
2	4828	54.08	1046923	53.60	No

C06026 -				
C06026 - Get needed	care as	soon	as	wanted

Get Heeded Care as Soon as wanted							
	Unweighted		Weighted				
Value	Count	Percent	Count	Percent	Formatted Value		
N	4651	52.09	1007847	51.60	Didn't need care		
	140	1.57	30519	1.56	No response		
С	177	1.98	39075	2.00	Should be skipped		
1	216	2.42	49937	2.56	Never		
2	535	5.99	121311	6.21	Sometimes		
3	927	10.38	205817	10.54	Usually		
4	2282	25.56	498664	25.53	Always		

C06027 - Make apptmnt for regular/routine healthcare						
	Unweigh	nted	Weigh	ted		
Value	Count	Percent	Count	Percent	Formatted Value	
	26	0.29	5498	0.28	No response	
1	6935	77.68	1524361	78.05	Yes	
2	1967	22.03	423310	21.67	No	

C06028 -How often child got apptmnt for care as soon as wanted

	Unweig	hted	Weight	ted	
Value	Count	Percent	Count	Percent	Formatted Value
N	1874	20.99	403838	20.68	No appointment
	218	2.44	47573	2.44	No response
С	93	1.04	19472	1.00	Should be skipped
1	336	3.76	77399	3.96	Never
2	1067	11.95	237259	12.15	Sometimes
3	2325	26.04	511169	26.17	Usually
4	3015	33.77	656460	33.61	Always

C06029 - Times to ER					
	Unweighted		Weigh	ted	
Value	Count	Percent	Count	Percent	Formatted Value
	26	0.29	5476	0.28	No response
1	6228	69.76	1356800	69.47	None
2	1599	17.91	351730	18.01	1 time
3	628	7.03	138182	7.07	2 times
4	275	3.08	61942	3.17	3 times
5	103	1.15	23186	1.19	4 times
6	61	0.68	13869	0.71	5-9 times
7	8	0.09	1985	0.10	10 or more times

6030 - nes to Dr office/Clinic (excluding ER)							
	Unweig	hted	Weigh	ted			
Value	Count	Percent	Count	Percent	Formatted Value		
	36	0.40	7647	0.39	No response		
1	952	10.66	199797	10.23	None		
2	1290	14.45	282683	14.47	1 time		
3	1870	20.95	405644	20.77	2 times		
4	1587	17.78	349076	17.87	3 times		
5	1246	13.96	276351	14.15	4 times		
6	1553	17.39	344184	17.62	5-9 times		
7	394	4.41	87788	4.49	10 or more		

I	C06031 -
I	Parent/Dr believed child needed care/tests/treatment

	Unweig	hted	Weighted			
Value	Count	Percent	Count	Percent	Formatted Value	
	54	0.60	11819	0.61	No response	
С	160	1.79	34514	1.77	Should be skipped	
N	792	8.87	165284	8.46	Valid skip	
1	4972	55.69	1100495	56.34	Yes	
2	2950	33.04	641058	32.82	No	

C06032 -		
Problem to	get necessary	care

	Unweig	hted	Weighted			
Value	Count	Percent	Count	Percent	Formatted Value	
•	115	1.29	25698	1.32	No response	
N	3856	43.19	831168	42.55	No visits	
С	46	0.52	9687	0.50	Should be skipped	
1	268	3.00	60858	3.12	A big problem	
2	713	7.99	157362	8.06	A small problem	
3	3930	44.02	868397	44.46	Not a problem	

C06033 -Needed approval from child's health plan for any care/tests/treatment

	Unweig	hted	Weighted			
Value	Count	Percent	Count	Percent	Formatted Value	
	61	0.68	13181	0.67	No response	
С	160	1.79	34532	1.77	Should be skipped	
N	792	8.87	165265	8.46	Valid skip	
1	2180	24.42	497706	25.48	Yes	
2	5735	64.24	1242486	63.61	No	

C06034 -			
Problem	wait for	ар	proval

	Unweig	hted	Weighted			
Value	Count	Percent	Count	Percent	Formatted Value	
	88	0.99	19437	1.00	No response	
N	6639	74.36	1432399	73.34	No visits	
С	48	0.54	9883	0.51	Should be skipped	
1	247	2.77	56811	2.91	A big problem	
2	489	5.48	112280	5.75	A small problem	
3	1417	15.87	322359	16.50	Not a problem	

C06035 -Taken to exam room within 15 minutes

	Unweig	Unweighted Weighted			
Value	Count	Percent	Count	Percent	Formatted Value
	120	1.34	25843	1.32	No response
N	792	8.87	165226	8.46	No visits
С	160	1.79	34571	1.77	Should be skipped
1	1312	14.70	287762	14.73	Never
2	1770	19.83	391704	20.05	Sometimes
3	3050	34.16	673155	34.46	Usually
4	1724	19.31	374909	19.19	Always

C06036 -		
How often staff treat w/courtesy	&res	pect

	Unweig	hted	Weighted			
Value	Count	Percent	Count	Percent	Formatted Value	
	87	0.97	18896	0.97	No response	
N	793	8.88	165486	8.47	No visits	
С	159	1.78	34311	1.76	Should be skipped	
1	52	0.58	11309	0.58	Never	
2	458	5.13	103984	5.32	Sometimes	
3	1659	18.58	369352	18.91	Usually	
4	5720	64.07	1249831	63.99	Always	

C06037 -			
C06037 - How often	were	staff	helpful

	Unweig	hted	Weigh	ted	
Value	Count	Percent	Count	Percent	Formatted Value
	88	0.99	19158	0.98	No response
N	793	8.88	165486	8.47	No visits
С	159	1.78	34311	1.76	Should be skipped
1	119	1.33	27138	1.39	Never
2	823	9.22	182822	9.36	Sometimes
3	2571	28.80	568477	29.11	Usually
4	4375	49.00	955776	48.93	Always

C06038 -How often did staff listen carefully

	Unweighted Weighted		ted		
Value	Count	Percent	Count	Percent	Formatted Value
	83	0.93	17901	0.92	No response
N	794	8.89	165745	8.49	No visits
С	158	1.77	34052	1.74	Should be skipped
1	85	0.95	19158	0.98	Never
2	716	8.02	160692	8.23	Sometimes
3	2215	24.81	486697	24.92	Usually
4	4877	54.63	1068925	54.73	Always

C06039 -How often did staff explain things to you

	Unweighted Weighted				
Value	Count	Percent	Count	Percent	Formatted Value
•	80	0.90	17019	0.87	No response
N	794	8.89	165745	8.49	No visits
С	158	1.77	34052	1.74	Should be skipped
1	51	0.57	11165	0.57	Never
2	405	4.54	91010	4.66	Sometimes
3	1936	21.68	424062	21.71	Usually
4	5504	61.65	1210116	61.96	Always

C06040 -	
How often staff respect what had to s	ay

	Unweighted Weighted				
Value	Count	Percent	Count	Percent	Formatted Value
	109	1.22	23866	1.22	No response
N	798	8.94	166666	8.53	No visits
С	154	1.72	33131	1.70	Should be skipped
1	76	0.85	16818	0.86	Never
2	553	6.19	123569	6.33	Sometimes
3	1996	22.36	436549	22.35	Usually
4	5242	58.71	1152571	59.01	Always

C06041 -		
Child able to	talk to	Di

	Unweig	hted	Weigh	ted	
Value	Count	Percent	Count	Percent	Formatted Value
	88	0.99	18866	0.97	No response
N	797	8.93	166450	8.52	No visits
С	155	1.74	33347	1.71	Should be skipped
1	5801	64.98	1266606	64.85	Yes
2	2087	23.38	467901	23.96	No

C06042 -		
Dr explain in	way for child	to understand

	l leaves i ed	- 4l	\A/a:a.b.t.a	a al	
	Unweigl	ntea	Weighte	ea 📗	
Value	Count	Percent	Count	Percent	Formatted Value
	202	2.26	43839	2.24	No response
N	2903	32.52	638567	32.69	No visit/too young
С	136	1.52	29131	1.49	Should be skipped
1	157	1.76	35994	1.84	Never
2	606	6.79	133291	6.82	Sometimes
3	1966	22.02	427676	21.90	Usually
4	2958	33.13	644672	33.01	Always

C06043 -		
How often spend en	ough time	w/child

	Unweighted		Weigh	ted		
Value	Count	Percent	Count	Percent	Formatted Value	
	105	1.18	22648	1.16	No response	
N	798	8.94	166666	8.53	No visits	
С	154	1.72	33131	1.70	Should be skipped	
1	190	2.13	43447	2.22	Never	
2	941	10.54	208467	10.67	Sometimes	
3	2704	30.29	595926	30.51	Usually	
4	4036	45.21	882885	45.20	Always	

C06044 -Have questions about child's health or health care

	Unweig	Unweighted		ted	
Value	Count	Percent	Count	Percent	Formatted Value
	70	0.78	15722	0.80	No response
С	153	1.71	33038	1.69	Should be skipped
N	799	8.95	166759	8.54	Valid skip
1	4312	48.30	952695	48.78	Yes
2	3594	40.26	784955	40.19	No

C06045 -How often child's Dr made it easy to discuss concerns

	Unweig	Unweighted Weighted			
Value	Count	Percent	Count	Percent	Formatted Value
	141	1.58	31033	1.59	No response
С	44	0.49	9484	0.49	Should be skipped
N	4502	50.43	975268	49.93	Valid skip
1	141	1.58	31793	1.63	Never
2	592	6.63	131391	6.73	Sometimes
3	1392	15.59	307542	15.75	Usually
4	2116	23.70	466658	23.89	Always

C06046 - How often you got specific info needed from child's Dr							
	Unweig	hted	Weighted				
Value	Count	Percent	Count	Percent	Formatted Value		
	121	1.36	26920	1.38	No response		
С	44	0.49	9484	0.49	Should be skipped		
N	4502	50.43	975268	49.93	Valid skip		
1	119	1.33	27626	1.41	Never		
2	630	7.06	139813	7.16	Sometimes		
3	1535	17.19	340568	17.44	Usually		
4	1977	22.14	433491	22.19	Always		

C06047 -How often you had your questions answered by child's Dr

	Unweighted		Weighted		
Value	Count	Percent	Count	Percent	Formatted Value
	120	1.34	26706	1.37	No response
С	43	0.48	9251	0.47	Should be skipped
N	4503	50.44	975501	49.94	Valid skip
1	55	0.62	12760	0.65	Never
2	568	6.36	126756	6.49	Sometimes
3	1402	15.70	311376	15.94	Usually
4	2237	25.06	490819	25.13	Always

C06048 -						
Were any	decisions	made abou	ıt your	child's	health	care

	Unweig	hted	Weighted		
Value	Count	Percent	Count	Percent	Formatted Value
	79	0.88	17690	0.91	No response
С	153	1.71	32891	1.68	Should be skipped
N	799	8.95	166906	8.55	Valid skip
1	3787	42.42	834067	42.70	Yes
2	4110	46.03	901615	46.16	No

C06049 -
How often child's Dr involved you as much as you wanted when decisions
were made

	Unweig	hted	Weigh	ted	
Value	Count	Percent	Count	Percent	Formatted Value
	112	1.25	24789	1.27	No response
С	32	0.36	6607	0.34	Should be skipped
N	5030	56.34	1094805	56.05	Valid skip
1	58	0.65	13201	0.68	Never
2	237	2.65	52525	2.69	Sometimes
3	813	9.11	180616	9.25	Usually
4	2646	29.64	580627	29.73	Always

C06050 -
Rating of child's healthcare

Have inhead Weighted						
	Unweigh	ntea	Weighte	a		
Value	Count	Percent	Count F	Percent	Formatted Value	
	122	1.37	26342	1.35	No response	
N	792	8.87	165337	8.47	No visits	
С	160	1.79	34460	1.76	Should be skipped	
0	17	0.19	3577	0.18	0 Worst care	
1	29	0.32	6812	0.35	1	
2	57	0.64	12905	0.66	2	
3	107	1.20	24052	1.23	3	
4	155	1.74	35303	1.81	4	
5	372	4.17	83419	4.27	5	
6	389	4.36	84682	4.34	6	
7	885	9.91	195889	10.03	7	
8	1737	19.46	381924	19.55	8	
9	1892	21.19	414789	21.24	9	
10	2214	24.80	483677	24.76	10 Best care	

ı	C06051 -			
	C06051 - Child enrolled in an	y kind of	f school o	r daycare

	Unweighted		Weighted		
Value	Count	Percent	Count	Percent	Formatted Value
	31	0.35	7043	0.36	No response
1	6829	76.49	1489864	76.28	Yes
2	2068	23.16	456262	23.36	No

I	C06052 -
ı	Needed child's Dr to contact school about child's healt

	Unweighted		Weighted		
Value	Count	Percent	Count	Percent	Formatted Value
•	199	2.23	43072	2.21	No response
С	151	1.69	32892	1.68	Should be skipped
N	1917	21.47	423369	21.68	Valid skip
1	585	6.55	129085	6.61	Yes
2	6076	68.06	1324751	67.83	No

C06053 -
Got help needed from child's Dr in contacting child's school

	Unweig	Unweighted		ted	
Value	Count	Percent	Count	Percent	Formatted Value
•	202	2.26	43702	2.24	No response
С	219	2.45	47431	2.43	Should be skipped
N	7925	88.77	1733582	88.76	Valid skip
1	533	5.97	117442	6.01	Yes
2	49	0.55	11013	0.56	No

C06054 Got or tried to get special medical devices for child: eg walker, oxygen equipmnt

	Unweighted		Weighted		
Value	Count	Percent	Count	Percent	Formatted Value
	51	0.57	11001	0.56	No response
1	478	5.35	105373	5.39	Yes
2	8399	94.07	1836795	94.04	No

	C06055 -
I	Problem getting special medical equipment for child

	Unweighted		Weigh	ted	
Value	Count	Percent	Count	Percent	Formatted Value
	36	0.40	8182	0.42	No response
С	179	2.00	38480	1.97	Should be skipped
N	8220	92.07	1798316	92.07	Valid skip
1	70	0.78	15739	0.81	A big problem
2	87	0.97	19140	0.98	A small problem
3	336	3.76	73313	3.75	Not a problem

C06056 -
Someone from health plan/Dr's office helped get special med equipment

	Unweighted		Weigh		
Value	Count	Percent	Count	Percent	Formatted Value
	34	0.38	7730	0.40	No response
С	77	0.86	16230	0.83	Should be skipped
N	8658	96.98	1893879	96.96	Valid skip
1	83	0.93	18128	0.93	Yes
2	76	0.85	17203	0.88	No

669

8229

1

2

C06057 Got or tried to get special therapy for child: eg physical/occupational/speech therapy

Unweighted Weighted Count Percent Count Percent Formatted Value

. 30 0.34 6706 0.34 No response

145612

1800852

7.46

92.20

Yes

No

7.49

92.17

C06058 - Problem getting special therapy for child								
	Unweig	hted	Weigh	ted				
Value	Count	Percent	Count	Percent	Formatted Value			
	39	0.44	8592	0.44	No response			
С	171	1.92	36063	1.85	Should be skipped			
N	8058	90.26	1764788	90.36	Valid skip			
1	167	1.87	36819	1.89	A big problem			
2	137	1.53	29784	1.52	A small problem			
3	356	3.99	77123	3.95	Not a problem			

C06059 - Someone from health plan/Dr's office helped get special therapy for child								
Value	Count	Percent	Count	Percent	Formatted Value			
	36	0.40	7838	0.40	No response			
С	70	0.78	14306	0.73	Should be skipped			
N	8515	95.37	1863669	95.42	Valid skip			
1	150	1.68	33214	1.70	Yes			
2	157	1.76	34142	1.75	No			

C06060 - Got or tried to get treatment/counseling for child's emotnl/develpmnt/behavrl prblm								
	Unweig	hted	Weight	ted				
Value	Count	Percent	Count	Percent	Formatted Value			
	39	0.44	8523	0.44	No response			
1	941	10.54	208310	10.67	Yes			
2	7948	89.02	1736336	88.90	No			

C06061 -	
Problem getting treatment or counseling for ch	ild

	Unweighted Weighted		ted		
Value	Count	Percent	Count	Percent	Formatted Value
	49	0.55	10548	0.54	No response
С	96	1.08	20786	1.06	Should be skipped
N	7852	87.95	1715550	87.83	Valid skip
1	211	2.36	46738	2.39	A big problem
2	206	2.31	44581	2.28	A small problem
3	514	5.76	114967	5.89	Not a problem

ı	C06062 -
ı	Someone from health plan/Dr's office helped get treatmnt/counseling

	Unweig	Unweighted		ted	
Value	Count	Percent	Count	Percent	Formatted Value
	48	0.54	10310	0.53	No response
С	82	0.92	17787	0.91	Should be skipped
N	8380	93.86	1833516	93.87	Valid skip
1	191	2.14	41325	2.12	Yes
2	227	2.54	50232	2.57	No

C06063 -
Child got care from more than one kind of health care provider

	Unweighted		Weighted		
Value	Count	Percent	Count	Percent	Formatted Value
	42	0.47	9498	0.49	No response
1	2586	28.97	569376	29.15	Yes
2	6300	70.56	1374296	70.36	No

C06064 -Someone from health plan/Dr's office helped coordinate child's care from different services

	Unweighted		Weigh	ted	
Value	Count	Percent	Count	Percent	Formatted Value
	115	1.29	25038	1.28	No response
N	6300	70.56	1374296	70.36	Valid skip
1	1353	15.15	299367	15.33	Yes
2	1160	12.99	254468	13.03	No

C06065 - Look for info/written material								
	Unweigh	ited	Weight	ted				
Value	Count	Percent	Count	Percent	Formatted Value			
	40	0.45	8732	0.45	No response			
1	2597	29.09	573716	29.37	Yes			
2	6291	70.46	1370722	70.18	No			

C06066 - Problem to find/understand info in written material								
	Unweig	hted	Weigh	ted				
Value	Count	Percent	Count	Percent	Formatted Value			
N	6115	68.49	1332682	68.23	Didn't look for info			
	63	0.71	13940	0.71	No response			
С	176	1.97	38040	1.95	Should be skipped			
1	318	3.56	70209	3.59	A big problem			
2	874	9.79	193302	9.90	A small problem			
3	1382	15.48	304996	15.62	Not a problem			

C06067 - Call customer service to get info								
	Unweigl	nted	Weigh	ted				
Value	Count	Percent	Count	Percent	Formatted Value			
	38	0.43	8179	0.42	No response			
1	2253	25.24	506210	25.92	Yes			
2	6637	74.34	1438780	73.66	No			

C06068 - Problem to get help when call customer service								
	Unweighted							
Value	Count	Percent	Count	Percent	Formatted Value			
N	6429	72.01	1394407	71.39	Didn't call CS			
	67	0.75	14928	0.76	No response			
С	208	2.33	44374	2.27	Should be skipped			
1	443	4.96	98834	5.06	A big problem			
2	682	7.64	153769	7.87	A small problem			
3	1099	12.31	246858	12.64	Not a problem			

6265

2

C06069 - Experience with paperwork								
	Unweigh	ited	Weighte	ed				
Value	Count	Percent	Count F	Percent	Formatted Value			
	20	0.42	9257	0.42	No recononce			
;	38	0.43	8357	0.43	No response			
1	2625	29.40	573881	29.38	Yes			

1370931

70.19

No

70.17

C06070 - Problem with paperwork								
Unweighted			Weigh	ted				
Value	Count	Percent	Count	Percent	Formatted Value			
N	5999	67.19	1313183	67.23	No experience			
	76	0.85	17257	0.88	No response			
С	266	2.98	57748	2.96	Should be skipped			
1	193	2.16	41995	2.15	A big problem			
2	582	6.52	126364	6.47	A small problem			
3	1812	20.30	396623	20.31	Not a problem			

C06071 - Rating of experience with child's health plan								
	Unweig	hted	Weigh	ted				
Value	Count	Percent	Count	Percent	Formatted Value			
	101	1.13	20987	1.07	No response			
0	68	0.76	14502	0.74	0 Worst plan			
1	41	0.46	8532	0.44	1			
2	102	1.14	22828	1.17	2			
3	143	1.60	31975	1.64	3			
4	208	2.33	46850	2.40	4			
5	718	8.04	158069	8.09	5			
6	607	6.80	131733	6.74	6			
7	1233	13.81	268803	13.76	7			
8	2065	23.13	450003	23.04	8			
9	1730	19.38	378598	19.38	9			
10	1912	21.42	420290	21.52	10 Best plan			

I	C06072 -
I	Child get prescription or you refilled child's prescription

	Unweighted		Weighted		
Value	Count	Percent	Count	Percent	Formatted Value
	22	0.25	4852	0.25	No response
1	6390	71.57	1408927	72.14	Yes
2	2516	28.18	539390	27.62	No

C06073 -			
Problem getting	child's	prescription	medicine

	Unweig	Unweighted		ted	
Value	Count	Percent	Count	Percent	Formatted Value
	82	0.92	18054	0.92	No response
С	106	1.19	22435	1.15	Should be skipped
N	2410	26.99	516955	26.47	Valid skip
1	239	2.68	54399	2.79	A big problem
2	811	9.08	185394	9.49	A small problem
3	5280	59.14	1155932	59.18	Not a problem

C06074 -Someone from health plan/Dr's office helped get child's prescription

	Unweighted		Weighted		
Value	Count	Percent	Count	Percent	Formatted Value
	92	1.03	20192	1.03	No response
С	283	3.17	62154	3.18	Should be skipped
N	7513	84.15	1633168	83.62	Valid skip
1	348	3.90	76613	3.92	Yes
2	692	7.75	161042	8.25	No

C06075 -Rate child's overall health

	Unweig	Unweighted		ted	
Value	Count	Percent	Count	Percent	Formatted Value
	31	0.35	7002	0.36	No response
1	26	0.29	5691	0.29	Poor
2	160	1.79	35473	1.82	Fair
3	1007	11.28	222428	11.39	Good
4	3070	34.39	669297	34.27	Very good
5	4634	51.90	1013279	51.88	Excellent

C06076 - Child use medicine prescribed by Dr								
	Unweigl	hted	Weigh	ted				
Value	Count	Percent	Count	Percent	Formatted Value			
	23	0.26	5238	0.27	No response			
1	2752	30.82	608567	31.16	Yes			
2	6153	68 92	1339364	68 57	No			

6077 - edicine b/c medical,behavioral,other								
Value	Count	Percent	Count	Percent	Formatted Value			
	57	0.64	12839	0.66	No response			
С	169	1.89	37003	1.89	Should be skipped			
N	5984	67.03	1302361	66.68	Valid skip			
1	2327	26.06	515930	26.41	Yes			
2	391	4.38	85036	4.35	No			

C06078 - Medicine b/c condition expected last>=12 mos								
Value	Count	Percent	Count	Percent	Formatted Value			
	74	0.83	16490	0.84	No response			
С	143	1.60	31165	1.60	Should be skipped			
N	6401	71.70	1393235	71.33	Valid skip			
1	1917	21.47	426019	21.81	Yes			
2	393	4.40	86259	4.42	No			

C06079 - Child needs/uses more medical,mntl,eductnl services than is usual							
	Unweight	ed	Weight	ed			
Value	Count F	Percent	Count	Percent	Formatted Value		
	30	0.34	6781	0.35	No response		
1	1151	12.89	257151	13.17	Yes		
2	7747	86.77	1689237	86.49	No		

ı	C06080 -
ı	Use services h/c of medical/behavioral/othr health condition

	Unweig	Unweighted		ted	
Value	Count	Percent	Count	Percent	Formatted Value
·	47	0.53	10284	0.53	No response
С	151	1.69	32609	1.67	Should be skipped
N	7596	85.08	1656628	84.82	Valid skip
1	1060	11.87	237447	12.16	Yes
2	74	0.83	16201	0.83	No

C06081 -	
C06081 - Svcs b/c condition expecte	d last>=12 mos

	Unweig	Unweighted		ted	
Value	Count	Percent	Count	Percent	Formatted Value
	69	0.77	15368	0.79	No response
С	254	2.84	56205	2.88	Should be skipped
N	7567	84.76	1649233	84.44	Valid skip
1	976	10.93	218769	11.20	Yes
2	62	0.69	13594	0.70	No

C06082 ·	-		
Limited/	prevented	in	ability

	Unweigh	Unweighted		ted	
Value	Count	Percent	Count	Percent	Formatted Value
	43	0.48	9790	0.50	No response
1	636	7.12	140348	7.19	Yes
2	8249	92.39	1803032	92.31	No

C06083 -
C06083 - Limited b/c medical, behavioral, other condition

	Unweighted		Weigh	ted	
Value	Count	Percent	Count	Percent	Formatted Value
	53	0.59	11680	0.60	No response
С	98	1.10	21711	1.11	Should be skipped
N	8151	91.30	1781321	91.20	Valid skip
1	582	6.52	129257	6.62	Yes
2	44	0.49	9200	0.47	No

30

2

C06084 - Limited b/c condition expected last>=1yr								
	Unweig	hted	Weigh	ted				
Value	Count	Percent	Count	Percent	Formatted Value			
	61	0.68	13616	0.70	No response			
С	68	0.76	15039	0.77	Should be skipped			
N	8225	92.13	1797193	92.01	Valid skip			
1	544	6.09	120414	6.17	Yes			

6907

6.17 0.35

No

6.09 0.34

C06085 - Need special therapy					
	Unweig	hted	Weigh	ted	
Value	Count	Percent	Count	Percent	Formatted Value
	40	0.45	9009	0.46	No response
1	586	6.56	129834	6.65	Yes
2	8302	92.99	1814326	92.89	No

C06086 - Therapy b/c medical, behavioral, other condition							
Value	Count	Percent	Count	Percent	Formatted Value		
	45	0.50	10139	0.52	No response		
С	95	1.06	20671	1.06	Should be skipped		
N	8207	91.92	1793655	91.83	Valid skip		
1	406	4.55	90039	4.61	Yes		
2	175	1.96	38665	1.98	No		

06087 - herapy b/c conditio	n expected to la	st>=1yr			
	Unweig	Unweighted Weighted			
Value	Count	Percent	Count	Percent	Formatted Value
	47	0.53	10621	0.54	No response
С	82	0.92	18252	0.93	Should be skipped
N	8395	94.03	1834739	93.94	Valid skip
1	348	3.90	77222	3.95	Yes
2	56	0.63	12335	0.63	No

10/12/06 123

C06088 - Problem for which needs trtmnt/counseling								
	Unweig	hted	Weigh	ted				
Value	Count	Percent	Count	Percent	Formatted Value			
	37	0.41	8272	0.42	No response			
1	996	11.16	219906	11.26	Yes			
2	7895	88.43	1724991	88.32	No			

C06089 - Trtmnt/counseling b/c conditn last>=1yr								
	Unweig	hted	Weigh	ted				
Value	Count	Percent	Count	Percent	Formatted Value			
	59	0.66	12917	0.66	No response			
N	7895	88.43	1724991	88.32	Valid skip			
1	751	8.41	166544	8.53	Yes			
2	223	2.50	48717	2.49	No			

C06090A - Child receives services under PFPWD/ECHO								
	Unweig	hted	Weigh	ted				
Value	Count	Percent	Count	Percent	Formatted Value			
1	42	0.47	9449	0.48	Marked			
2	8886	99.53	1943720	99.52	Not marked			

C06090B - Child receives services under ICMP-PEC							
	Unweig	hted	Weigh	ted			
Value	Count	Percent	Count	Percent	Formatted Value		
1	17	0.19	3759	0.19	Marked		
2	8911	99.81	1949410	99.81	Not marked		

C06090C - Child receives services under CCTP							
	Unweig	hted	Weigh	ted			
Value	Count	Percent	Count	Percent	Formatted Value		
1	2	0.02	472	0.02	Marked		
2	8926	99.98	1952697	99.98	Not marked		

C06090D - Child doesn't receive PFPWD/ECHO/ICMP-PEC/CCTP							
	Unweigh	ited	Weight	ed			
Value	Count	Percent	Count	Percent	Formatted Value		
1	8788	98.43	1921654	98.39	Marked		
2	140	1.57	31515	1.61	Not marked		

C06091 - Child's disorder requires care frm specialist							
	Unweighted Weighted						
Value	Count	Percent	Count	Percent	Formatted Value		
	278	3.11	60332	3.09	No response		
С	11	0.12	2487	0.13	Should be skipped		
N	47	0.53	10530	0.54	Valid skip		
1	792	8.87	175300	8.98	Yes		
2	7800	87.37	1704520	87.27	No		

C06092 - Family enrolled in EFM	IP				
	Unweig	hted	Weigh	ted	
Value	Count	Percent	Count	Percent	Formatted Value
	67	0.75	15287	0.78	No response
С	961	10.76	212419	10.88	Should be skipped
N	6839	76.60	1492101	76.39	Valid skip
1	221	2.48	49861	2.55	Yes
2	840	9.41	183501	9.40	No

C06093F - Feet portion of child's height without shoes								
	Unweig	hted	Weigh	ted				
Value	Count	Percent	Count	Percent	Formatted Value			
	539	6.04	120234	6.16	No response			
1	43	0.48	9240	0.47	1 foot			
2	790	8.85	177987	9.11	2 feet			
3	1612	18.06	365507	18.71	3 feet			
4	2429	27.21	535774	27.43	4 feet			
5	3200	35.84	677385	34.68	5 feet			
6	312	3.49	66451	3.40	6 feet			
7	3	0.03	593	0.03	7 feet			

C06093I -	
Inches portion of child's height withou	t shoes

	Unweig	hted	Weigh	ted	
Value	Count	Percent	Count	Percent	Formatted Value
	666	7.46	149032	7.63	No response
0	839	9.40	181168	9.28	0 inches
1	634	7.10	136803	7.00	1 inches
2	829	9.29	180780	9.26	2 inches
3	729	8.17	160504	8.22	3 inches
4	703	7.87	153495	7.86	4 inches
5	745	8.34	162145	8.30	5 inches
6	843	9.44	183745	9.41	6 inches
7	587	6.57	127081	6.51	7 inches
8	690	7.73	150786	7.72	8 inches
9	563	6.31	124917	6.40	9 inches
10	631	7.07	139359	7.14	10 inches
11	469	5.25	103355	5.29	11 inches

C06094 - Child's weight without shoes on in pounds

	Unweighted		Weighted		
Value	Count	Percent	Count	Percent	Formatted Value
	298	3.34	64178	3.29	No response
0	12	0.13	2378	0.12	Out of Range Error
1	6	0.07	1407	0.07	1
2	2	0.02	375	0.02	2
3	2	0.02	410	0.02	3
4	1	0.01	275	0.01	4
5	1	0.01	292	0.01	5
6	1	0.01	236	0.01	6
7	1	0.01	236	0.01	7
8	1	0.01	236	0.01	8
9	3	0.03	535	0.03	9
10	1	0.01	134	0.01	10
11	1	0.01	221	0.01	11
12	2	0.02	533	0.03	12
13	6	0.07	1281	0.07	13
14	4	0.04	1073	0.05	14
15	19	0.21	3935	0.20	15
16	30	0.34	6189	0.32	16
17	42	0.47	9138	0.47	17
18	36	0.40	7829	0.40	18
19	34	0.38	7101	0.36	19
20	73	0.82	17184	0.88	20
21	53	0.59	11751	0.60	21
22	75	0.84	17005	0.87	22
23	70	0.78	15383	0.79	23
24	68	0.76	15831	0.81	24
25	120	1.34	27901	1.43	25
26	82	0.92	18534	0.95	26

27	77	0.86	17906	0.92	27
28	85	0.95	19137	0.98	28
29	68	0.76	16056	0.82	29
30	161	1.80	35922	1.84	30
31	61	0.68	14291	0.73	31
32	112	1.25	25551	1.31	32
33	63	0.71	14672	0.75	33
34 35	71 158	0.80 1.77	16379 35333	0.84	34 35
36	67	0.75	14945	1.81 0.77	36
37	56	0.73	13246	0.77	37
38	94	1.05	21723	1.11	38
39	48	0.54	10707	0.55	39
40	182	2.04	39863	2.04	40
41	55	0.62	12591	0.64	41
42	109	1.22	24112	1.23	42
43	70	0.78	15197	0.78	43
44	49	0.55	11590	0.59	44
45	161	1.80	36945	1.89	45
46	45	0.50	10180	0.52	46
47	64	0.72	14225	0.73	47
48	66	0.74	15043	0.77	48
49	39	0.44	9222	0.47	49
50	151	1.69	34718	1.78	50
51	36	0.40	8341	0.43	51
52	75	0.84	16675	0.85	52
53	51	0.57	10933	0.56	53 54
54 55	51 106	0.57 1.19	11382 22626	0.58 1.16	54 55
56	41	0.46	9376	0.48	56
57	38	0.43	8554	0.44	57
58	56	0.43	12118	0.62	58
59	28	0.31	6471	0.33	59
60	139	1.56	30989	1.59	60
61	29	0.32	6375	0.33	61
62	53	0.59	11575	0.59	62
63	42	0.47	9727	0.50	63
64	43	0.48	9438	0.48	64
65	143	1.60	31237	1.60	65
66	21	0.24	4694	0.24	66
67	32	0.36	7576	0.39	67
68	49	0.55	11237	0.58	68
69 70	29	0.32	6579	0.34	69 70
70 71	108 19	1.21 0.21	23955 4178	1.23 0.21	70 71
72	47	0.53	9707	0.50	72
73	26	0.33	6203	0.32	73
74	27	0.20	6295	0.32	74
75	110	1.23	23287	1.19	75
76	26	0.29	5379	0.28	76
77	13	0.15	2832	0.14	77
78	36	0.40	7867	0.40	78
79	19	0.21	3902	0.20	79
80	118	1.32	25663	1.31	80
81	17	0.19	4148	0.21	81
82	34	0.38	7497	0.38	82
83	25	0.28	5190	0.27	83

84 85	22 98	0.25 1.10	5183 21090	0.27 1.08	84 85
86	27	0.30	6162	0.32	86
87	32	0.36	7594	0.39	87
88	15	0.17	3305	0.17	88
89	26	0.29	5706	0.29	89
90	121	1.36	25258	1.29	90
91	14	0.16	2747	0.14	91
92	24	0.27	4520	0.23	92
93 94	21 23	0.24 0.26	4814 5133	0.25 0.26	93 94
95	96	1.08	20237	1.04	9 4 95
96	35	0.39	7608	0.39	96
97	22	0.25	4669	0.24	97
98	69	0.77	14903	0.76	98
99	27	0.30	5808	0.30	99
100	157	1.76	32446	1.66	100
101	25	0.28	5110	0.26	101
102	46	0.52	10253	0.52	102
103 104	32 16	0.36 0.18	6725 3401	0.34 0.17	103 104
105	145	1.62	31027	1.59	105
106	15	0.17	2930	0.15	106
107	29	0.32	6016	0.31	107
108	26	0.29	5916	0.30	108
109	18	0.20	3908	0.20	109
110	259	2.90	54836	2.81	110
111	15	0.17	3199	0.16	111
112	40	0.45	9087	0.47	112
113 114	17 19	0.19 0.21	3809 3790	0.19 0.19	113 114
115	128	1.43	26792	1.37	115
116	10	0.11	2124	0.11	116
117	16	0.18	3228	0.17	117
118	26	0.29	5704	0.29	118
119	11	0.12	2379	0.12	119
120	246	2.76	51167	2.62	120
121	17	0.19	3750	0.19	121
122 123	21 21	0.24	4485 4646	0.23	122 123
124	20	0.24 0.22	4646 3848	0.24 0.20	123
125	165	1.85	35943	1.84	125
126	19	0.21	4017	0.21	126
127	12	0.13	2721	0.14	127
128	26	0.29	5546	0.28	128
129	12	0.13	2680	0.14	129
130	204	2.28	42058	2.15	130
131 132	4 23	0.04 0.26	972 4745	0.05 0.24	131 132
133	23 11	0.20	2122	0.24	133
134	11	0.12	2252	0.11	134
135	130	1.46	28487	1.46	135
136	10	0.11	2114	0.11	136
137	11	0.12	2101	0.11	137
138	13	0.15	2986	0.15	138
139	7	0.08	1467	0.08	139
140	167	1.87	35450	1.82	140

141	6	0.07	4000	0.07	1.11
142	6 25	0.07 0.28	1289 5446	0.07 0.28	141 142
143			5446		
144	10	0.11	2252	0.12 0.09	143
145	9 109	0.10 1.22	1705	1.14	144 145
			22335		
146	11	0.12	2522	0.13	146
147	11	0.12	2491	0.13	147
148	16	0.18	3326	0.17	148
149	7	0.08	1586	0.08	149
150	125	1.40	26371	1.35	150
151	1	0.01	244	0.01	151
152 153	9 12	0.10	1737	0.09	152
154	6	0.13 0.07	2790 1173	0.14 0.06	153 154
155	57	0.64	12032	0.62	155
156	15	0.04	3013	0.02	156
157	6	0.17	1379	0.13	157
158	10	0.07	2187	0.07	157
159	3	0.11	657	0.11	159
160	114	1.28	23865	1.22	160
161	4	0.04	898	0.05	161
162	11	0.12	2442	0.03	162
163	3	0.12	661	0.13	163
164	6	0.07	1382	0.07	164
165	65	0.73	13895	0.71	165
166	3	0.03	716	0.04	166
167	11	0.12	2618	0.13	167
168	11	0.12	2304	0.12	168
169	6	0.07	1317	0.07	169
170	57	0.64	12029	0.62	170
171	4	0.04	945	0.05	171
172	10	0.11	2201	0.11	172
173	1	0.01	244	0.01	173
174	3	0.03	411	0.02	174
175	56	0.63	11895	0.61	175
176	4	0.04	920	0.05	176
177	5	0.06	1102	0.06	177
178	6	0.07	1405	0.07	178
179	7	0.08	1535	0.08	179
180	46	0.52	9751	0.50	180
181	1	0.01	81	0.00	181
182	3	0.03	676	0.03	182
183	2	0.02	465	0.02	183
184	2	0.02	474	0.02	184
185	24	0.27	5260	0.27	185
186	2	0.02	462	0.02	186
187	3	0.03	684	0.04	187
188	5	0.06	1061	0.05	188
189	5	0.06	1032	0.05	189
190	32	0.36	6944	0.36	190
191	1	0.01	221	0.01	191
192	6	0.07	1323	0.07	192
193	2	0.02	448	0.02	193
194	2	0.02	434	0.02	194
195	22	0.25	4626	0.24	195
196	4	0.04	709	0.04	196
198	2	0.02	495	0.03	198

199 200 202 203 204 205 206 208 209 210 212 213 214 215 216 217 218 220 221 222 224 225 226	3 32 2 1 2 1 5 2 6 2 1 1 8 1 1 2 1 1 2 1 1 1 1 1 1 1 1 1 1	0.03 0.36 0.02 0.01 0.02 0.02 0.01 0.06 0.02 0.29 0.02 0.01 0.01 0.01 0.01 0.01 0.02 0.01	598 7018 395 274 320 414 260 1139 453 5570 448 221 217 1525 244 217 4881 81 228 521 2194	0.03 0.36 0.02 0.01 0.02 0.02 0.01 0.06 0.02 0.29 0.02 0.01 0.01 0.01 0.01 0.01 0.02 0.01 0.01 0.01 0.01 0.02	199 200 202 203 204 205 206 208 209 210 212 213 214 215 216 217 218 220 221 222 224 225 226	
210	26	0.29	5570	0.29	210	
214		0.01	217	0.01	214	
217		0.01	244	0.01	217	
222	1	0.01	228	0.01	222	
225	10	0.11	2194	0.11	225 226	
230	12	0.13	2802	0.14	230	
233 235	1 7	0.01 0.08	221 1503	0.01 0.08	233 235	
236	1	0.08	221	0.08	235 236	
239	1	0.01	217	0.01	239	
240	7	0.08	1600	0.08	240	
243 244	1 1	0.01 0.01	217 272	0.01 0.01	243 244	
245	5	0.06	1111	0.06	245	
250	15	0.17	3304	0.17	250	
253 255	1 1	0.01 0.01	221 221	0.01 0.01	253 255	
258	1	0.01	236	0.01	258	
260	3	0.03	519	0.03	260	
267 270	2 2	0.02 0.02	463 414	0.02 0.02	267 270	
275	3	0.03	682	0.03	275	
278	1	0.01	235	0.01	278	
280 290	3 1	0.03 0.01	628 292	0.03 0.01	280 290	
292	1	0.01	228	0.01	292	
295	1	0.01	244	0.01	295	
297 299	1	0.01 0.01	235 292	0.01 0.01	297 299	
310	1	0.01	134	0.01	310	
315	1	0.01	193	0.01	315	
332 334	1 1	0.01 0.01	172 188	0.01 0.01	332 334	
340	1	0.01	134	0.01	340	
345	2	0.02	472	0.02	345	
350 360	2 1	0.02 0.01	435 261	0.02 0.01	350 360	
375	1	0.01	272	0.01	375	
399	1	0.01	272	0.01	399	

C06095 Past Week: Days child exercised for at least 20 min with exertion

	Unweighted		Weighted		
Value	Count	Percent	Count	Percent	Formatted Value
	99	1.11	21764	1.11	No response
1	1196	13.40	259101	13.27	0 days
2	315	3.53	67657	3.46	1 day
3	722	8.09	154303	7.90	2 days
4	1264	14.16	275552	14.11	3 days
5	1101	12.33	241293	12.35	4 days
6	1714	19.20	374061	19.15	5 days
7	628	7.03	137973	7.06	6 days
8	1889	21.16	421466	21.58	7 days

C06096 Past Week: Days child exercised for at least 30 min without exertion

	Unweighted		Weigh	ted	
Value	Count	Percent	Count	Percent	Formatted Value
	130	1.46	28604	1.46	No response
1	1766	19.78	383354	19.63	0 days
2	485	5.43	105565	5.40	1 day
3	999	11.19	215243	11.02	2 days
4	1121	12.56	243385	12.46	3 days
5	675	7.56	146765	7.51	4 days
6	1030	11.54	227123	11.63	5 days
7	393	4.40	85911	4.40	6 days
8	2329	26.09	517219	26.48	7 days

097 - : Week: Hours per day child watched TV, DVDs, and video							
	Unweig	hted	Weigh	ited			
Value	Count	Percent	Count	Percent	Formatted Value		
	40	0.45	8681	0.44	No response		
1	353	3.95	79442	4.07	Child didn't watch TV		
2	1273	14.26	277510	14.21	Less than 1 hr per day		
3	2361	26.44	520376	26.64	1 or more, <2 hrs per day		
4	2672	29.93	584239	29.91	2 or more, <3 hrs per day		
5	1437	16.10	311098	15.93	3 or more, <4 hrs per		

5.50

3.37

107124

64700

day

day

5.48

3.31

4 or more, <5 hrs per

5 or more hrs per day

10/12/06 131

491

301

6

7

C06098 -

Past Week: Child played video game/used computer

	Unweigh	ited	Weigh	ted	
Value	Count	Percent	Count	Percent	Formatted Value
	99	1.11	21973	1.13	No response
1	2396	26.84	540527	27.67	Child didn't play video games/use comp
2	2585	28.95	569542	29.16	Less than 1 hr a day
3	1847	20.69	395926	20.27	1 or more, <2 hrs per day
4	1181	13.23	252615	12.93	2 or more, <3 hrs per day
5	507	5.68	107486	5.50	3 or more, <4 hrs per day
6	173	1.94	37105	1.90	4 or more, <5 hrs per day
7	140	1.57	27997	1.43	5 or more hrs per day

C06099 -

Past Week: Times child ate fast food

	Unweighted		Weigh	ted	
Value	Count	Percent	Count	Percent	Formatted Value
	94	1.05	21426	1.10	No response
1	2263	25.35	492389	25.21	Never
2	5486	61.45	1204826	61.69	1 or 2 times
3	910	10.19	197480	10.11	3 or 4 times
4	131	1.47	27598	1.41	5 or 6 times
5	44	0.49	9450	0.48	7 or more times

C06100 -

Past Year: Child wore seatbelt/rode in safety seat

	Unweig	htod	Weigh	tod	
Value	Count	Percent	Count	Percent	Formatted Value
N	23	0.26	4080	0.21	My child didn't ride in a
					car
	86	0.96	19676	1.01	No response
1	38	0.43	6846	0.35	Never
2	18	0.20	3746	0.19	Rarely
3	53	0.59	10804	0.55	Sometimes
4	218	2.44	45547	2.33	Most of the time
5	8492	95.12	1862471	95.36	Always

C06101 -

Past Year: Child wore helmet while riding bicycle

		<u> </u>			
	Unweighted		Weigh	ted	
Value	Count	Percent	Count	Percent	Formatted Value
N	2964	33.20	647721	33.16	My child didn't ride a bicycle
	94	1.05	21491	1.10	No response
1	819	9.17	180230	9.23	Never
2	386	4.32	86155	4.41	Rarely
3	448	5.02	98529	5.04	Sometimes
4	702	7.86	154834	7.93	Most of the time
5	3515	39.37	764209	39.13	Always

C06102 -

Past Year: Child wore helmet while rollerblading/skateboarding

		_	_		
	Unweig	Unweighted		ted	
Value	Count	Percent	Count	Percent	Formatted Value
N	5723	64.10	1255550	64.28	Child didn't use rollerblade/skateboard
	89	1.00	20051	1.03	No response
1	534	5.98	118033	6.04	Never
2	219	2.45	47274	2.42	Rarely
3	251	2.81	55277	2.83	Sometimes
4	360	4.03	78956	4.04	Most of the time
5	1752	19.62	378027	19.35	Always

C06103 -	
How old is your	child

Tion old is your office		14 1	107 . 1		
	Unweig		Weigh	ted	
Value	Count	Percent	Count	Percent	Formatted Value
	130	1.46	29045	1.49	No response
0	125	1.40	26230	1.34	0
1	496	5.56	115326	5.90	1
2	510	5.71	114678	5.87	2
3	451	5.05	102428	5.24	3
4	427	4.78	96607	4.95	4
5	433	4.85	99262	5.08	5
6	442	4.95	100161	5.13	6
7	440	4.93	96137	4.92	7
8	465	5.21	102235	5.23	8
9	464	5.20	102487	5.25	9
10	493	5.52	107757	5.52	10
11	516	5.78	113010	5.79	11
12	548	6.14	119090	6.10	12
13	531	5.95	111204	5.69	13
14	562	6.29	118325	6.06	14
15	529	5.93	112261	5.75	15
16	588	6.59	123054	6.30	16
17	549	6.15	114901	5.88	17
18	227	2.54	48421	2.48	18
19	2	0.02	552	0.03	19

C06104	-			
Is child	male	or ·	fem	ale

	Unweighted		Weight	ed	
Value	Count F	Percent	Count	Percent	Formatted Value
	75	0.84	17233	0.88	No response
1	4615	51.69	1010378	51.73	Male
2	4238	47.47	925559	47.39	Female

C06105A -

Child Hispanic/Latino: No

	Unweighted		Weighted		
Value	Count F	Percent	Count	Percent	Formatted Value
1	7579	84.89	1660419	85.01	Marked
2	1349	15.11	292750	14.99	Not marked

C06105B -

Child Hispanic: Mexican/Mexican American/Chicano

	Unweighted		Weighted		
Value	Count	Percent	Count	Percent	Formatted Value
1	468	5.24	103953	5.32	Marked
2	8460	94.76	1849217	94.68	Not marked

C06105C -

Child Hispanic: Puerto Rican

	Unweighted		Weighted		
Value	Count	Percent	Count	Percent	Formatted Value
1	323	3.62	64969	3.33	Marked
2	8605	96.38	1888200	96.67	Not marked

C06105D -Child Hispanic: Cuban

	Unweighted		Weighted		
Value	Count	Percent	Count	Percent	Formatted Value
1	26	0.29	6088	0.31	Marked
2	8902	99.71	1947081	99.69	Not marked

C06105E -

Child Hispanic: Other Spanish/Hispanic/Latino

	Unweigh	Unweighted		ted	
Value	Count	Percent	Count	Percent	Formatted Value
1	405	4.54	88676	4.54	Marked
2	8523	95.46	1864493	95.46	Not marked

10/12/06 135

C06105	-
Is child	Hispanic/Latino

	Unweighted		Weigh	ted	
Value	Count	Percent	Count	Percent	Formatted Value
	172	1.93	38786	1.99	No response
1	7572	84.81	1658663	84.92	No, not Spanish, Hispanic or Latino
2	468	5.24	103953	5.32	Yes, Mexican, Mexican American, Chicano
3	302	3.38	60706	3.11	Yes, Puerto Rican
4	23	0.26	5296	0.27	Yes, Cuban
5	391	4.38	85765	4.39	Yes, other Spanish, Hispanic, or Latino

C06106A -Child race: White

	Unweighted		Weighted		
Value	Count	Percent	Count	Percent	Formatted Value
1	6810	76.28	1499957	76.80	Marked
2	2118	23.72	453212	23.20	Not marked

C06106B -

Child race: Black					
	Unweighted		Weighted		
Value	Count	Percent	Count	Percent	Formatted Value
1	1323	14.82	292811	14.99	Marked
2	7605	85.18	1660358	85.01	Not marked

C06106C -

Child race: American Indian/Alaskan

	Unweighted		Weigh	ted	
Value	Count	Percent	Count	Percent	Formatted Value
1	200	2.24	43066	2.20	Marked
2	8728	97.76	1910104	97.80	Not marked

C06106D - Child race: Asian					
	Unweig	hted	Weigh	ted	
Value	Count	Percent	Count	Percent	Formatted Value
1	836	9.36	171717	8.79	Marked
2	8092	90.64	1781452	91.21	Not marked

C06106E - Child race: Native Hawaiian/Pacific Islander							
	Unweighted Weighted						
Value	Count	Percent	Count	Percent	Formatted Value		
1	145	1.62	27136	1.39	Marked		
2	8783	98.38	1926033	98.61	Not marked		

C06107 - Your age now					
	Unweig	hted	Weigh	ted	
Value	Count	Percent	Count	Percent	Formatted Value
	90	1.01	20672	1.06	No response
1	526	5.89	114085	5.84	Under 18
2	331	3.71	74645	3.82	18 to 24
3	2038	22.83	466025	23.86	25 to 34
4	3712	41.58	805805	41.26	35 to 44
5	1720	19.27	366356	18.76	45 to 54
6	377	4.22	77989	3.99	55 to 64
7	113	1.27	23377	1.20	65 to 74
8	21	0.24	4215	0.22	75 or older

C06108 - Are you male or femal	e				
	Unweig	hted	Weigh	ted	
Value	Count	Percent	Count	Percent	Formatted Value
	128	1.43	28575	1.46	No response
1	2546	28.52	535735	27.43	Male
2	6254	70.05	1388859	71.11	Female

C06109 -	
Highest grade/level	you completed

	Unweig	Unweighted		ted	
Value	Count	Percent	Count	Percent	Formatted Value
	108	1.21	24484	1.25	No response
1	39	0.44	8533	0.44	8th or less
2	97	1.09	22039	1.13	No HS diploma
3	1250	14.00	272701	13.96	Diploma/GED
4	3921	43.92	860127	44.04	Some College/AA
5	1708	19.13	374751	19.19	4-yr college deg
6	1805	20.22	390535	19.99	>4-yr college deg

C06110 -		
How are you	related to the	policy holde

	Unweig	Unweighted		ted	
Value	Count	Percent	Count	Percent	Formatted Value
	105	1.18	22901	1.17	No response
1	2874	32.19	610218	31.24	I am policyholder
2	5331	59.71	1186525	60.75	Spouse or partner
3	69	0.77	14546	0.74	Child
4	137	1.53	28503	1.46	Other family mem
5	11	0.12	2066	0.11	Friend
6	401	4.49	88410	4.53	Someone else

C06111 - How related to child					
	Unweig	hted	Weigh	ted	
Value	Count	Percent	Count	Percent	Formatted Value
	76	0.85	17350	0.89	No response
1	8578	96.08	1877655	96.13	Mother or father
2	134	1.50	28852	1.48	Grandparent
3	19	0.21	3859	0.20	Aunt or uncle
4	4	0.04	958	0.05	Oldr brthr/sistr
5	23	0.26	5075	0.26	Other relative
6	94	1.05	19420	0.99	Legal guardian

ONTIME - On time indicator					
	Unweighted Weighted				
Value	Count	Percent	Count	Percent	Formatted Value
YES	8928	100.00	1953169	100.00	YES

10/12/06 138

FLAG_FIN - Final Disposition					
Unweighted Weighted					
Value	Count	Percent	Count	Percent	Formatted Value
1	8928	100.00	1953169	100.00	1

DUPFLAG - Multiple Response Indicator							
Value	Count	Percent	Count	Percent	Formatted Value		
NO	8892	99.60	1946142	99.64	NO		
YES	36	0.40	7028	0.36	YES		

WEB - Web/mail-out survey i	indicator				
	Unweig	hted	Weigh	ted	
Value	Count	Percent	Count	Percent	Formatted Value
	7.405	00.47	4000004	20.04	
0	7425	83.17	1633031	83.61	mail-out survey
1	1503	16.83	320139	16.39	web survey

N1A - Coding Scheme Note 1	4				
	Unweig	hted	Weigh	ted	
Value	Count	Percent	Count	Percent	Formatted Value
1	564	6.32	124257	6.36	1
2	8364	93.68	1828912	93.64	2

N1 - Coding Scheme Note 1					
	Unweig	hted	Weigh	ted	
Value	Count	Percent	Count	Percent	Formatted Value
1	6138	68.75	1352505	69.25	1
2	2	0.02	441	0.02	2
3	198	2.22	43494	2.23	3
4	172	1.93	37187	1.90	4
5	2318	25.96	498363	25.52	5
6	61	0.68	13255	0.68	6
7	12	0.13	2314	0.12	7
8	27	0.30	5611	0.29	8

N2 -	
Coding Scheme Note:	2

	Unweig	Unweighted		ted	
Value	Count	Percent	Count	Percent	Formatted Value
1	2504	28.05	538305	27.56	1
2	969	10.85	210533	10.78	2
3	1238	13.87	263195	13.48	3
4	4196	47.00	936671	47.96	4
5	21	0.24	4465	0.23	5

N3 -			
Coding	Scheme	Note	3

	Unweig	Unweighted		ted	
Value	Count	Percent	Count	Percent	Formatted Value
1	2281	25.55	508085	26.01	1
2	309	3.46	67689	3.47	2
3	6298	70.54	1368677	70.07	3
4	40	0.45	8718	0.45	4

N4 -Coding Scheme Note 4

	Unweig	Unweighted		ted	
Value	Count	Percent	Count	Percent	Formatted Value
1	14	0.16	3185	0.16	1
2	24	0.27	4848	0.25	2
3	5162	57.82	1175063	60.16	3
4	3414	38.24	704544	36.07	4
5	160	1.79	34485	1.77	5
6	89	1.00	17676	0.90	6
7	65	0.73	13368	0.68	7

N5 - Coding Scheme		
Coding Scheme	Note	5

County Scheme Note 5					
	Unweig	Unweighted		ted	
Value	Count	Percent	Count	Percent	Formatted Value
1	2681	30.03	593186	30.37	1
2	34	0.38	7296	0.37	2
3	171	1.92	37438	1.92	3
4	6032	67.56	1313067	67.23	4
5	10	0.11	2182	0.11	5

N6 - Coding Scheme Note 6	6				
	Unweig	hted	Weigh	ted	
Value	Count	Percent	Count	Percent	Formatted Value
1	2498	27.98	551308	28.23	1
2	12	0.13	2544	0.13	2
3	116	1.30	24794	1.27	3
4	6288	70.43	1371393	70.21	4
5	14	0.16	3131	0.16	5

N7 - Coding Scheme Note 7							
	Unweig	hted	Weigh	ted			
Value	Count	Percent	Count	Percent	Formatted Value		
1	4989	55.88	1102058	56.42	1		
2	29	0.32	6368	0.33	2		
3	93	1.04	20541	1.05	3		
4	3790	42.45	818303	41.90	4		
5	27	0.30	5899	0.30	5		

N8 - Coding scheme Note 8	8				
	Unweig	hted	Weigh	ted	
Value	Count	Percent	Count	Percent	Formatted Value
1	3914	43.84	865363	44.31	1
2	14	0.16	2972	0.15	2
3	164	1.84	36245	1.86	3
4	4814	53.92	1043951	53.45	4
5	22	0.25	4639	0.24	5

N9 - Coding scheme Note 9)				
	Unweig	hted	Weigh	ited	
Value	Count	Percent	Count	Percent	Formatted Value
1	6823	76.42	1499898	76.79	1
2	14	0.16	3224	0.17	2
3	112	1.25	24462	1.25	3
4	1953	21.88	420086	21.51	4
5	26	0.29	5498	0.28	5

10/12/06 141

N10 - Coding Scheme Note	÷ 10				
	Unweig	hted	Weigh	ted	
Value	Count	Percent	Count	Percent	Formatted Value
1	952	10.66	199797	10.23	1
2	32	0.36	6885	0.35	2
3	7940	88.93	1745726	89.38	3
5	4	0.04	762	0.04	5

N11 - Coding Scheme Note	11				
	Unweig	hted	Weigh	ted	
Value	Count	Percent	Count	Percent	Formatted Value
1	952	10.66	199797	10.23	1
2	4728	52.96	1047324	53.62	2
4	244	2.73	53171	2.72	4
5	2950	33.04	641058	32.82	5
6	54	0.60	11819	0.61	6

N12 - Coding Scheme Note	12				
	Unweig	hted	Weigh	ted	
Value	Count	Percent	Count	Percent	Formatted Value
1	952	10.66	199797	10.23	1
2	1640	18.37	377982	19.35	2
4	540	6.05	119724	6.13	4
5	5735	64.24	1242486	63.61	5
6	61	0.68	13181	0.67	6

N13 - Coding Scheme Note	: 13				
	Unweig	hted	Weigh	ted	
Value	Count	Percent	Count	Percent	Formatted Value
1	952	10.66	199797	10.23	1
2	5723	64.10	1249515	63.97	2
4	78	0.87	17090	0.88	4
5	2087	23.38	467901	23.96	5
6	88	0.99	18866	0.97	6

N14 -			
Coding	Scheme	Note	14

	Unweig	hted	Weigh	ted	
Value	Count	Percent	Count	Percent	Formatted Value
1	952	10.66	199797	10.23	1
2	3931	44.03	870112	44.55	2
3	381	4.27	82583	4.23	3
4	3594	40.26	784955	40.19	4
5	70	0.78	15722	0.80	5

N15 -			
Coding	Scheme	Note	15

	Unweig	hted	Weigh	ted	
Value	Count	Percent	Count	Percent	Formatted Value
1	952	10.66	199797	10.23	1
2	3700	41.44	815580	41.76	2
3	87	0.97	18487	0.95	3
4	4110	46.03	901615	46.16	4
5	79	0.88	17690	0.91	5

N16 -			
N16 - Codina S	Scheme	Note	16

	Unweig	Unweighted		ted	
Value	Count	Percent	Count	Percent	Formatted Value
1	579	6.49	127724	6.54	1
2	6069	67.98	1323221	67.75	2
3	4	0.04	887	0.05	3
4	175	1.96	37558	1.92	4
5	2068	23.16	456262	23.36	5
6	1	0.01	238	0.01	6
7	7	0.08	1530	0.08	7
8	1	0.01	236	0.01	8
9	24	0.27	5513	0.28	9

N17 -			
Coding	Scheme	Note	17

	Unweig	hted	Weigh	ted	
Value	Count	Percent	Count	Percent	Formatted Value
1	151	1.69	33554	1.72	1
2	318	3.56	69767	3.57	2
3	9	0.10	2052	0.11	3
4	8399	94.07	1836795	94.04	4
5	18	0.20	3547	0.18	5
6	33	0.37	7454	0.38	6

Unwei	ighted	
Count	Percent	Co
	_	Unweighted

	Unweigl	hted	Weigh	ted	
Value	Count	Percent	Count	Percent	Formatted Value
1	300	3.36	65729	3.37	1
2	355	3.98	76906	3.94	2
3	14	0.16	2977	0.15	3
4	8229	92.17	1800852	92.20	4
5	1	0.01	217	0.01	5
6	29	0.32	6488	0.33	6

19 - oding Scheme Note	e 19				
	Unweighted Weighted				
Value	Count	Percent	Count	Percent	Formatted Value
1	427	4.78	93448	4.78	1
2	507	5.68	113404	5.81	2
3	7	0.08	1458	0.07	3
4	7948	89.02	1736336	88.90	4
5	7	0.08	1562	0.08	5
6	32	0.36	6961	0.36	6

N20 - Coding Scheme Note	2 20				
	Unweigh	nted	Weigh	ted	
Value	Count	Percent	Count	Percent	Formatted Value
1	2456	27.51	541146	27.71	1
2	130	1.46	28230	1.45	2
3	6300	70.56	1374296	70.36	3
4	42	0.47	9498	0.49	4

N21 - Coding Scheme Note	21				
	Unweig	hted	Weigh	ted	
Value	Count	Percent	Count	Percent	Formatted Value
1	2479	27.77	547424	28.03	1
2	15	0.17	3482	0.18	2
3	118	1.32	26291	1.35	3
4	6276	70.30	1367240	70.00	4

0.45

0.45

N22 - Coding Scheme Note	22				
	Unweig	hted	Weigh	ted	
Value	Count	Percent	Count	Percent	Formatted Value
1	2139	23.96	480969	24.63	1
2	6	0.07	1305	0.07	2
3	114	1.28	25241	1.29	3
4	6631	74.27	1437476	73.60	4
5	38	0.43	8179	0.42	5

N23 - Coding Scheme Note 2	3				
	Unweig	hted	Weigh	ted	
Value	Count	Percent	Count	Percent	Formatted Value
1	2414	27.04	527543	27.01	1
2	10	0.11	2074	0.11	2
3	211	2.36	46339	2.37	3
4	6255	70.06	1368857	70.08	4
5	38	0.43	8357	0.43	5

N24 - Coding Scheme Note	24				
	Unweig	hted	Weigh	ted	
Value	Count	Percent	Count	Percent	Formatted Value
1	1098	12.30	250544	12.83	1
2	5280	59.14	1155932	59.18	2
3	12	0.13	2451	0.13	3
4	2516	28.18	539390	27.62	4
6	22	0.25	4852	0.25	6

10/12/06

N25 -		
Coding	Scheme	Note 25

5 7

	Unweig	hted	Weigh	ted	
Value	Count	Percent	Count	Percent	Formatted Value
1	2322	26.01	514698	26.35	1
2	391	4.38	85036	4.35	2
3	5	0.06	1231	0.06	3
4	34	0.38	7601	0.39	4
5	6153	68.92	1339364	68.57	5
7	23	0.26	5238	0.27	7

N26 - Coding Scheme Note 26								
	Unweig	hted	Weigh	ted				
Value	Count	Percent	Count	Percent	Formatted Value			
1	1055	11.82	236501	12.11	1			
2	74	0.83	16201	0.83	2			
3	5	0.06	946	0.05	3			
4	17	0.19	3503	0.18	4			

1689237

6781

5 7

86.49

0.35

86.77

0.34

7747

30

N27 - Coding Scheme Note 27							
	Unweig	hted	Weigh	ted			
Value	Count	Percent	Count	Percent	Formatted Value		
1	579	6.49	128543	6.58	1		
2	38	0.43	7835	0.40	2		
4	19	0.21	3970	0.20	4		
5	8249	92.39	1803032	92.31	5		
6	6	0.07	1366	0.07	6		
7	37	0.41	8424	0.43	7		

N28 -			
Coding	Scheme	Note	28

	Unweig	Unweighted		ed			
Value	Count	Percent	Count	Percent	Formatted Value		
1	400	4.48	88808	4.55	1		
2	174	1.95	38413	1.97	2		
3	4	0.04	851	0.04	3		
4	8	0.09	1762	0.09	4		
5	8302	92.99	1814326	92.89	5		
7	40	0.45	9009	0.46	7		

N29 -			
Coding	Scheme	Note	29

	Unweig	hted	Weighted		
Value	Count	Percent	Count	Percent	Formatted Value
1	863	9.67	190708	9.76	1
2	7895	88.43	1724991	88.32	2
3	133	1.49	29199	1.49	3
4	37	0.41	8272	0.42	4

N30 -	
-------	--

Coding Scheme Note 30							
	Unweighted		Unweighted Weighted		Weighted		
Value	Count	Percent	Count	Percent	Formatted Value		
1	8788	98.43	1921654	98.39	1		
2	58	0.65	13017	0.67	2		
3	82	0.92	18498	0.95	3		

N31 -

Coding Scheme Note 31

	Unweighted		Weighted		
Value	Count	Percent	Count	Percent	Formatted Value
1	58	0.65	13017	0.67	1
2	792	8.87	175300	8.98	2
3	7800	87.37	1704520	87.27	3
4	278	3.11	60332	3.09	4

10/12/06 147 MISS_1 -

Count of: Violates Skip Pattern

Count or. Violates on	•	Unweighted Weighted			
Value	Count	Percent	Count	Percent	Formatted Value
0	8928	100.00	1953169	100.00	0 times

MISS_4 -

Count of: Incomplete grid error

	Unweighted Weighted		Unweigh		Weighted		
Value	Count	Percent	Count	Percent	Formatted Value		
_							
0	8928	100.00	1953169	100.00	0 times		

MISS_5 -

Count of: Don't know or not sure

	Unweighted Weighted				
Value	Count	Percent	Count	Percent	Formatted Value
0	7668	85.89	1681755	86.10	0 times
1	1213	13.59	262309	13.43	1 time
2	46	0.52	8971	0.46	2 times
3	1	0.01	134	0.01	3 times

MISS_6 -
MISS_6 - Count of: Not applicable - valid skip

	Unweighted		Weigh	ted	
Value	Count	Percent	Count	Percent	Formatted Value
0	2072	23.21	454814	23.29	0 times
1	2743	30.72	607709	31.11	1 time
2	2710	30.35	598727	30.65	2 times
3	829	9.29	170368	8.72	3 times
4	231	2.59	48874	2.50	4 times
5	111	1.24	23951	1.23	5 times
6	40	0.45	8407	0.43	6 times
7	27	0.30	5992	0.31	7 times
8	20	0.22	4206	0.22	8 times
9	21	0.24	4379	0.22	9 times
10	13	0.15	2513	0.13	10 times
11	15	0.17	3434	0.18	11 times
12	22	0.25	4547	0.23	12 times
13	23	0.26	4974	0.25	13 times
14	16	0.18	3207	0.16	14 times
15	13	0.15	2930	0.15	15 times
16	7	0.08	1210	0.06	16 times
17	4	0.04	996	0.05	17 times
18	2	0.02	356	0.02	18 times
19	2	0.02	435	0.02	19 times
20	1	0.01	221	0.01	20 times
21	1	0.01	81	0.00	21 times
23	2	0.02	361	0.02	23 times
24	1	0.01	227	0.01	24 times
25	1	0.01	81	0.00	25 times
27	1	0.01	170	0.01	27 times

MISS_7 -Count of: Out-of-range error

	Unweighted		Weighted		
Value	Count	Percent	Count	Percent	Formatted Value
0	8916	99.87	1950792	99.88	0 times
1	12	0.13	2378	0.12	1 time

-	
	MISS_8 -
	Count of: Multiple response error

Count of Multiple respo	Unweighted Weighted				
Value	Count	Percent	Count	Percent	Formatted Value
0	8928	100.00	1953169	100.00	0 times

MISS_9 -Count of: No response - invalid skip

Count of: No response - Invalid Skip								
	Unweigh	ted	Weighte	ed				
Value	Count	Percent	Count	Percent	Formatted Value			
0	3	0.03	581	0.03	0 times			
1	5	0.06	1075	0.06	1 time			
2	3	0.03	585	0.03	2 times			
3	5	0.06	1148	0.06	3 times			
4	9	0.10	1927	0.10	4 times			
5	11	0.12	2480	0.13	5 times			
6	11	0.12	2426	0.12	6 times			
7	8	0.09	1855	0.09	7 times			
8	14	0.16	3254	0.17	8 times			
9	21	0.24	5053	0.26	9 times			
10	35	0.39	8159	0.42	10 times			
11	41	0.46	8834	0.45	11 times			
12	53	0.59	12146	0.62	12 times			
13	72	0.81	16262	0.83	13 times			
14	86	0.96	18813	0.96	14 times			
15	84	0.94	19043	0.97	15 times			
16	93	1.04	21501	1.10	16 times			
17	111	1.24	24921	1.28	17 times			
18	139	1.56	30001	1.54	18 times			
19	136	1.52	29806	1.53	19 times			
20	165	1.85	36791	1.88	20 times			
21	171	1.92	38740	1.98	21 times			
22	191	2.14	43332	2.22	22 times			
23	221	2.48	48933	2.51	23 times			
24	224	2.51	51035	2.61	24 times			
25	307	3.44	68812	3.52	25 times			
26	315	3.53	71074	3.64	26 times			
27	314	3.52	71173	3.64	27 times			
28	353	3.95	79412	4.07	28 times			
29	386	4.32	85635	4.38	29 times			
30	447	5.01	98429	5.04	30 times			
31	439	4.92	94759	4.85	31 times			
32	444	4.97	97470	4.99	32 times			
33	482	5.40	105335	5.39	33 times			
34	456	5.11	98298	5.03	34 times			
35	443	4.96	95996 88074	4.91	35 times			
36 37	408 349	4.57 3.91	88974 73611	4.56 3.77	36 times			
38			73611 57471	3.77	37 times			
38	268 231	3.00 2.59	57471 50139	2.94	38 times			
40 102	231 1374	2.59 15.39	287883	2.57 14.74	39 times 40 or more times			
40 102	1374	15.39	201003	14.74	40 of more times			

MISS_TOT -Total number of missing responses

	Unweig	hted	Weigh	ted	
Value	Count	Percent	Count	Percent	Formatted Value
valuo	Count	1 0100111	Jount	1 0100111	1 Official Tura
0	4	0.04	474	0.04	O time a c
2	1	0.01	174	0.01	2 times
3	5	0.06	1105	0.06	3 times
4	2	0.02	416	0.02	4 times
5	6	0.07	1333	0.07	5 times
6	7	0.08	1522	0.08	6 times
7	9	0.10	2212	0.11	7 times
8	13	0.15	2828	0.14	8 times
9	11	0.12	2466	0.13	9 times
10	23	0.26	5581	0.29	10 times
11	22	0.25	4945	0.25	11 times
12	44	0.49	9694	0.50	12 times
13	65	0.73	14459	0.74	13 times
14	61	0.68	14287	0.73	14 times
15	77	0.86	17498	0.90	15 times
16	82	0.92	18781	0.96	16 times
17	87	0.97	19249	0.99	17 times
18	104	1.16	23106	1.18	18 times
19	113	1.27	25719	1.32	19 times
20	144	1.61	30921	1.58	20 times
21	144	1.61	32576	1.67	21 times
22	171	1.92	38288	1.96	22 times
23	183	2.05	41628	2.13	23 times
24	194	2.17	44148	2.26	24 times
25	247	2.77	55055	2.82	25 times
26	254	2.84	56434	2.89	26 times
27	305	3.42	68240	3.49	27 times
28	310	3.47	69928	3.58	28 times
29	373	4.18	85980	4.40	29 times
30	335	3.75	73584	3.77	30 times
31	389	4.36	85283	4.37	31 times
32	429	4.81	93175	4.77	32 times
33	451	5.05	98596	5.05	33 times
34	441	4.94	97827	5.01	34 times
35	482	5.40	105386	5.40	35 times
36	435	4.87	94656	4.85	36 times
37	405	4.54	87351	4.47	37 times
38	344	3.85	74004	3.79	38 times
39	294	3.29	63040	3.23	39 times
40 103	1866	20.90	391695	20.05	40 or more times

CONUS -		
CONUS -	CONUS/OCONUS	Indicator

	Unweighted		Weighted		
Value	Count	Percent	Count	Percent	Formatted Value
0	1050	11.76	134925	6.91	Not in CONUS
1	7878	88.24	1818244	93.09	In CONUS

XENRLLMT - Enrollment in TRICARE Prime							
	Unweig	hted	Weigh	ted			
Value	Count	Percent	Count	Percent	Formatted Value		
1	6195	69.39	1416516	72.52	Enrolled		
2	2733	30.61	536653	27.48	Not enrolled		

XENR_PCM - Enrollment by PCM type					
	Unweig	hted	Weigh	ted	
Value	Count	Percent	Count	Percent	Formatted Value
1	4377	49.03	974045	49.87	Enrolled - Mil PCM
2	1818	20.36	442471	22.65	Enrolled - Civ PCM
3	2733	30.61	536653	27.48	Not Enrolled

XINS_COV - Insurance Coverage					
	Unweig	hted	Weigh	ted	
Value	Count	Percent	Count	Percent	Formatted Value
	539	6.04	112158	5.74	Missing/Unknown
1	5946	66.60	1347391	68.98	Prime
2	1153	12.91	228269	11.69	Standard/Extra
3	1290	14.45	265352	13.59	Other Insurance

XBNFGRP - Constructed Beneficiary Group							
	Unweighted Weighted						
Value	Count	Percent	Count	Percent	Formatted Value		
2	5783	64.77	1272612	65.16	Family of Active		
3	3145	35.23	680557	34.84	Ret/Surv/Fam <65		

XBMIPCT -Body Mass Index Percentile

Body Mass Index Per	Body Mass Index Percentile								
	Unweigh	nted	Weigh	ted					
Value	Count	Percent	Count	Percent	Formatted Value				
	1416	15.86	316761	16.22					
0	472	5.29	104077	5.33	0				
1	102	1.14	22278	1.14	1				
2	54	0.60	12021	0.62	2				
3	68	0.76	14644	0.75	3				
4	47	0.53	10638	0.54	4				
5	55	0.62	11738	0.60	5				
6	40	0.45	8794	0.45	6				
7	61	0.68	13427	0.69	7				
8	42	0.47	9272	0.47	8				
9	48	0.54	10132	0.52	9				
10	42	0.47	9705	0.50	10				
11	35	0.39	7685	0.39	11				
12	50	0.56	10944	0.56	12				
13	38	0.43	8266	0.42	13				
14	41	0.46	8454	0.43	14				
15	43	0.48	9676	0.50	15				
16	51	0.57	10857	0.56	16				
17	47	0.53	10328	0.53	17				
18	29	0.32	6006	0.31	18				
19	45	0.50	9698	0.50	19				
20	41	0.46	8523	0.44	20				
21	46	0.52	10004	0.51	21				
22	46	0.52	10096	0.52	22				
23	46	0.52	9890	0.51	23				
24	49	0.55	10940	0.56	24				
25	27	0.30	6001	0.31	25				
26	27	0.30	5946	0.30	26				
27	43	0.48	10049	0.51	27				
28	48	0.54	10345	0.53	28				
29	55	0.62	11937	0.61	29				
30	46	0.52	9684	0.50	30				
31	45	0.50	10204	0.52	31				
32	40	0.45	8765	0.45	32				
33	50	0.56	10797	0.55	33				
34	35	0.39	7230	0.37	34				
35	50	0.56	10519	0.54	35				
36	41	0.46	8805	0.45	36				
37	72	0.40	15138	0.43	37				
38	32	0.36	7062	0.76	38				
39	34	0.38	7143	0.30	39				
40	61	0.68	13469	0.69	40				
41	55	0.62	11991	0.69	41				
42	42	0.62	9548	0.49	42				
43	42 57	0.47	12694	0.49	42				
43	57 62	0.64	13327	0.65	43 44				
44	62 68	0.69	14847	0.68	44 45				
45 46									
46	50 46	0.56	10911	0.56 0.52	46 47				
II	46 51	0.52	10123						
48	51	0.57	10745	0.55	48				

49	51	0.57	10711	0.55	49
50	64	0.72	14672	0.75	50
51	38	0.43	7728	0.40	51
52	71	0.80	16541	0.85	52
53	61	0.68	13098	0.67	53
54	40	0.45	8569	0.44	54
55	53	0.59	11163	0.57	55
56	49	0.55	10697	0.55	56
57	81	0.91	17511	0.90	57
58	47	0.53	10328	0.53	58
59	53	0.59	11932	0.55	59
60	67	0.39	14801	0.76	60
61	66 50	0.74	14568	0.75	61
62	59	0.66	12094	0.62	62
63	83	0.93	17915	0.92	63
64	62	0.69	13102	0.67	64
65	66	0.74	14466	0.74	65
66	81	0.91	18249	0.93	66
67	75	0.84	16536	0.85	67
68	53	0.59	11524	0.59	68
69	86	0.96	17947	0.92	69
70	64	0.72	13574	0.69	70
71	84	0.94	18485	0.95	71
72	80	0.90	17883	0.92	72
73	71	0.80	15366	0.79	73
74	73	0.82	15376	0.79	74
75	70	0.78	14827	0.76	75
76	58	0.65	12000	0.61	76
77	98	1.10	21259	1.09	77
78	67	0.75	14639	0.75	78
79	98	1.10	21414	1.10	79
80	58	0.65	12688	0.65	80
81	94	1.05	20869	1.07	81
82	92	1.03	19821	1.01	82
83	105	1.03	22454	1.15	83
84	74	0.83	15879	0.81	84
85 86	61	0.68	13146	0.67	85
86	103	1.15	22244	1.14	86
87	102	1.14	22557	1.15	87
88	111	1.24	24638	1.26	88
89	119	1.33	25972	1.33	89
90	74	0.83	16438	0.84	90
91	135	1.51	29372	1.50	91
92	108	1.21	24227	1.24	92
93	143	1.60	30488	1.56	93
94	114	1.28	24794	1.27	94
95	116	1.30	25999	1.33	95
96	168	1.88	37593	1.92	96
97	180	2.02	39000	2.00	97
98	208	2.33	45993	2.35	98
99	267	2.99	57412	2.94	99
100	236	2.64	50477	2.58	100

XBMICAT -		
Body Mass	Index	Category

	Unweig	ghted Weight		ted	
Value	Count	Percent	Count	Percent	Formatted Value
	2217	24.83	493585	25.27	Missing
1	427	4.78	93257	4.77	Underweight
2	4289	48.04	931114	47.67	Normal Weight
3	1014	11.36	221052	11.32	At-risk
4	981	10.99	214162	10.96	Overweight

XTNEXREG - TNEX Region					
	Unweig	hted	Weigh	ted	
Value	Count	Percent	Count	Percent	Formatted Value
	8	0.09	994	0.05	Missing Data
1	2809	31.46	649559	33.26	North
2	2445	27.39	588195	30.11	South
3	2624	29.39	580490	29.72	West
4	1042	11.67	133931	6.86	Overseas

KMILOFFC - Office wait of more than 15 minutes-Mil								
	Unweighted Weighted							
Value	Count	Percent	Count	Percent	Formatted Value			
	5280	59.14	1143929	58.57	Missing/Unknown/NA			
1	1493	16.72	332389	17.02	Yes			
2	2155	24.14	476851	24.41	No			

KCIVOFFC - Office wait of more than 15 minutes-Civ								
	Unweig							
Value	Count	Percent	Count	Percent	Formatted Value			
	4827	54.07	1057466	54.14	Missing/Unknown/NA			
1	1553	17.39	339366	17.38	Yes			
2	2548	28.54	556338	28.48	No			

2415

2

KBGPRB1 - Big problem getting referrals to spclst							
	Unweigh						
Value	Count	Percent	Count	Percent	Formatted Value		
	6133	68.69	1334908	68.35	Missing/Unknown/NA		
1	380	4.26	85149	4.36	Yes		

533113

27.29

No

27.05

KBGPRB2 - Big problem getting necessary care								
	Unweig							
Value	Count	Percent	Count	Percent	Formatted Value			
	4017	44.99	866554	44.37	Missing/Unknown/NA			
1	268	3.00	60858	3.12	Yes			
2	4643	52.00	1025758	52.52	No			

KMILOP - Outpatient visits to military facility							
	Unweig	hted	Weigh	ted			
Value	Count	Percent	Count	Percent	Formatted Value		
	17	0.19	3665	0.19	No response		
1	5219	58.46	1131063	57.91	None		
2	653	7.31	144516	7.40	1 time		
3	955	10.70	205886	10.54	2 times		
4	758	8.49	169329	8.67	3 times		
5	577	6.46	129076	6.61	4 times		
6	619	6.93	139820	7.16	5-9 times		
7	130	1.46	29816	1.53	10 or more times		

KCIVOP - Outpatient visits to c	ivilian facility				
	Unweig	hted	Weigh	ted	
Value	Count	Percent	Count	Percent	Formatted Value
	19	0.21	3971	0.20	No response
1	4769	53.42	1044727	53.49	None
2	609	6.82	132173	6.77	1 time
3	894	10.01	195266	10.00	2 times
4	807	9.04	175080	8.96	3 times
5	654	7.33	144420	7.39	4 times
6	919	10.29	201093	10.30	5-9 times
7	257	2.88	56439	2.89	10 or more times

KCIVINS -Beneficiary covered by civilian insurance

	Unweigl	nted	Weighted		
Value	Count	Percent	Count	Percent	Formatted Value
1	1581	17.71	325478	16.66	Yes
2	7347	82.29	1627691	83.34	No

BWT -

BWT - Basic Sampling Weight

	Unweighted		Weigh	ted	
Value	Count	Percent	Count	Percent	Formatted Value
20.303 29.925	869	9.73	104219	5.34	Minimum to 10th
					Percentile
34.703 46.346	1499	16.79	259723	13.30	>10th to 25th Percentile
47.074 69.141	6560	73.48	1589228	81.37	>25th to 100th
					Percentile

ADJWT -

ADJWT - Adjusted Weight

	Unweig	hted	Weigh	ted	
Value	Count	Percent	Count	Percent	Formatted Value
80.198 140.274	1011	11.32	116712	5.98	Minimum to 10th
					Percentile
158.268 181.781	1103	12.35	190938	9.78	>10th to 25th Percentile
185.500 235.616	2785	31.19	613682	31.42	>25th to 50th Percentile
236.570 248.765	1734	19.42	415564	21.28	>50th to 75th Percentile
250.694 276.784	1828	20.47	478886	24.52	>75th to 90th Percentile
297.558	467	5.23	137388	7.03	>90th to 100th
					Percentile

POP - DEERS population by CELLNAME for weights

	Unweig	hted	Weigh	ted	
Value	Count	Percent	Count	Percent	Formatted Value
30429	324	3.63	30196	1.55	30429
34594	233	2.61	33521	1.72	34594
38031	199	2.23	36460	1.87	38031
49173	265	2.97	47696	2.44	49173
51903	288	3.23	50872	2.60	51903
52227	320	3.58	52048	2.66	52227
52870	406	4.55	52681	2.70	52870
58555	276	3.09	57219	2.93	58555
59885	307	3.44	59351	3.04	59885
66575	280	3.14	66140	3.39	66575
78033	334	3.74	76043	3.89	78033
85612	354	3.97	85202	4.36	85612
110118	479	5.37	109980	5.63	110118
118993	527	5.90	118416	6.06	118993
124591	554	6.21	123944	6.35	124591
140583	503	5.63	139181	7.13	140583
153831	599	6.71	151969	7.78	153831
164179	627	7.02	162251	8.31	164179
165756	690	7.73	164516	8.42	165756
166827	633	7.09	165251	8.46	166827
171323	730	8.18	170232	8.72	171323

WRW	/T -
Final	Weight

i iliai vveigiit					
	Unweig	hted	Weigh	ted	
Value	Count	Percent	Count	Percent	Formatted Value
75.091 136.604	903	10.11	101240	5.18	Minimum to 10th
					Percentile
137.585 193.365	1530	17.14	267522	13.70	>10th to 25th Percentile
194.781 232.970	2145	24.03	475441	24.34	>25th to 50th Percentile
234.047 247.107	2159	24.18	516130	26.43	>50th to 75th Percentile
248.030 272.134	1589	17.80	418129	21.41	>75th to 90th Percentile
273.079 327.003	602	6.74	174708	8.94	>90th to 100th
					Percentile

WRWT1 -Replicated/JackKnife Weight 1

	Unweig	hted	Weigh	ted	
Value	Count	Percent	Count	Percent	Formatted Value
0.000 141.562	1054	11.81	136545	6.99	Minimum to 10th
					Percentile
142.052 187.470	1189	13.32	202284	10.36	>10th to 25th Percentile
187.821 238.393	2905	32.54	641557	32.85	>25th to 50th Percentile
239.552 251.425	1528	17.11	366052	18.74	>50th to 75th Percentile
252.854 275.423	1663	18.63	435878	22.32	>75th to 90th Percentile
276.233 337.233	589	6.60	170853	8.75	>90th to 100th
					Percentile

WRWT2 -Replicated/JackKnife Weight 2

	Unweig	hted	Weigh	ted	
Value	Count	Percent	Count	Percent	Formatted Value
0.000 138.310	1034	11.58	131716	6.74	Minimum to 10th
					Percentile
139.507 189.005	1198	13.42	203881	10.44	>10th to 25th Percentile
189.664 236.558	2345	26.27	510002	26.11	>25th to 50th Percentile
237.681 251.248	2174	24.35	518941	26.57	>50th to 75th Percentile
252.085 275.523	1580	17.70	415428	21.27	>75th to 90th Percentile
276.102 334.361	597	6.69	173203	8.87	>90th to 100th
					Percentile

I	WRWT3 -		
I	WRWT3 - Replicated/JackKnife	Weight:	3

	Unweig	hted	Weighted			
Value	Count	Percent	Count	Percent	Formatted Value	
0.000 140.249	1046	11.72	134250	6.87	Minimum to 10th	
					Percentile	
141.837 187.616	1186	13.28	201821	10.33	>10th to 25th Percentile	
188.598 236.104	2317	25.95	503124	25.76	>25th to 50th Percentile	
236.775 251.471	2227	24.94	531672	27.22	>50th to 75th Percentile	
251.534 275.162	1557	17.44	409695	20.98	>75th to 90th Percentile	
276.056 332.057	595	6.66	172607	8.84	>90th to 100th	
					Percentile	

WRWT4 -Replicated/JackKnife Weight 4

	Unweigh	nted	Weigh	ted	
Value	Count	Percent	Count	Percent	Formatted Value
0.000 139.496	1045	11.70	133964	6.86	Minimum to 10th
					Percentile
140.556 188.755	1187	13.30	201985	10.34	>10th to 25th Percentile
190.106 236.400	2325	26.04	505100	25.86	>25th to 50th Percentile
236.449 251.383	2139	23.96	510116	26.12	>50th to 75th Percentile
251.541 275.399	1642	18.39	430816	22.06	>75th to 90th Percentile
277.676 335.188	590	6.61	171189	8.76	>90th to 100th
					Percentile

WRWT5 -Replicated/JackKnife Weight 5

	Unweig	hted	Weigh	ted	
Value	Count	Percent	Count	Percent	Formatted Value
0.000 137.147	1039	11.64	132890	6.80	Minimum to 10th
					Percentile
137.879 191.474	1196	13.40	203327	10.41	>10th to 25th Percentile
192.458 236.808	2426	27.17	528831	27.08	>25th to 50th Percentile
237.775 251.122	1953	21.88	465791	23.85	>50th to 75th Percentile
251.588 275.797	1721	19.28	450248	23.05	>75th to 90th Percentile
277.283 332.562	593	6.64	172082	8.81	>90th to 100th
					Percentile

WRWT6 -	
WRWT6 - Replicated/JackKnife Weight 6	ô

	Unweighted		Weigh	ted	
Value	Count	Percent	Count	Percent	Formatted Value
0.000 138.845	1037	11.62	131532	6.73	Minimum to 10th
					Percentile
141.027 189.286	1188	13.31	202267	10.36	>10th to 25th Percentile
189.763 237.441	2481	27.79	541659	27.73	>25th to 50th Percentile
237.949 252.142	1993	22.32	476246	24.38	>50th to 75th Percentile
252.656 275.800	1633	18.29	428495	21.94	>75th to 90th Percentile
276.692 327.681	596	6.68	172972	8.86	>90th to 100th
					Percentile

WRWT7 -Replicated/JackKnife Weight 7

Unweighted		Weigh	ted		
Value	Count	Percent	Count	Percent	Formatted Value
0.000 140.550	1024	11.47	128817	6.60	Minimum to 10th
					Percentile
141.569 191.370	1209	13.54	206224	10.56	>10th to 25th Percentile
192.209 235.910	2410	26.99	525744	26.92	>25th to 50th Percentile
237.091 250.206	1964	22.00	468308	23.98	>50th to 75th Percentile
250.705 276.533	1747	19.57	457189	23.41	>75th to 90th Percentile
277.755 329.023	574	6.43	166889	8.54	>90th to 100th
					Percentile

WRWT8 -Replicated/JackKnife Weight 8

Unweighted		Weigh	ted		
Value	Count	Percent	Count	Percent	Formatted Value
0.000 139.983	1026	11.49	129596	6.64	Minimum to 10th
					Percentile
140.677 189.094	1189	13.32	202365	10.36	>10th to 25th Percentile
190.779 236.459	2672	29.93	586581	30.03	>25th to 50th Percentile
236.788 249.428	1771	19.84	423309	21.67	>50th to 75th Percentile
249.623 276.957	1686	18.88	441795	22.62	>75th to 90th Percentile
277.746 336.292	584	6.54	169524	8.68	>90th to 100th
					Percentile

WRWT9 -		
WRWT9 - Replicated/JackKnife	Weight 9)

	Unweighted		Weighted		
Value	Count	Percent	Count	Percent	Formatted Value
0.000 138.781	1031	11.55	130645	6.69	Minimum to 10th
					Percentile
140.619 190.477	1163	13.03	197602	10.12	>10th to 25th Percentile
190.933 237.386	2794	31.29	614599	31.47	>25th to 50th Percentile
237.468 250.422	1693	18.96	404501	20.71	>50th to 75th Percentile
250.628 276.914	1652	18.50	433196	22.18	>75th to 90th Percentile
278.168 331.217	595	6.66	172627	8.84	>90th to 100th
					Percentile

WRWT10 -Replicated/JackKnife Weight 10

Unweighted			Weigh	ted	
Value	Count	Percent	Count	Percent	Formatted Value
Value	Count	1 Crodit	Count	i croent	1 Official Value
0.000 138.822	1040	11.65	132636	6.79	Minimum to 10th
0.000 .00.022	.0.0		.02000	00	Percentile
139.500 190.546	1192	13.35	202822	10.38	>10th to 25th Percentile
191.509 238.289	2512	28.14	549007	28.11	>25th to 50th Percentile
238.784 250.457	2014	22.56	481807	24.67	>50th to 75th Percentile
250.752 276.504	1577	17.66	414782	21.24	>75th to 90th Percentile
277.050 331.582	593	6.64	172116	8.81	>90th to 100th
					Percentile

WRWT11 -Replicated/JackKnife Weight 11

Unweighted		Weigh	ted		
Value	Count	Percent	Count	Percent	Formatted Value
0.000 138.569	1036	11.60	132323	6.77	Minimum to 10th
					Percentile
140.463 191.053	1213	13.59	206820	10.59	>10th to 25th Percentile
191.649 237.004	2315	25.93	504290	25.82	>25th to 50th Percentile
237.690 250.197	2051	22.97	487809	24.98	>50th to 75th Percentile
250.681 280.601	1812	20.30	475204	24.33	>75th to 90th Percentile
280.978 331.398	501	5.61	146723	7.51	>90th to 100th
					Percentile

I	WRWT12 -	
	WRWT12 - Replicated/JackKnife Weight 1:	2

	Unweighted		Unweighted Weighted		
Value	Count	Percent	Count	Percent	Formatted Value
0.000 138.387	1015	11.37	126805	6.49	Minimum to 10th
					Percentile
139.368 191.174	1245	13.94	212869	10.90	>10th to 25th Percentile
191.918 236.663	2286	25.60	498273	25.51	>25th to 50th Percentile
237.301 249.371	2014	22.56	479377	24.54	>50th to 75th Percentile
249.518 277.243	1776	19.89	463966	23.75	>75th to 90th Percentile
277.863 332.218	592	6.63	171879	8.80	>90th to 100th
					Percentile

WRWT13 -Replicated/JackKnife Weight 13

Unweighted		Weigh	ted		
Value	Count	Percent	Count	Percent	Formatted Value
0.000 139.206	1040	11.65	132573	6.79	Minimum to 10th
					Percentile
140.249 189.125	1186	13.28	201865	10.34	>10th to 25th Percentile
190.519 235.085	2318	25.96	503565	25.78	>25th to 50th Percentile
236.003 249.488	2136	23.92	509231	26.07	>50th to 75th Percentile
249.534 278.143	1678	18.79	440178	22.54	>75th to 90th Percentile
279.718 333.816	570	6.38	165759	8.49	>90th to 100th
					Percentile

WRWT14 -Replicated/JackKnife Weight 14

Unweighted		Weigh	ted		
Value	Count	Percent	Count	Percent	Formatted Value
0.000 139.995	1033	11.57	130580	6.69	Minimum to 10th
					Percentile
141.327 189.122	1185	13.27	201817	10.33	>10th to 25th Percentile
189.736 235.226	2411	27.00	525817	26.92	>25th to 50th Percentile
236.072 251.266	2071	23.20	493695	25.28	>50th to 75th Percentile
252.088 275.780	1634	18.30	428828	21.96	>75th to 90th Percentile
276.962 325.195	594	6.65	172432	8.83	>90th to 100th
					Percentile

WRWT15 -	
WRWT15 - Replicated/JackKnife Weight 1!	5

	Unweighted		Weighted		
Value	Count	Percent	Count	Percent	Formatted Value
0.000 136.794	1043	11.68	133519	6.84	Minimum to 10th
					Percentile
137.455 192.464	1203	13.47	205063	10.50	>10th to 25th Percentile
192.703 235.856	2402	26.90	523808	26.82	>25th to 50th Percentile
236.090 250.468	2048	22.94	488946	25.03	>50th to 75th Percentile
250.543 275.830	1641	18.38	430445	22.04	>75th to 90th Percentile
277.377 333.744	591	6.62	171388	8.77	>90th to 100th
					Percentile

WRWT16 -Replicated/JackKnife Weight 16

	Unweighted		Weighted		
Value	Count	Percent	Count	Percent	Formatted Value
0.000 138.252	1024	11.47	130130	6.66	Minimum to 10th
					Percentile
139.202 189.441	1204	13.49	204967	10.49	>10th to 25th Percentile
190.553 235.787	2321	26.00	504150	25.81	>25th to 50th Percentile
236.526 251.138	2235	25.03	533662	27.32	>50th to 75th Percentile
251.647 278.316	1554	17.41	409017	20.94	>75th to 90th Percentile
279.036 330.917	590	6.61	171244	8.77	>90th to 100th
					Percentile

WRWT17 -Replicated/JackKnife Weight 17

	Unweighted		Weighted		
Value	Count	Percent	Count	Percent	Formatted Value
0.000 139.990	1051	11.77	135911	6.96	Minimum to 10th Percentile
141.141 189.231	1185	13.27	201597	10.32	>10th to 25th Percentile
189.646 238.591	2443	27.36	532225	27.25	>25th to 50th Percentile
239.662 252.432	2022	22.65	482799	24.72	>50th to 75th Percentile
252.513 275.756	1635	18.31	428892	21.96	>75th to 90th Percentile
278.988 336.244	592	6.63	171746	8.79	>90th to 100th
					Percentile

I	WRWT18 -	
	WRWT18 - Replicated/JackKnife Weight 1	8

	Unweighted		Weighted		
Value	Count	Percent	Count	Percent	Formatted Value
0.000 139.858	1038	11.63	132745	6.80	Minimum to 10th
					Percentile
140.946 190.315	1193	13.36	203072	10.40	>10th to 25th Percentile
190.886 236.140	2409	26.98	524716	26.86	>25th to 50th Percentile
236.970 251.412	2144	24.01	512453	26.24	>50th to 75th Percentile
252.820 276.505	1556	17.43	409533	20.97	>75th to 90th Percentile
278.482 339.825	588	6.59	170650	8.74	>90th to 100th
					Percentile

WRWT19 -	
Replicated/JackKnife Weig	ht 19

	Unweigh	nted	Weight	ted	
Value	Count	Percent	Count	Percent	Formatted Value
0.000 139.178	1025	11.48	128927	6.60	Minimum to 10th
					Percentile
139.393 188.560	1191	13.34	202708	10.38	>10th to 25th Percentile
189.898 236.132	2419	27.09	527075	26.99	>25th to 50th Percentile
236.620 251.476	2109	23.62	503997	25.80	>50th to 75th Percentile
251.805 276.556	1587	17.78	417213	21.36	>75th to 90th Percentile
277.059 328.268	597	6.69	173249	8.87	>90th to 100th
					Percentile

WRWT20 -Replicated/JackKnife Weight 20

	Unweig	hted	Weigh	ted	
Value	Count	Percent	Count	Percent	Formatted Value
0.000 137.921	1034	11.58	131279	6.72	Minimum to 10th
					Percentile
138.458 190.001	1190	13.33	202576	10.37	>10th to 25th Percentile
190.891 237.301	2437	27.30	531922	27.23	>25th to 50th Percentile
237.882 249.642	2030	22.74	484037	24.78	>50th to 75th Percentile
250.830 275.571	1642	18.39	430690	22.05	>75th to 90th Percentile
277.047 332.953	595	6.66	172666	8.84	>90th to 100th
					Percentile

I	WRWT21 -	
	WRWT21 - Replicated/JackKnife Weight 2	12

•					
	Unweig	hted	Weigh	ted	
Value	Count	Percent	Count	Percent	Formatted Value
0.000 138.531	1045	11.70	134144	6.87	Minimum to 10th
					Percentile
139.063 188.287	1145	12.82	194193	9.94	>10th to 25th Percentile
188.871 238.564	2612	29.26	569992	29.18	>25th to 50th Percentile
239.073 251.450	1969	22.05	471270	24.13	>50th to 75th Percentile
251.532 276.081	1563	17.51	411221	21.05	>75th to 90th Percentile
276.618 333.645	594	6.65	172350	8.82	>90th to 100th
					Percentile

WRWT22 -Replicated/JackKnife Weight 22

	Unweig	hted	Weigh	ted	
Value	Count	Percent	Count	Percent	Formatted Value
0.000 140.953	1027	11.50	129697	6.64	Minimum to 10th
					Percentile
142.948 192.377	1214	13.60	207113	10.60	>10th to 25th Percentile
192.527 235.614	2301	25.77	500472	25.62	>25th to 50th Percentile
236.216 251.083	2143	24.00	510987	26.16	>50th to 75th Percentile
251.835 277.776	1672	18.73	438837	22.47	>75th to 90th Percentile
278.430 332.182	571	6.40	166063	8.50	>90th to 100th
					Percentile

WRWT23 -Replicated/JackKnife Weight 23

	Unweigl	hted	Weigh	ted	
Value	Count	Percent	Count	Percent	Formatted Value
0.000 137.783	1048	11.74	134585	6.89	Minimum to 10th
					Percentile
138.938 190.207	1185	13.27	201571	10.32	>10th to 25th Percentile
191.326 238.213	2324	26.03	505081	25.86	>25th to 50th Percentile
239.365 252.115	2112	23.66	503197	25.76	>50th to 75th Percentile
252.515 276.093	1663	18.63	435865	22.32	>75th to 90th Percentile
276.600 333.988	596	6.68	172871	8.85	>90th to 100th
					Percentile

WRWT24 -	
WRWT24 - Replicated/JackKnife Weight 2	4

	Unweig	hted	Weigh	ted	
Value	Count	Percent	Count	Percent	Formatted Value
0.000 138.023	1022	11.45	128712	6.59	Minimum to 10th
					Percentile
138.862 191.346	1214	13.60	206962	10.60	>10th to 25th Percentile
191.989 234.458	2303	25.80	500860	25.64	>25th to 50th Percentile
235.737 251.376	2206	24.71	526478	26.96	>50th to 75th Percentile
251.502 276.331	1586	17.76	416922	21.35	>75th to 90th Percentile
277.276 329.487	597	6.69	173236	8.87	>90th to 100th
					Percentile

WRWT25 -	
Replicated/JackKnife W	eight 25

	Unweigh	nted	Weigh	ted	
Value	Count	Percent	Count	Percent	Formatted Value
0.000 139.337	1035	11.59	131892	6.75	Minimum to 10th
					Percentile
141.130 189.099	1209	13.54	206083	10.55	>10th to 25th Percentile
189.773 235.140	2303	25.80	500659	25.63	>25th to 50th Percentile
235.821 250.370	2128	23.84	507476	25.98	>50th to 75th Percentile
250.583 274.476	1660	18.59	435025	22.27	>75th to 90th Percentile
277.669 332.463	593	6.64	172034	8.81	>90th to 100th
					Percentile

WRWT26 -	
Replicated/JackKnife Weight 26	

	Unweig	hted	Weigh	ted	
Value	Count	Percent	Count	Percent	Formatted Value
0.000 137.763	1039	11.64	132758	6.80	Minimum to 10th
					Percentile
139.383 190.288	1183	13.25	201429	10.31	>10th to 25th Percentile
190.625 236.719	2330	26.10	505723	25.89	>25th to 50th Percentile
237.110 252.431	2236	25.04	533982	27.34	>50th to 75th Percentile
252.599 279.160	1569	17.57	413209	21.16	>75th to 90th Percentile
282.355 332.956	571	6.40	166068	8.50	>90th to 100th
					Percentile

I	WRWT27 -		
	WRWT27 - Replicated/JackKnife	Weight	27

	Hawaia	htad	Wajah	4aal	
	Unweig	Intea	Weigh	tea	
Value	Count	Percent	Count	Percent	Formatted Value
0.000 138.331	1030	11.54	130374	6.68	Minimum to 10th
					Percentile
139.287 190.358	1213	13.59	206896	10.59	>10th to 25th Percentile
190.658 236.639	2408	26.97	525193	26.89	>25th to 50th Percentile
238.631 254.313	2128	23.84	509214	26.07	>50th to 75th Percentile
254.558 272.905	1551	17.37	408007	20.89	>75th to 90th Percentile
276.260 326.824	598	6.70	173486	8.88	>90th to 100th
					Percentile

WRWT28 -	
Replicated/JackKnife	Weight 28

	Unweig	hted	Weighted		
Value	Count	Percent	Count	Percent	Formatted Value
0.000 138.840	1041	11.66	132657	6.79	Minimum to 10th
					Percentile
139.892 191.441	1207	13.52	205829	10.54	>10th to 25th Percentile
193.679 234.840	2289	25.64	497757	25.48	>25th to 50th Percentile
235.637 250.193	2133	23.89	508577	26.04	>50th to 75th Percentile
250.587 276.421	1660	18.59	434886	22.27	>75th to 90th Percentile
277.320 329.822	598	6.70	173464	8.88	>90th to 100th
					Percentile

WRWT29 -	
Replicated/JackKnife Weight 29	

	Unweig	hted	Weigh	ted	
Value	Count	Percent	Count	Percent	Formatted Value
0.000 139.672	1051	11.77	134548	6.89	Minimum to 10th
					Percentile
140.448 189.159	1182	13.24	201107	10.30	>10th to 25th Percentile
190.259 237.828	2322	26.01	504571	25.83	>25th to 50th Percentile
238.715 251.091	2131	23.87	508217	26.02	>50th to 75th Percentile
251.602 277.607	1671	18.72	438660	22.46	>75th to 90th Percentile
278.791 332.688	571	6.40	166067	8.50	>90th to 100th
					Percentile

١	WRWT30 -		
١	WRWT30 - Replicated/JackKnife	Weight	30

•					
Unweighted		Weighted			
Value	Count	Percent	Count	Percent	Formatted Value
0.000 137.809	1040	11.65	132522	6.78	Minimum to 10th
					Percentile
138.998 190.626	1180	13.22	200779	10.28	>10th to 25th Percentile
191.733 237.691	2524	28.27	551538	28.24	>25th to 50th Percentile
237.962 249.473	2024	22.67	484235	24.79	>50th to 75th Percentile
250.047 278.904	1592	17.83	418971	21.45	>75th to 90th Percentile
280.207 337.354	568	6.36	165126	8.45	>90th to 100th
					Percentile

WRWT31 -Replicated/JackKnife Weight 31

	Unweighted Weighted				
Value	Count	Percent	Count	Percent	Formatted Value
0.000 139.439	1038	11.63	132705	6.79	Minimum to 10th
					Percentile
139.998 189.162	1186	13.28	201741	10.33	>10th to 25th Percentile
189.895 237.020	2415	27.05	525976	26.93	>25th to 50th Percentile
237.556 249.107	1934	21.66	460564	23.58	>50th to 75th Percentile
249.509 279.133	1789	20.04	467585	23.94	>75th to 90th Percentile
280.951 336.226	566	6.34	164600	8.43	>90th to 100th
					Percentile

WRWT32 -Replicated/JackKnife Weight 32

	Unweig	hted	Weigh	ted	
Value	Count	Percent	Count	Percent	Formatted Value
0.000 140.924	1030	11.54	130442	6.68	Minimum to 10th
					Percentile
141.932 192.225	1216	13.62	207355	10.62	>10th to 25th Percentile
192.914 236.224	2397	26.85	522939	26.77	>25th to 50th Percentile
236.514 251.338	2056	23.03	491142	25.15	>50th to 75th Percentile
251.778 274.683	1632	18.28	428104	21.92	>75th to 90th Percentile
275.781 334.624	597	6.69	173189	8.87	>90th to 100th
					Percentile

١	WRWT33 -		
١	WRWT33 - Replicated/JackKnife	Weight	33

	Unweig	hted	Weigh	ted	
Value	Count	Percent	Count	Percent	Formatted Value
0.000 139.841	1037	11.62	132704	6.79	Minimum to 10th
					Percentile
140.464 191.127	1194	13.37	203259	10.41	>10th to 25th Percentile
191.791 236.229	2424	27.15	528117	27.04	>25th to 50th Percentile
236.903 250.204	2038	22.83	486467	24.91	>50th to 75th Percentile
250.596 278.559	1645	18.43	431429	22.09	>75th to 90th Percentile
279.585 334.414	590	6.61	171194	8.76	>90th to 100th
					Percentile

WRWT34 -Replicated/JackKnife Weight 34

	Unweig	hted	Weigh	ted	
Value	Count	Percent	Count	Percent	Formatted Value
0.000 138.550	1035	11.59	132058	6.76	Minimum to 10th
					Percentile
139.347 189.821	1196	13.40	203487	10.42	>10th to 25th Percentile
190.849 235.761	2299	25.75	499159	25.56	>25th to 50th Percentile
236.321 251.426	2240	25.09	534657	27.37	>50th to 75th Percentile
251.600 278.990	1566	17.54	411981	21.09	>75th to 90th Percentile
279.503 331.909	592	6.63	171828	8.80	>90th to 100th
					Percentile

WRWT35 -Replicated/JackKnife Weight 35

	Unweig	hted	Weigh	ted	
Value	Count	Percent	Count	Percent	Formatted Value
0.000 138.039	1045	11.70	134129	6.87	Minimum to 10th
					Percentile
140.440 189.346	1205	13.50	205366	10.51	>10th to 25th Percentile
190.319 235.409	2303	25.80	500700	25.64	>25th to 50th Percentile
236.314 250.475	2127	23.82	507007	25.96	>50th to 75th Percentile
250.562 276.033	1652	18.50	433025	22.17	>75th to 90th Percentile
278.534 330.266	596	6.68	172942	8.85	>90th to 100th
					Percentile

	WRWT36 -	
l	WRWT36 - Replicated/JackKnife Weight 3	6

	Unweig	ıhted	Weigh	ted	
Value	Count	Percent	Count	Percent	Formatted Value
0.000 139.232	1032	11.56	131422	6.73	Minimum to 10th Percentile
140.794 189.495	1191	13.34	202722	10.38	>10th to 25th Percentile
189.737 235.255	2417	27.07	526414	26.95	>25th to 50th Percentile
235.445 251.429	2073	23.22	494888	25.34	>50th to 75th Percentile
252.477 280.575	1646	18.44	432220	22.13	>75th to 90th Percentile
281.725 329.917	569	6.37	165503	8.47	>90th to 100th
					Percentile

WRWT37 -Replicated/JackKnife Weight 37

	Unweig	hted	Weigh	ted	
Value	Count	Percent	Count	Percent	Formatted Value
0.000 139.906	1032	11.56	131118	6.71	Minimum to 10th
					Percentile
141.742 192.461	1249	13.99	213656	10.94	>10th to 25th Percentile
192.866 238.036	2239	25.08	487671	24.97	>25th to 50th Percentile
238.181 250.439	2178	24.40	519129	26.58	>50th to 75th Percentile
251.167 275.302	1636	18.32	429268	21.98	>75th to 90th Percentile
276.406 331.826	594	6.65	172328	8.82	>90th to 100th
					Percentile

WRWT38 -Replicated/JackKnife Weight 38

	Unweig	hted	Weigh	ted	
Value	Count	Percent	Count	Percent	Formatted Value
0.000 141.076	1032	11.56	130958	6.70	Minimum to 10th
					Percentile
142.333 190.175	1212	13.58	206726	10.58	>10th to 25th Percentile
190.570 235.259	2406	26.95	524853	26.87	>25th to 50th Percentile
236.987 250.437	2031	22.75	484794	24.82	>50th to 75th Percentile
250.791 275.893	1653	18.51	433479	22.19	>75th to 90th Percentile
276.837 331.282	594	6.65	172360	8.82	>90th to 100th
					Percentile

I	WRWT39 -	
I	WRWT39 - Replicated/JackKnife Weight 3	39

•					
	Unweig	hted	Weigh	ted	
Value	Count	Percent	Count	Percent	Formatted Value
0.000 138.251	1049	11.75	135041	6.91	Minimum to 10th
					Percentile
139.694 188.227	1182	13.24	201067	10.29	>10th to 25th Percentile
188.662 240.567	3062	34.30	680248	34.83	>25th to 50th Percentile
240.935 251.337	1489	16.68	356168	18.24	>50th to 75th Percentile
252.217 276.652	1557	17.44	409742	20.98	>75th to 90th Percentile
277.931 336.059	589	6.60	170903	8.75	>90th to 100th
					Percentile

WRWT40 -Replicated/JackKnife Weight 40

	Unweigl	hted	Weighted		
Value	Count	Percent	Count	Percent	Formatted Value
0.000 137.906	1032	11.56	131116	6.71	Minimum to 10th
					Percentile
139.296 190.022	1208	13.53	205784	10.54	>10th to 25th Percentile
190.968 236.654	2409	26.98	525362	26.90	>25th to 50th Percentile
237.371 250.408	1942	21.75	462933	23.70	>50th to 75th Percentile
250.739 276.117	1745	19.55	456154	23.35	>75th to 90th Percentile
277.056 328.961	592	6.63	171821	8.80	>90th to 100th
					Percentile

WRWT41 -Replicated/JackKnife Weight 41

	Unweig	hted	Weigh	ted	
Value	Count	Percent	Count	Percent	Formatted Value
0.000 139.335	1046	11.72	134224	6.87	Minimum to 10th
					Percentile
140.029 189.002	1185	13.27	201655	10.32	>10th to 25th Percentile
189.915 235.868	2302	25.78	499639	25.58	>25th to 50th Percentile
236.620 251.409	2149	24.07	512308	26.23	>50th to 75th Percentile
251.565 276.141	1650	18.48	432447	22.14	>75th to 90th Percentile
276.688 331.098	596	6.68	172898	8.85	>90th to 100th
					Percentile

WRWT42 - Replicated/JackKnife		
Replicated/JackKnife	Weight	42

	Unweig	hted	Weigh	ted	
Value	Count	Percent	Count	Percent	Formatted Value
0.000 138.647	1037	11.62	131975	6.76	Minimum to 10th Percentile
139.329 191.474	1187	13.30	201927	10.34	>10th to 25th Percentile
191.743 234.549	2321	26.00	504190	25.81	>25th to 50th Percentile
235.818 253.146	2242	25.11	535410	27.41	>50th to 75th Percentile
253.669 275.021	1546	17.32	407025	20.84	>75th to 90th Percentile
277.050 329.798	595	6.66	172643	8.84	>90th to 100th
					Percentile

WRWT43 -Replicated/JackKnife Weight 43

	Unweig	hted	Weigh	ted	
Value	Count	Percent	Count	Percent	Formatted Value
0.000 139.441	1032	11.56	130333	6.67	Minimum to 10th
					Percentile
140.193 193.440	1186	13.28	201888	10.34	>10th to 25th Percentile
194.807 235.806	2319	25.97	503804	25.79	>25th to 50th Percentile
235.973 250.200	2153	24.12	513589	26.30	>50th to 75th Percentile
250.519 275.593	1641	18.38	430367	22.03	>75th to 90th Percentile
276.761 331.233	597	6.69	173190	8.87	>90th to 100th
					Percentile

WRWT44 -Replicated/JackKnife Weight 44

	Unweig	hted	Weigh	ted	
Value	Count	Percent	Count	Percent	Formatted Value
0.000 138.362	1025	11.48	129669	6.64	Minimum to 10th
					Percentile
140.302 191.266	1218	13.64	207690	10.63	>10th to 25th Percentile
192.791 236.444	2448	27.42	534816	27.38	>25th to 50th Percentile
236.804 252.338	2084	23.34	498349	25.51	>50th to 75th Percentile
252.858 276.157	1562	17.50	411067	21.05	>75th to 90th Percentile
278.070 333.346	591	6.62	171578	8.78	>90th to 100th
					Percentile

WRWT45 -		
WRWT45 - Replicated/JackKnife	Weight	45

	Unweig	hted	Weigh	ted	
Value	Count	Percent	Count	Percent	Formatted Value
0.000 138.841	1024	11.47	129600	6.64	Minimum to 10th
					Percentile
140.549 188.428	1217	13.63	207450	10.62	>10th to 25th Percentile
189.149 238.060	2270	25.43	493271	25.25	>25th to 50th Percentile
238.481 250.446	2175	24.36	518389	26.54	>50th to 75th Percentile
250.532 277.672	1668	18.68	437551	22.40	>75th to 90th Percentile
278.827 333.150	574	6.43	166909	8.55	>90th to 100th
					Percentile

WRWT46 -	
Replicated/JackKnife	Weight 46

	Unweigh	nted	Weigh	ted	
Value	Count	Percent	Count	Percent	Formatted Value
0.000 138.659	1033	11.57	131023	6.71	Minimum to 10th
					Percentile
140.253 190.499	1212	13.58	206564	10.58	>10th to 25th Percentile
191.420 238.115	2494	27.93	545593	27.93	>25th to 50th Percentile
239.110 250.215	1916	21.46	457605	23.43	>50th to 75th Percentile
250.576 278.401	1702	19.06	446272	22.85	>75th to 90th Percentile
280.424 332.942	571	6.40	166112	8.50	>90th to 100th
					Percentile

WRWT47 -Replicated/JackKnife Weight 47

	Unweig	hted	Weigh	tod	Ī
Value	Count	Percent	Count	Percent	Formatted Value
				•	
0.000 138.472	1046	11.72	133991	6.86	Minimum to 10th Percentile
139.826 189.141	1187	13.30	202071	10.35	>10th to 25th Percentile
191.140 236.768	2425	27.16	528515	27.06	>25th to 50th Percentile
237.202 254.498	2135	23.91	510538	26.14	>50th to 75th Percentile
255.311 275.896	1564	17.52	412005	21.09	>75th to 90th Percentile
276.427 335.811	571	6.40	166049	8.50	>90th to 100th
					Percentile

WRWT48 - Replicated/JackKnife	
Replicated/JackKnife	Weight 48

replicated destruing treating the						
	Unweig	hted	Weigh	ted		
Value	Count	Percent	Count	Percent	Formatted Value	
0.000 138.859	1059	11.86	136960	7.01	Minimum to 10th	
					Percentile	
139.972 187.080	1134	12.70	192221	9.84	>10th to 25th Percentile	
187.629 236.735	2473	27.70	537277	27.51	>25th to 50th Percentile	
237.004 252.257	2030	22.74	484664	24.81	>50th to 75th Percentile	
252.842 276.206	1637	18.34	429428	21.99	>75th to 90th Percentile	
277.023 333.679	595	6.66	172619	8.84	>90th to 100th	
					Percentile	

WRWT49 -	
Replicated/JackKnife Weight 4	19

	Unweig	hted	Weigh	ted	
Value	Count	Percent	Count	Percent	Formatted Value
0.000 138.005	1042	11.67	133267	6.82	Minimum to 10th
					Percentile
139.905 190.364	1208	13.53	205832	10.54	>10th to 25th Percentile
191.085 236.015	2296	25.72	499216	25.56	>25th to 50th Percentile
236.586 250.360	2207	24.72	526805	26.97	>50th to 75th Percentile
250.730 276.504	1581	17.71	415662	21.28	>75th to 90th Percentile
277.725 332.509	594	6.65	172387	8.83	>90th to 100th
					Percentile

WRWT50 -	
WRWT50 - Replicated/JackKnife Weight 5	0

	Unweig	hted	Weigh	ted	
Value	Count	Percent	Count	Percent	Formatted Value
0.000 138.075	1041	11.66	133455	6.83	Minimum to 10th
					Percentile
138.819 191.406	1210	13.55	206211	10.56	>10th to 25th Percentile
191.737 237.306	2412	27.02	526779	26.97	>25th to 50th Percentile
237.445 251.165	2007	22.48	478287	24.49	>50th to 75th Percentile
251.883 275.050	1662	18.62	435574	22.30	>75th to 90th Percentile
275.576 335.320	596	6.68	172864	8.85	>90th to 100th
					Percentile

I	WRWT51 -	
	WRWT51 - Replicated/JackKnife Weight 5	51

•					
	Unweig	hted	Weigh	ted	
Value	Count	Percent	Count	Percent	Formatted Value
0.000 139.794	1037	11.62	132730	6.80	Minimum to 10th
					Percentile
141.274 189.253	1195	13.38	203479	10.42	>10th to 25th Percentile
190.178 236.526	2322	26.01	504407	25.83	>25th to 50th Percentile
237.019 249.058	1949	21.83	463361	23.72	>50th to 75th Percentile
249.506 277.339	1835	20.55	478002	24.47	>75th to 90th Percentile
278.597 335.440	590	6.61	171192	8.76	>90th to 100th
					Percentile

WRWT52 -Replicated/JackKnife Weight 52

	Unweigl	nted	Weigh	ted	
Value	Count	Percent	Count	Percent	Formatted Value
0.000 141.359	1033	11.57	131831	6.75	Minimum to 10th
					Percentile
142.303 191.062	1199	13.43	204155	10.45	>10th to 25th Percentile
191.854 237.748	2519	28.21	551259	28.22	>25th to 50th Percentile
238.384 252.471	1953	21.88	465982	23.86	>50th to 75th Percentile
253.568 277.893	1638	18.35	429808	22.01	>75th to 90th Percentile
278.443 336.863	586	6.56	170135	8.71	>90th to 100th
					Percentile

WRWT53 -Replicated/JackKnife Weight 53

	Unweig	hted	Weigh	ted	
Value	Count	Percent	Count	Percent	Formatted Value
0.000 138.083	1023	11.46	129011	6.61	Minimum to 10th
					Percentile
139.199 192.039	1215	13.61	207141	10.61	>10th to 25th Percentile
193.111 237.345	2279	25.53	495417	25.36	>25th to 50th Percentile
237.747 250.424	2180	24.42	519648	26.61	>50th to 75th Percentile
250.649 274.729	1640	18.37	430425	22.04	>75th to 90th Percentile
276.161 332.711	591	6.62	171528	8.78	>90th to 100th
					Percentile

WRWT54 -		
WRWT54 - Replicated/JackKnife	Weight	54

	Unweig	hted	Weigh	ted	
Value	Count	Percent	Count	Percent	Formatted Value
0.000 138.626	1038	11.63	132333	6.78	Minimum to 10th
					Percentile
139.256 190.269	1196	13.40	203578	10.42	>10th to 25th Percentile
191.045 237.851	2465	27.61	537844	27.54	>25th to 50th Percentile
238.003 251.600	1962	21.98	468405	23.98	>50th to 75th Percentile
252.517 277.403	1669	18.69	437436	22.40	>75th to 90th Percentile
278.281 328.480	598	6.70	173575	8.89	>90th to 100th
					Percentile

WRWT55 -Replicated/JackKnife Weight 55

	Unweigh	ited	Weigh	ted	
Value	Count	Percent	Count	Percent	Formatted Value
0.000 139.521	1048	11.74	134746	6.90	Minimum to 10th
					Percentile
140.395 188.770	1183	13.25	201238	10.30	>10th to 25th Percentile
189.783 237.909	2284	25.58	495330	25.36	>25th to 50th Percentile
238.755 250.342	2056	23.03	488928	25.03	>50th to 75th Percentile
250.606 276.957	1760	19.71	459714	23.54	>75th to 90th Percentile
277.663 328.675	597	6.69	173214	8.87	>90th to 100th
					Percentile

WRWT56 -Replicated/JackKnife Weight 56

	Unweig	hted	Weigh	ted	
Value	Count	Percent	Count	Percent	Formatted Value
0.000 139.360	1037	11.62	131619	6.74	Minimum to 10th
					Percentile
141.149 191.942	1182	13.24	201133	10.30	>10th to 25th Percentile
192.819 237.610	2295	25.71	498200	25.51	>25th to 50th Percentile
238.816 249.425	2082	23.32	495446	25.37	>50th to 75th Percentile
249.535 275.461	1738	19.47	454395	23.26	>75th to 90th Percentile
277.056 333.095	594	6.65	172377	8.83	>90th to 100th
					Percentile

WF	RWT57 -		
Re	RWT57 - plicated/JackKnife	Weight	57

•					
	Unweig	hted	Weigh	ted	
Value	Count	Percent	Count	Percent	Formatted Value
0.000 138.119	1048	11.74	134729	6.90	Minimum to 10th
					Percentile
139.934 189.221	1185	13.27	201632	10.32	>10th to 25th Percentile
190.194 237.757	2384	26.70	518932	26.57	>25th to 50th Percentile
238.311 252.291	2090	23.41	498688	25.53	>50th to 75th Percentile
252.858 279.065	1633	18.29	428549	21.94	>75th to 90th Percentile
279.978 335.572	588	6.59	170640	8.74	>90th to 100th
					Percentile

WRWT58 -	
Replicated/JackKnife Weight 58	

Unweighted		Weighted			
Value	Value Count Percent		e Count Percent Count Percent		Formatted Value
0.000 139.060	1042	11.67	133207	6.82	Minimum to 10th
					Percentile
141.170 193.306	1190	13.33	202673	10.38	>10th to 25th Percentile
193.564 239.060	2767	30.99	608925	31.18	>25th to 50th Percentile
239.384 250.099	1679	18.81	401979	20.58	>50th to 75th Percentile
250.816 275.971	1657	18.56	434346	22.24	>75th to 90th Percentile
277.000 333.725	593	6.64	172040	8.81	>90th to 100th
					Percentile

WRWT59 -	
Replicated/JackKnife Weight 59	

	Unweighted		Weighted		
Value	Count	Percent	Count	Percent	Formatted Value
0.000 139.983	1046	11.72	133827	6.85	Minimum to 10th
140,000, 400,444	4400	40.04	000404	40.05	Percentile
140.899 190.141	1188	13.31	202181	10.35	>10th to 25th Percentile
191.917 234.903	2348	26.30	510873	26.16	>25th to 50th Percentile
235.489 251.391	2193	24.56	523686	26.81	>50th to 75th Percentile
252.027 275.957	1563	17.51	411340	21.06	>75th to 90th Percentile
277.127 332.517	590	6.61	171263	8.77	>90th to 100th
					Percentile

WF	RWT60 -		
Re	RWT60 - plicated/JackKnife	Weight	60

	Unweighted		Weighted		
Value	Count	Percent	Count	Percent	Formatted Value
0.000 139.068	1017	11.39	127438	6.52	Minimum to 10th
					Percentile
141.259 191.231	1251	14.01	214072	10.96	>10th to 25th Percentile
192.358 237.079	2382	26.68	520745	26.66	>25th to 50th Percentile
237.550 251.151	2127	23.82	508658	26.04	>50th to 75th Percentile
252.448 275.048	1558	17.45	410145	21.00	>75th to 90th Percentile
275.710 329.358	593	6.64	172111	8.81	>90th to 100th
					Percentile

REFERENCES

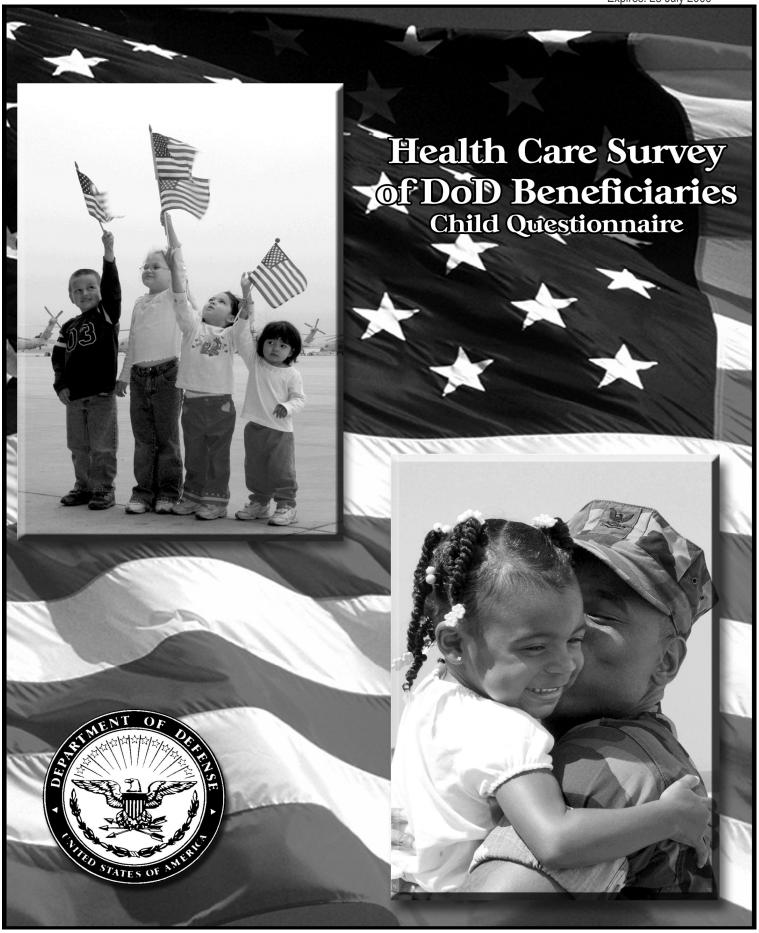
- Brick, J.M., P. Broene, P. James, and J. Severynse. *A User's Guide to WesVarPC*. Version 2.0. Rockville, MD: Westat, Inc., 1996.
- Brick, J.M. and G. Kalton. "Handling Missing Data in Survey Research." *Statistical Methods in Medical Research* 1996; 5: 215-238.
- CASRO. "On the Definition of Response Rates." A Special Report of the CASRO Task Force on Completion Rates, Lester R. Frankel, Chairman, and published by the Council of American Survey Research Organizations, June, 1982.
- Clusen, N., Vartivarian S., Lin, X. and Xu, H. "2006 Health Care Survey of DoD Beneficiaries: Child Sample Report." Mathematica Policy Research, Inc.: Washington, DC: 2006.
- Shah, B.V., B.G. Barnwell, and G.S. Biele. SUDAAN User's Manual. Release 7.0 Research Triangle Park, NC: Research Triangle Institute, 1996.
- U.S. Department of Health and Human Services. *CAHPS 2.0 Survey and Reporting Kit.* Rockville, MD 1999.
- Wolter, Kirk M. Introduction of Variance Estimation. New York: Springer-Verlag. 1985.
- Woodruff, R.S. "A Simple Method for Approximating the Variance of a Complicated Estimate." Journal of the American Statistical Association, 1971.

PAGE IS INTENTIONALLY LEFT BLANK TO ALLOW FOR DOUBLE-SIDEL) COPYING

APPENDIX A ANNOTATED QUESTIONNAIRE

PAGE IS INTENTIONALLY LEFT BLANK TO ALLOW FOR DOUBLE-SIDEL) COPYING

RCS: DD-HA(A) 1942 Expires: 25 July 2006



2D81-13 APRIL 2006

PAGE IS INTENTIONALLY LEFT BLANK TO ALLOW FOR DOUBLE-SIDEL) COPYING

YOUR PRIVACY

All information that would let someone identify you or your family will be kept private. Providing information in this questionnaire is voluntary. There is no penalty if you choose not to respond. You may notice a number on the last page of this survey. This number is ONLY used to let us know if you returned your survey so we don't have to send you reminders.

According to the Privacy Act of 1974 (Public Law 93-579), the Department of Defense is required to inform you of the purposes and use of this survey. Please read it carefully.

Authority: 10 U.S.C., Chapter 55; Section 706, Public Law 102-484; E.O. 9397.

Purpose: This survey helps health policy makers gauge beneficiary satisfaction with the current military health care system and provides valuable input from beneficiaries that will be used to improve the Military Health System.

Routine Uses: None

Disclosure: Voluntary. Failure to respond will not result in any penalty to the respondent. However, maximum participation is encouraged so that data will be as complete and representative as possible.

SURVEY INSTRUCTIONS

Answer <u>all</u> the questions by checking the box to the left of your answer. You are sometimes told to skip over some questions in this survey. When this happens you will see an arrow with a note that tells you what question to answer next, like this:

✓ Yes → Go to Question 3

∐ No

Please return the completed questionnaire in the enclosed postage-paid envelope within <u>seven days</u>. If you have misplaced the envelope, our address is:

Office of the Assistant Secretary of Defense (Health Affairs) c/o Synovate Survey Processing Center PO Box 5030 Chicago, IL 60680-4138

SURVEY STARTS HERE

As an eligible TRICARE beneficiary, <u>please complete this</u> survey even if your child did not receive your health care from a military facility.

Please answer the questions for the child whose name appears on the envelope. Please do not answer for any other children.

1.		ou an adult responsible for the child listed on the child listed o		
		No → F	Go to Question 2 Please give this questionnaire to a person responsible for that child.	
2.	your		ollowing health care plans was ed in the last 12 months? MARK	
	Milita	ary Health P	Plans	
		TRICARE P	rime	
		TRICARE E	xtra or Standard (CHAMPUS)	
	Civili	an Health Pl	ans	
		Federal Em	oloyees Health Benefit Program	
		Medicaid	,	
		A civilian HM	MO (such as Kaiser)	
			n health insurance (such as Blue	
		Cross) Uniformed S (USFHP	Services Family Health Plan)	
		Not sure		
		My child wa	s not covered by any health plan in	

3.	. Which health plan did you use for all or most of your child's health care in the last 12 months? MARK ONLY ONE.		chil		what type of facility did your for health care? Select the most often.
	Military Health Plans		Please	e mark only one ans	wer.
		TRICARE Prime TRICARE Extra or Standard (CHAMPUS)		A military facility –	This includes: Military clinic Military hospital
	Civili	an Health Plans			PRIMUS clinic NAVCARE clinic
		Federal Employees Health Benefit Program (FEHBP)		A civilian facility –	This includes: Civilian doctor's office Civilian clinic
		Medicaid			Hospital Civilian TRICARE contractor
		A civilian HMO (such as Kaiser) Other civilian health insurance (such as Blue Cross)		Uniformed Service Plan facility (USF	ces Family Health FHP)
		Uniformed Services Family Health Plan (USFHP)		My child went to facilities in the las	none of the listed types of st 12 months.
		Not sure			
		My child did not use any health plan in the	YOUR	CHILD'S PERSON	AL DOCTOR OR NURSE
		last 12 months nainder of this questionnaire, the term health to the plan you marked in Question 3.	not includ overnight	e care your child go	your child's health care. Do t when he or she stayed of include the times your ts.
4.		e last 12 months, how many months <u>in a row</u> your child in this health plan?	who doc	knows your child l	urse is the health provider pest. This can be a general stor, a nurse practitioner, or a
		Less than 2 months 2 - 6 months 7 - 12 months Not enrolled in a health plan in the last 12	per: thai	sonal doctor or nur	n you think of as your child's se? If your child has more or or nurse, choose the most often.
		months		Yes No → Go to	Question 9

7.	Using any number from 0 to 10, where 0 is the worst personal doctor or nurse possible and 10 is the best personal doctor or nurse possible, what number would you use to rate your child's personal doctor or nurse? O Worst personal doctor or nurse possible 1	11.	Does your child have <u>any medical, behavioral or other health conditions</u> that have lasted for more than 3 months? ☐ Yes ☐ No → Go to Question 14
	□ 2 □ 3 □ 4 □ 5 □ 6 □ 7 □ 8 □ 9 □ 10 Best personal doctor or nurse possible □ My child doesn't have a personal doctor or nurse.	12.	Does your child's personal doctor or nurse understand how these medical, behavioral or other health conditions affect your child's day-to-day life? Yes No Does your child's personal doctor or nurse understand how your child's medical, behavioral or other health conditions affect your family's day-to-day life? Yes No
8.	Did you have the same personal doctor or nurse before you joined this health plan? ☐ Yes → Go to Question 10 ☐ No	14.	For members of TRICARE Prime, the primary point of contact regarding your child's health is called a primary care manager or PCM. This may be the same person as your child's personal doctor or nurse. Does your child have a TRICARE primary care manager?
9.	Since you joined your health plan, how much of a problem, if any, was it to get a personal doctor or nurse you are happy with? A big problem A small problem Not a problem		Yes → Go to Question 15 No → Go to Question 18 I don't know → Go to Question 18 My child is not enrolled in TRICARE Prime → Go to Question 18
10.	In the last 12 months, did your child's personal doctor or nurse talk with you about how your child is feeling, growing or behaving? Yes No	15.	Do you know the name of your child's TRICARE primary care manager? ☐ Yes ☐ No ☐ My child doesn't have a TRICARE primary care manager → Go to Question 18

16.	In the last 12 months, how much of a problem was it for your child to see his or her TRICARE primary care manager?	19.	In the last 12 months, how much of a problem, if any, was it to see a specialist that your child needed to see?
	 A big problem A small problem Not a problem My child doesn't have a TRICARE primary care manager. → Go to Question 18 		 □ A big problem □ A small problem □ Not a problem □ My child didn't need to see a specialist in the last 12 months.
17.	Is your child's TRICARE Prime primary care manager (PCM) based in a military or civilian facility?	20.	In the last 12 months, did your child see a specialist? ☐ Yes ☐ No → Go to Question 23
	 □ A primary care manager based at a military facility □ A primary care manager based at a civilian facility □ Not sure □ Not a member of TRICARE Prime 	21.	We want to know your rating of the specialist your child saw most often in the last 12 months. Using any number from 0 to 10, where 0 is the worst specialist possible and 10 is the best specialist possible, what number would you use to rate your child's specialist?
Wher	ryou answer the next questions, do not include al visits. Specialists are doctors like surgeons, heart doctors,		 □ 0 Worst specialist possible □ 1 □ 2 □ 3 □ 4 □ 5 □ 6 □ 7 □ 8
	allergy doctors, skin doctors, and others who specialize in one area of health care. In the last 12 months, did you or a doctor think your child needed to see a specialist?		 □ 9 □ 10 Best specialist possible □ My child didn't see a specialist in the last 12 months
	YesNo → Go to Question 20	22.	In the last 12 months, was the specialist your child saw most often the same doctor as your child's personal doctor? Yes No My child doesn't have a personal doctor or didn't need to see a specialist in the last 12 months.

YOUR CHILD'S HEALTH CARE IN THE LAST 12 MONTHS

A <u>health provider</u> could be a general doctor, a specialist

doct nurs care 23. In	or, a nurse practitioner, a physician assistant, a e, or anyone else your child would see for health the last 12 months, did you call a doctor's office or inic during regular office hours to get help or lyice for your child?		see for health care. In the last 12 months, not counting the times you needed health care right away, did you make any appointments for your child with a doctor or other health provider for health care? ☐ Yes ☐ No → Go to Question 29
	l Yes l No → Go to Question 25	28.	In the last 12 months, not counting times you needed health care right away, how often did your child get an appointment for health care as soon as you wanted?
of	Usually		 □ Never □ Sometimes □ Usually □ Always □ My child didn't need an appointment in the last 12 months.
	- · · · · · · · · · · · · · · · · · · ·	29.	In the last 12 months, how many times did your child go to an emergency room?
in	the last 12 months, did your child have an illness, jury, or condition that needed care right away in a nic, emergency room, or doctor's office? Yes No Go to Question 27		 □ None □ 1 □ 2 □ 3 □ 4
<u>ric</u>	the last 12 months, when your child <u>needed care</u> tht away for an illness, injury, or condition, how ten did your child get care as soon as you wanted?	30.	☐ 5 to 9 ☐ 10 or more In the last 12 months (not counting times your child went to an emergency room), how many times did your child go to a doctor's office or clinic?
	 Never Sometimes Usually Always My child didn't need care right away for an illness, injury, or condition in the last 12 months. 		 None → Go to Question 51 1 2 3 4 5 to 9 10 or more

27.

A health provider could be a general doctor, a

specialist doctor, a nurse practitioner, a physician assistant, a nurse, or anyone else your child would

31.	In the last 12 months, did you or a doctor believe your child needed any care, tests, or treatment?	your o	last 12 months, how often did office staff at child's doctor's office or clinic treat you and child with courtesy and respect?
32.	 Yes No → Go to Question 33 In the last 12 months, how much of a problem, if any, was it to get the care, tests or treatment you or a doctor believed necessary? A big problem 		Never Sometimes Usually Always My child had no visits in the last 12 months.
	 □ A big problem □ A small problem □ Not a problem □ My child had no visits in the last 12 months. 	your o	last 12 months, how often were office staff at child's doctor's office or clinic as <u>helpful</u> as yo tht they should be?
33.	In the last 12 months, did you need approval from your child's health plan for any care, tests, or treatment?		Never Sometimes Usually Always
	✓ Yes✓ No → Go to Question 35		My child had no visits in the last 12 months.
34.	In the last 12 months, how much of a problem, if any, were delays in health care while you waited for approval from your child's health plan? A big problem A small problem Not a problem My child had no visits in the last 12 months.	docto you?	last 12 months, how often did your child's rs or other health providers listen carefully to Never Sometimes Usually Always My child had no visits in the last 12 months.
35.	In the last 12 months, how often was your child taken to the exam room within 15 minutes of his or her appointment?	docto	last 12 months, how often did your child's irs or other health providers explain things in a ou could understand?
	 □ Never □ Sometimes □ Usually □ Always □ My child had no visits in the last 12 months. 		Never Sometimes Usually Always My child had no visits in the last 12 months.

40.	In the last 12 months, how often did your child's doctors or other health providers show respect for what you had to say?	45.	In the last 12 months, how often did your child's doctors or other health providers <u>make it easy</u> for you to discuss your questions or concerns?
	 □ Never □ Sometimes □ Usually □ Always □ My child had no visits in the last 12 months. 	46.	 Never Sometimes Usually Always In the last 12 months, how often did you get the
41.	Is your child able to talk with doctors about his or her health care? ☐ Yes ☐ No → Go to Question 43 ☐ My child had no visits in the last 12 months.		specific information you needed from your child's doctors or other health providers? Never Sometimes Usually Always
42.	In the last 12 months, how often did doctors or other health providers explain things in a way your child could understand? Never Sometimes Usually Always My child had no visits in the last 12 months or my child is not old enough to understand	47.	In the last 12 months, how often did you have your questions answered by your child's doctors or other health providers? Never Sometimes Usually Always
43.	In the last 12 months, how often did doctors or other health providers spend enough time with your child? Never Sometimes Usually Always		ant to know how you, your child's doctors and other providers make decisions about your child's health In the last 12 months, were any decisions made about your child's health care? ☐ Yes ☐ No → Go to Question 50
44.	 My child had no visits in the last 12 months. In the last 12 months, did you have any questions or concerns about your child's health or health care? Yes No → Go to Question 48 	49.	When decisions were made in the last 12 months, how often did your child's doctors or other health providers involve you as much as you wanted? Never Sometimes Usually Always

50.	Using <u>any number from 0 to 10</u> , where 0 is the worst health care possible and 10 is the best health		SPECIALIZED SERVICES
	care possible, what number would you use to rate all your child's health care in the last 12 months? O Worst health care possible	54.	In the last 12 months, did you get or try to get any special medical equipment or devices for your child, such as a walker, wheelchair, nebulizer, feeding tubes, or oxygen equipment?
	□ 1		☐ Yes
			□ No → Go to Question 57
	□ 3□ 4	55.	In the last 12 months, how much of a problem, if
	□ 4 □ 5		any, was it to get special medical equipment for your child?
	□ 6		_
	7		□ A big problem□ A small problem
	□ 8 □ 9		☐ Not a problem → Go to Question 57
	□ 9□ 10 Best health care possible		
	My child had no visits in the last 12 months.	56.	Did anyone from your child's health plan, doctor's office or clinic <u>help you</u> with this problem?
51.	Is your child now enrolled in any kind of school or daycare?		☐ Yes ☐ No
	☐ Yes		
	□ No → Go to Question 54	57.	In the last 12 months, did you get or try to get special therapy for your child, such as physical, occupational, or speech therapy?
52.	In the last 12 months, did you need your child's		☐ Yes
	doctors or other health providers to contact a school or daycare center about your child's health or health care?		No → Go to Question 60
	☐ Yes	58.	In the last 12 months, how much of a problem, if
	☐ No → Go to Question 54		any, was it to get special therapy for your child?
			A big problem
53.	In the last 12 months, did you get the help you needed from your child's doctors or other health		A small problemNot a problem → Go to Question 60
	providers in contacting your child's school or daycare?		Not a problem - Go to Question 60
	☐ Yes ☐ No	59.	Did anyone from your child's health plan, doctor's office or clinic <u>help you</u> with this problem?
			Yes
			□ No

δ U .	treatment or counseling for your child for <u>an</u> <u>emotional, developmental or behavioral problem?</u>	00.	any, was it to find or understand this information?
61.	Yes No → Go to Question 63 In the last 12 months, how much of a problem, if any, was it to get this treatment or counseling for your child?		 □ A big problem □ A small problem □ Not a problem □ I didn't look for information from my child's health plan in the last 12 months.
	 A big problem A small problem Not a problem → Go to Question 63 	67.	In the last 12 months, did you call your health plan's <u>customer service</u> to get information or help for your child?
62.	Did anyone from your child's health plan, doctor's office or clinic help you with this problem? Yes		☐ Yes☐ No → Go to Question 69
63.64.	In the last 12 months, did your child get care from more than one kind of health care provider or use more than one kind of health care service? ☐ Yes ☐ No → Go to Question 65 In the last 12 months, did anyone from your child's health plan, doctor's office or clinic help coordinate your child's care among these different providers or services?	68.	In the last 12 months, how much of a problem, if any, was it to get the help you needed when you called your child's health plan's customer service? A big problem A small problem Not a problem I didn't call my child's health plan's custome service in the last 12 months.
	☐ Yes ☐ No	30.	paperwork for your child's health plan? Yes
	YOUR CHILD'S HEALTH PLAN		□ No → Go to Question 71
child'	ext questions ask about your experience with <u>your</u> s health plan. By your child's health plan, we mean an you marked in Question 3.	70.	In the last 12 months, how much of a problem, if any, did you have with paperwork for your child's health plan?
65.	In the last 12 months, did you look for any information about how your child's health plan works in written material or on the Internet? ☐ Yes ☐ No → Go to Question 67		 □ A big problem □ A small problem □ Not a problem □ I didn't have any experience with paperwork for my child's health plan in the last 12 months.

71.	Using <u>any number from 0 to 10</u> , where 0 is the worst health plan possible and 10 is the best health	ABOUT YOUR CHILD AND YOU
	plan possible, what number would you use to rate your child's health plan? O Worst health plan possible 1	Information in this section will be used to study how different kinds of people view our health care system. This information will not be used to identify you or your child personally.
	□ 2 □ 3 □ 4 □ 5 □ 6 □ 7 □ 8 □ 9	75. In general, how would you rate your child's overall health now? Excellent Very good Good Fair Poor
	☐ 10 Best health plan possible	76. Does your child currently need or use medicine prescribed by a doctor (other than vitamins)? ☐ Yes ☐ No → Go to Question 79
	PRESCRIPTION MEDICATIONS	
72.	In the last 12 months, did your child get a prescription for medicine or did you refill a prescription for your child? ☐ Yes ☐ No → Go to Question 75	77. Is this because of any medical, behavioral or other health condition? ☐ Yes ☐ No → Go to Question 79
	Go to Question 75	78. Is this a condition that has lasted or is expected to last for at least 12 months? Yes
73.	In the last 12 months, how much of a problem, if any, was it to get your child's prescription medicine? ☐ A big problem ☐ A small problem ☐ Not a problem → Go to Question 75	 No 79. Does your child need or use more medical care, mental health or educational services than is usual for most children of the same age? ☐ Yes ☐ No → Go to Question 82
74.	Did anyone from your child's health plan, doctor's office or clinic help you with this problem? Yes No	80. Is this because of any medical, behavioral or other health condition? ☐ Yes ☐ No → Go to Question 82

81.	Is this a condition that has lasted or is expected to last for at least 12 months?	89.		his problem last st 12 months?	ted or is it exp	ected to last	for
	☐ Yes			Yes			
	□ No			No			
82.	Is your child <u>limited or prevented</u> in any way in his or her ability to do the things most children of the same age can do? ☐ Yes ☐ No → Go to Question 85	90.	Progr Exter ECHO Perso PEC)	your child received from for Persons and Care Health (a), Individual Care with Extraor (a), or Custodial Care KALL THAT AP	with Disability Option (its rese Management Conditionary Conditionary Transition	ties (PFPWD) eplacement, ent Program t tions (ICMP-	or for
83.	Is this because of any medical, behavioral or other health condition?			PFPWD or EC			2
	☐ Yes		=	ICMP-PEC→ CCTP→	0.0	Question 92	0
	No → Go to Question 85			None of these		Question 9	2
84.	Is this a condition that has lasted or is expected to last at least 12 months? Yes No	91.	devel care	your child have lopmental or into from a medical sing or counseling. Yes No → Go to Counseling	a physical, e ellectual diso specialist, the g?	rder that requ	
85.	Does your child need or get <u>special therapy</u> , such as physical, occupational or speech therapy?	92.		ur family enrolle ber Program (EF		ptional Famil	у
	YesNo → Go to Question 88			Yes No			
86.	Is this because of any medical, behavioral or other health condition? Yes	93.	Direct	tall is your child ions: Write your o	child's height ir	the shaded b	
	☐ No → Go to Question 88	Exa	ample: ⊔	eight	Цо	ight	
	I No y do to question of		Feet	Inches	Feet	Inches	
			4	6			
87.	Is this a condition that has lasted or is expected to last for at least 12 months?		□1	□0	□1	□0	
			<u>□2</u>	<u>□1</u>	<u>□2</u>	□1 □2	
	☐ Yes		□3 ☑4	□2 □3	□3 □4	□2 □3	
	□ No					3 □4	
			<u>□</u> 6	□5	□6		
88.	Does your child have any kind of emotional,		<u></u> 7	⊠ 6	<u></u> □7	□6	
	developmental or behavioral problem for which he			□7		□7	
	or she needs or gets <u>treatment or counseling</u> ?			□8		□8	
	☐ Yes			<u>□</u> 9		<u>□</u> 9	
	No → Go to Question 90			□10		□10 □11	
				□11		□11	

94	sho Dire	v much o es on? ctions: W es. Check	/rite your	child	l's weigh	it in the s	shaded l	96. On how many of the past 7 days did your child participate in physical activity for at least 30 minutes that <u>did not</u> make him/her sweat or breathe hard, such as fast walking, slow bicycling, skating, pushing a lawn mower, or mopping floors?
	Examp	ole:						□ 0 dove
		Weight				Weight	İ	☐ 0 days☐ 1 day
		Pounds				Pounds	6	2 days
	0	6	0					☐ 3 days
	☑0	□0	☑0		□0	□0	□0	4 days
	□1	□1	□1		□1	□1	□1	☐ 5 days
	□2	□2	□2		□2	□2	□2	☐ 6 days ☐ 7 days
	□3	□3	□3		□3	□3	□3	Li / days
		□4	□4			□4	□4	
		□5	□5			□5	□5	97. In the past 7 days, how many hours did your child
		☑6	□6			□6	□6	watch TV, including television programs, DVDs and videos?
		□7	□7			□7	□7	
		□8	□8			□8	□8	☐ My child did not watch any TV
		□9	□9			□9	□9	Less than 1 hour a day
								1 or more hours per day but less than 2 hours per day
95	exe	how mar	participa	te in	physic	al activ	ity for a	2 or more hours per day but less than 3 hours per day
	brea	st 20 min athe hard mming la	d, such a	s ba	sketbal	l, socce	er, runn	
		ilar aero					, .	4 or more hours per day but less than 5 hours per day
		0 days						☐ 5 or more hours per day
		1 day						
		2 days						
		3 days						
	H	4 days 5 days						
		6 days						
		7 days						
		-						

98.	In the past 7 days, not including time spent watching TV, how many hours did your child spend playing video games, or using the computer?	101.	When riding a bicycle during the past 12 months, how often did your child wear a helmet?			
	 My child did not play video games, or use the computer Less than 1 hour a day 1 or more hours per day but less than 2 hours per day 2 or more hours per day but less than 3 hours per day 3 or more hours per day but less than 4 hours per day 4 or more hours per day but less than 5 hours per day 	102.	□ Never □ Rarely □ Sometimes □ Most of the time □ Always □ My child did not ride a bicycle in the last 12 months When rollerblading or riding a skateboard during the past 12 months, how often did your child wear a helmet?			
99.	In the past 7 days, how many times did your child eat fast food? Fast food is the kind of food served at the following or similar types of restaurants: McDonald's, Burger King, Wendy's, Dairy Queen, Hardee's, Jack in the Box, KFC, Popeye's, Taco Bell.		 □ Never □ Rarely □ Sometimes □ Most of the time □ Always □ My child did not rollerblade or ride a skateboard in the last 12 months 			
	 Never 1 or 2 times 3 or 4 times 5 or 6 times 7 or more times 	103.	How old is your child? Directions: Write your child's age in the shaded blank boxes. Check the box next to the matching number. Example: Age 1 0 □0 □0 □0			
100.	When riding a car during the past 12 months, how often did your child wear a seatbelt or ride in a child safety seat? Never Rarely Sometimes Most of the time Always My child did not ride in a car in the last 12	-	□0 □0 □0 □0 □0 □0 □0 □0 □0 □0			
	months					

104.	is yo	ur child male or temale?	109.		t is the highest grade or level of school that have <u>completed</u> ?
		Male Female			8th grade or less
105.	desc	ur child of Hispanic or Latino origin or ent? (Mark "NO" if not ish/Hispanic/Latino.) No, not Spanish, Hispanic or Latino Yes, Mexican, Mexican American, Chicano			Some high school, but did not graduate High school graduate or GED Some college or 2-year degree 4-year college graduate More than 4-year college degree
		Yes, Puerto Rican Yes, Cuban Yes, other Spanish, Hispanic, or Latino	110.	How	are you related to the policyholder? I am the policyholder
106.		is your child's race? (Mark ONE OR MORE to indicate what you consider your child to			Spouse or partner of policyholder Child of policyholder Other family member Friend
		White Black or African American American Indian or Alaska Native			Someone else (please print):
		Asian (e.g., Asian Indian, Chinese, Filipino, Japanese, Korean, Vietnamese) Native Hawaiian or other Pacific Islander	111.	How	are you related to the child?
		(e.g., Samoan, Guamanian, or Chamorro)			Mother or father Grandparent
107.	What	is <u>your</u> age now?			Aunt or uncle Older sibling
		Under 18			Other relative
		18 to 24			Legal guardian
		25 to 34			
		35 to 44	THAI	NK YO	U FOR TAKING THE TIME TO COMPLETE THE
		45 to 54			Your generous contribution will greatly aid efforts t
		55 to 64	impro	ve the	health of our military community.
		65 to 74			r survey in the postage-paid envelope. If the
	Ш	75 or older	envel	ope is	missing, please send to:
108.	Are y	ou male or female?			fice of the Assistant Secretary of Defense (Health Affairs)
		Male			Synovate Survey Processing Center Box 5030
		Female			icago, IL 60680-4138

Front cover picture credits:

Upper left hand corner:

US Navy photo

Photographer: Photographer's Mate 3rd Class Ramon

Preciado

Lower right hand corner:

Department of Defense photo
Photographer: Petty Officer 2ndClass Scott Taylor, U.S.

PAGE IS INTENTIONALLY LEFT BLANK TO ALLOW FO	OR DOUBLE-SIDED COPYING

APPENDIX B

CROSSWALK FOR 1999, 2000, 2002, 2003, 2004, 2005 AND 2006 CHILD QUESTIONNAIRES

PAGE IS INTENTIONALLY LEFT BLANK TO ALLOW FOR DOUBLE-SIDEL) COPYING

2006 Child			Q	uestion Numb	er			Identical to 2006	Difference Between 1999, 2000, 2002, 2003, 2004, 2005 and 2006 Questions
	2005	2004	2003	2002	2000	1999- Version 1	1999- Version 2		
C06001	C05001	C04001	C03001	C02001	Q1			V	
C06002A- C06002I	C05002A- C05002I	C04004A- C04004I	C03004A- C03004I	C02004A- C02004I	Q4	Q58	Q58	√	Additional response categories in 2000. Response categories re-ordered in 2002 and 2003. In 2004, respondents are asked about 'current' coverage; while in 2005, they are asked about coverage in last 12 months. In 2005, there is a specific delineation between the military and civilian plans.
C06003	C05003	C04002	C03002	C02002	Q2	Q1	Q1	√	Additional response categories in 2000. In 2005, there is a specific delineation between the military and civilian plans.
C06004	C05004	C04003	C03003	C02003	Q3	Q3	Q3	$\sqrt{}$	In 1999, only asked about continuous enrollment in TRICARE Prime
C06005	C05005	C04053	C03057	C02043	Q43	Q42	Q42	V	Different response categories in 2002
C06006	C05006	C04005	C03007	C02005	Q5	Q4	Q4	V	
C06007	C05007	C04006	C03013	C02008	Q8	Q7	Q7	V	
C06008	C05008	C04007						V	
C06009	C05009	C04008	C03006	C02006	Q6	Q5	Q5	√	Doesn't include –6 response category in 2003. In 2004, the question is asked differently.
C06010	C05010	C04009	C03009	C02007	Q7	Q6	Q6	√	Question in 2003 if the child was talked to vs how often so response categories are different
C06011	C05011	C04010	C03010					√	
C06012	C05012	C04011	C03011					J	
C06013	C05013	C04012	C03012					J	
C06014	C05014	C04013	C03014	C02009	Q9	Q8	Q8	J	
C06015	C05015	C04014	C03015	C02010	Q10	Q9	Q9	J	Additional response categories in 2003.
C06016	C05016	C04015	C03016	C02011	Q11	Q10	Q10	J	
C06017	C05017	C04016	C03017	C02012	Q12	Q11	Q11	V	
C06018	C05018	C04017	C03018	C02013	Q13	Q12	Q12		
C06019	C05019	C04018	C03019	C02014	Q14	Q13	Q13		Question asked differently in 2004
C06020	C05020	C04019	C03020	C02015	Q15	Q14	Q14	√	Different response categories in 2002.
C06021	C05021	C04020	C03021	C02016	Q16	Q15	Q15	√	
C06022	C05022	C04021	C03022	C02017	Q17	Q16	Q16	√	
C06023	C05023	C04022	C03023	C02018	Q18	Q17	Q17	√	
C06024	C05024	C04023	C03024	C02019	Q19	Q18	Q18	√	Question in 1999 included phrase 'or advice'
C06025	C05025	C04024	C03031	C02023	Q23	Q22	Q22	√	
C06026	C05026	C04025	C03032	C02024	Q24	Q23	Q23	√	
C06027	C05027	C04026	C03025	C02020	Q20	Q19	Q19	√	
C06028	C05028	C04027	C03026	C02021	Q21	Q20	Q20	√	
C06029	C05029	C04028	C03034	C02029	Q29	Q28	Q28	√	
C06030	C05030	C04029	C03035	C02030	Q30	Q29	Q29	√	
C06031	C05031	C04030							
C06032	C05032	C04031	C03036	C02031	Q31	Q30	Q30	√	In 2004, question included phrase 'test, or treatment'
C06033	C05033	C04032						√	
C06034	C05034	C04033	C03037	C02032	Q32	Q31	Q31	√	
C06035	C05035	C04034	C03038	C02033	Q33	Q32	Q32	√	Question changed from 'more than 30 minutes' to 'more than 15 minutes' in 2002. Question changed from 'more than 15 minutes' to 'within 15 minutes'
C06036	C05036	C04035	C03039	C02034	Q34	Q33	Q33	√	
C06037	C05037	C04036	C03040	C02035	Q35	Q34	Q34		

2006 Child			(Question Num	ber			Identical to 2006	Difference Between 1999, 2000, 2002, 2003, 2004, 2005 and 2006 Questions
C06038	C05038	C04037	C03041	C02036	Q36	Q35	Q35	√	
C06039	C05039	C04038	C03042	C02037	Q37	Q36	Q36		
C06040	C05040	C04039	C03043	C02038	O38	Q37	Q37	- J	
C06041	C05041	C04040	C03044	C02039	Q39	Q38	Q38	√	Question changed from 'old enough' to 'able' to talk in 2003. In 2005, question had the additional response category, "My child had no visits in the last 12 months"
C06042	C05042	C04041	C03045	C02040	O40	O39	O39	V	In 2005, question no longer included the "Don't know" response
C06043	C05043	C04042	C03046	C02041	Q41	Q40	O40		In 2005, question no longer included the "Don't know" response
C06044	C05044	C04043	C03047					√	
C06045	C05045	C04044	C03048						
C06046	C05046	C04045	C03049						
C06047	C05047	C04046	C03050						
C06048	C05048	C04047	C03051					- J	
C06049	C05049	C04051	C03055					√	
C06050	C05050	C04052	C03056	C02042	Q42	Q41	Q41	√	
C06051	C05051	C04054	C03058	0020.2	Q	Q.12	Ų.1	√	
C06052	C05052	C04055	C03059					√	
C06053	C05053	C04056	C03060					<u>,</u>	
C06054	C05054	C04057	C03061					√	
C06055	C05055	C04058	C03062						
C06056	C05056	C04059	C03063					1	
C06057	C05057	C04060	C03064					1	
C06058	C05057	C04061	C03065						
C06059	C05059	C04062	C03066					, , , , , , , , , , , , , , , , , , ,	
C06060	C05060	C04063	C03067						
C06061	C05061	C04064	C03068						
C06062	C05062	C04065	C03069					1	
C06063	C05063	C04066	C03070						
C06064	C05064	C04067	C03071					1	
C06065	C05065	C04072	C03076	C02048	O48	O48	O48		Question includes 'on the internet' in 2004
C06066	C05066	C04073	C03077	C02049	049	Q49	O49	1	Question includes on the internet in 2004
C06067	C05067	C04074	C03078	C02050	Q50	O50	Q50	1	
C06068	C05068	C04075	C03079	C02051	Q51	Q51	Q51		
C06069	C05069	C04076	C03083	C02055	Q55	Q55	Q55	- V	Slight change in wording of question in 2004
C06070	C05070	C04077	C03084	C02056	Q55 Q56	Q56	Q56	- V	bright change in wording of question in 2004
C06070	C05070	C04077	C03085	C02057	Q50 Q57	Q50 Q57	Q50 Q57		
C06071	C05071	C04079	C03085	202037	Q31	Q37	Q37	- ν	
C06072	C05072	C04079	C03080					- ν	
C06074	C05073	C04080	C03087					ν .Γ	
C06074	C05074	C04081 C04082	C03088	C02062	O58	Q61	O61	J	
C06076	C05075	C04082 C04089	C03089	C02062	Q59	062	Q61 Q62		
C06077	C05070	C04089	C03090	C02064	Q60	Q02	Q02		
C06077	C05077	C04090	C03091	C02064 C02065	Q60 Q61	Q62A	Q62A, Q62B	√	Version 2 of the 1999 questionnaire split this question into 2 different parts; Version 1 and 2000 are identical.
C06079	C05079	C04092	C03093	C02066	Q62	Q63	Q63	V	
C06080	C05080	C04093	C03094	C02067	Q63	255	Z-2	√	

2006 Child			Q	uestion Numb	er			Identical to 2006	Difference Between 1999, 2000, 2002, 2003, 2004, 2005 and 2006 Questions
C06081	C05081	C04094	C03095	C02068	Q64	Q63A	Q63A, Q63B	√	Version 2 of the 1999 questionnaire split this question into 2 different parts; Version 1 and 2000 are identical.
C06082	C05082	C04095	C03096	C02069	Q65	Q64	Q64	√	
C06083	C05083	C04096	C03097	C02070	Q66			√	
C06084	C05084	C04097	C03098	C02071	Q67	Q64A	Q64A, Q64B	√	Version 2 of the 1999 questionnaire split this question into 2 different parts; Version 1 and 2000 are identical.
C06085	C05085	C04098	C03099	C02072	Q68	Q65	Q65		
C06086	C05086	C04099	C03100	C02073	Q69			√	
C06087	C05087	C04100	C03101	C02074	Q70	Q65A	Q65A, Q65B	√	Version 2 of the 1999 questionnaire split this question into 2 different parts; Version 1 and 2000 are identical.
C06088	C05088	C04101	C03102	C02075	Q71	Q66	Q66	V	
C06089	C05089	C04102	C03103	C02076	Q72	Q66A	Q66A, Q66B	√	Version 2 of the 1999 questionnaire split this question into 2 different parts; Version 1 and 2000 are identical. Slight change in wording of question in 2003
C06090A- C06090D	C05090A- C05090D							√	
C06091	C05091							√	
C06092	C05092							√	
C06093F	C05093F	C04083A						√	Different instructions in 2005
C06093I	C05093I	C04083B						√	Different instructions in 2005
C06094	C05094	C04084							Different instructions in 2005
C06095	C05095	C04085						√	
C06096	C05096	C04086						√	
C06097	C05097	C04087						√	In 2005, the question includes the phrase "including television programs, DVDs, and videos"
C06098	C05098								
C06099	C05099	C04088						√	
C06100	C05100							√	
C06101	C05101							√	
C06102	C05102							√	
C06103	C05103							√	
C06104	C05104	C04103	C03104	C02079	Q78	Q69	Q70	√	
C06105	C05105	C04104	C03105	C02080	Q79	Q70	Q71	√	In 2005, Hispanic categories are more specific: adding categories for Mexican, Puerto Rican, Cuban, and Other Hispanic
C06106A- C06106E	C05106A- C05106E	C04105A- C04105F	C03106A- C03106F	C02081A- C02081F	Q80	Q71	Q72	V	In 2005, instructions are more detailed and the 'other' category is eliminated. Also, in 2005, the order of the responses is different where 'C' represents American Indian/Alaska Native; 'D' represents Asian and 'E' represents Native Hawaiian/Other Pacific Islander
C06107	C05107	C04106	C03107	C02082	Q81	Q72	Q73	√	
C06108	C05108	C04107	C03108	C02083	Q82	Q73	Q74	· √	
C06109	C05109	C04108	C03109	C02084	Q83	Q74	Q75	· √	
C06110	C05110	C04109	C03110					· √	
C06111	C05111	C04110	C03111	C02085	O84	Q75	076	J	In 2003 the response categories have rearranged

PAGE IS INTENTIONALLY LEFT BLANK TO ALLOW FOR DOUBLE-SIDEL) COPYING

APPENDIX C CODING SCHEME AND CODING TABLES

PAGE IS INTENTIONALLY LEFT BLANK TO ALLOW FOR DOUBLE-SIDEL) COPYING

2006 HEALTH CARE SURVEY OF DOD BENEFICIARIES CHILD QUESTIONNAIRE CODING SCHEME AND CODING TABLES

BASIC SAS AND ASCII/EBCDIC MISSING DATA AND NOT APPLICABLE CODES

SAS	ASCII/EBCDIC	
Numeric	Numeric	Description
	-9	No response
.A	-8	Multiple response error
О.	-7	Out of range error
.N	-6	Not Applicable or valid skip
.D	-5	Scalable response of "Don't know" or "not sure"
I.	-4	Incomplete grid error
.C	-1	Question should not have been answered. It should have been skipped

Missing values '.' and incomplete grids '.I' are encoded prior to implementation of the Coding Scheme Notes (see below).

Coding Table for Note 1A: C06002A – C06002I

N1A	C06002A-C06002H	C06002I	C06002A-C06002H	C06002I	*
	are:	is:	are coded as:	is coded as:	
1	At least one is "marked"	1: "Marked"	Stands as original value	2: Not "Marked"	F
2	At least one is "marked" or	2: Not "Marked", missing	Stands as original value	Stands as original value	
	"all are blank"				

^{*} Indication of backward coding (B) or forward coding (F).

Definition of "all are blank" in Coding Table for Note 1A: Responses to C06002A-S06002H are all unmarked.

Definition of "marked" in Coding Table for Note 1A: Any pattern of marks outside the definitions "all are blank."

Coding Table for Note 1: C06006, C06007 – C06008

N1	C06006 is:	C06007 is:	C06008 is :	C06006 is coded as:	C06007 is coded as:	C06008 is coded as:	*
1	1: yes	At least one is "marked" or "all are blank"		Stands as original Value	., missing if -6; Stand as original Value		
2	1: yes or missing response	"Blank or NA"		2: No	.N, valid skip if missing; .C, question should be skipped if marked		B F
3	2: no or missing response	0-10	Any value	1: yes	Stand as original value	Stand as original value	В
4	2: no	-6: Didn't have a personal Dr/nurse	Any value	Stands as original value	.N, valid skip if missing; .C, question should be skipped if marked	.N, valid skip if missing; .C, question should be skipped if marked	F
5	2: no	"Blank or NA" or "	all are blank"	Stands as original value	.N, valid skip if missing; .C, question should be skipped if marked		
6	2: no or missing response	Missing value	1-2: marked	Stands as original value	Stand as original value	Stand as original value	
7	Missing response	-6: Didn't have a personal Dr/nurse	Any value	2: No	.N, valid skip if missing; .C, question should be skipped if marked	.N, valid skip if missing; .C, question should be skipped if marked	B F
8	Missing response	"All are blank"	•	Stands as original value	Stand as original va	lue	

^{*} Indication of backward coding (B) or forward coding (F).

Definition of "all are blank" in Coding Table for Note 1: All responses to questions C06007 through C06008 are missing.

Definition of "blank or NA" in Coding Table for Note 1:

Responses to C06007 through C06008 are a combination of missing and not applicable (-6).

Definition of "marked" in Coding Table for Note 1:

Any pattern of marks outside the definitions "all are blank," and "blank or NA."

Coding Table for Note 2: C06008, C06009

N2	C06008	C06009	C06008	C06009	*
	is:	is:	is coded as:	is coded as:	
1	.N, valid skip, or .C, question should be skipped	Any value	Stands as original value	Stands as original value	
2	1:yes or missing response	1-3	2: no	Stands as original value	В
3	1: yes	Missing	Stands as original value	.N, valid skip if missing	F
4	2: no	1-3 or missing response	Stands as original value	Stands as original value	
5	Missing response	Missing response	Stands as original value	Stands as original value	

^{*} Indication of backward coding (B) or forward coding (F).

Coding Table for Note 3: C06011, C06012, C06013

N3	C06011 is:	C06012, C06013 Are:	C06011 is coded as:	C06012, C06013 Are coded as:	*
1	1: yes	"All are blank" or at least one is "marked"	Stands as original value	Stand as original value	
2	2: no or missing response	At least one is "marked"	1: yes	Stand as original value	В
3	2: no	"All are blank"	Stands as original value	.N, valid skip if missing	F
4	Missing response	"All are blank"	Stands as original value	Stand as original value	

^{*} Indication of backward coding (B) or forward coding (F).

Definition of "all are blank" in Coding Table for Note 3: C06012 and C06013 are both missing.

Definition of "marked" in Coding Table for Note 3: Any pattern of marks outside the definitions "all are blank".

Coding Table for Note 4: C06014 – C06017

N4	C06014	C06015 -	C06017	C06014	C06015 -	C06017	*
	is:	C06016	is:	is coded as:	C06016	is coded as:	
	1.	are:	1 **		are coded as:	1 1	
1	1: yes	"All are blan	nk''	Stands as	Stand as original value		
2		(D1 1 N	4 **	original value	NY 111 11 1	c	
2	1: yes or	"Blank or N	A´´	2: no	.N, valid skip i	f missing;	B F
	missing				-	ould be skipped if	Р
2	response	A 4 1 4		1	marked	. C 1	В
3	1: yes or	At least one	is "marked"	1: yes	., missing is –6	s; Stand as original	В
	missing				value		
4	response 2: no,	"All are bla	.m1-27	Stands as	.N, valid skip		F
4	-5: I don't	All are bla	шк	original value	.iv, valid skip		Г
	know, or			original value			
	-6: not enrolled						
	in Tricare						
	Prime						
5	2: no,	At least one	is "marked"	1: yes	., missing is –6; Stand as original		В
	-5: I don't				value		
	know, or						
	−6: not						
	enrolled in						
	Tricare Prime						
_							4
6	2: no,	"Blank or N	A''	2: no	.N, valid skip i		В
	-5: I don't					ould be skipped if	F
	know,				marked		
	-6: not enrolled						
	in Tricare Prime						
7	Missing	"All are blan	nk"	Stands as	Stand as origin	al valua	+
,	response	All are blan	IIK.	original value	Stalid as origin	ai valut	
	response			original value	1		

^{*} Indication of backward coding (B) or forward coding (F).

Definition of "all are blank" in Coding Table for Note 4:

All responses to questions C06015 through C06017 are missing.

Definition of "blank or NA" in Coding Table for Note 4:

Responses to questions C06015 and C06017 are a combination of missing and not applicable (-6).

Definition of "marked" in Coding Table for Note 4:

Any pattern of marks outside of "all are blank" and "blank or NA."

Coding Table for Note 5: C06018, C06019

N5	C06018	C06019	C06018	C06019	*
	is:	is:	is coded as:	is coded as:	
1	1: yes	1-3 or missing	Stands as original value	Stands as original value	
		response			
2	1: yes or missing	-6: child didn't see a	2: No	.C question should be skipped	В
	response	specialist			F
3	2: no or missing	1-3	1: yes	Stands as original value	В
	response				
4	2: no	Missing, or –6: child	Stands as original value	.N, valid skip if missing, .C,	F
		didn't see a specialist		question should be skipped if	
				marked	
5	Missing response	Missing response	Stands as original value	Stands as original value	

^{*} Indication of backward coding (B) or forward coding (F).

Coding Table for Note 6: C06020, C06021-C06022

N6	C06020	C06021, C06022	C06020	C06021, C06022	*
	is:	are:	is coded as:	are coded as:	
1	1: yes	"All are blank" or at least	Stands as original value	., missing if –6;	F
		one is "marked"		Stand as original value	
				otherwise	
2	1: yes or missing	"Blank or NA"	2:no	.N, valid skip if missing;	В
	response			.C, question should be skipped	F
				if marked	
3	2: no or missing	At least one is "marked"	1: yes	., missing if –6;	В
	response			Stand as original value	F
				otherwise	
4	2: no	"All are blank" or "blank	Stands as original value	.N, valid skip if missing;	F
		or NA"		.C, question should be skipped	
				if marked	
5	Missing response	"All are blank"	Stands as original value	Stand as original value	

^{*} Indication of backward coding (B) or forward coding (F).

Definition of "all are blank" in Coding Table for Note 6: C06021 and C06022 are both missing.

Definition of "blank or NA" in Coding Table for Note 6:

C06021 and C06022 are either not applicable (-6), or a combination of not applicable (-6) and missing.

Definition of "marked" in Coding Table for Note 6:

Any pattern of marks outside the definitions "all are blank" and "blank or NA."

Coding Table for Note 7: C06023, C06024

N7	C06023 is:	C06024 is:	C06023 is coded as:	C06024 is coded as:	*
1	1: yes	1-4: how often, or missing response	Stands as original value	Stands as original value	
2	1: yes or missing response	-6: no calls	2: no	.C, question should be skipped	B F
3	2: no, or missing response	1-4: how often	1: yes	Stands as original value	В
4	2: no	-6: no calls, or missing response	Stands as original value	.N, valid skip if missing; .C, question should be skipped if marked	F
5	Missing response	Missing response	Stands as original value	Stands as original value	

^{*} Indication of backward coding (B) or forward coding (F).

Coding Table for Note 8: C06025, C06026

N8	C06025 is:	C06026 is:	C06025 is coded as:	C06026 is coded as:	*
1	1: yes	1-4: how often or missing response	Stands as original value	Stands as original value	
2	1: yes or missing response	-6: no urgent care	2: no	.C, question should be skipped	B F
3	2: no or missing response	1-4: how often	1: yes	Stands as original value	В
4	2: no	-6: no urgent care, or missing response	Stands as original value	.N, valid skip if missing;.C, question should be skipped if marked	F
5	Missing response	Missing response	Stands as original value	Stands as original value	

^{*} Indication of backward coding (B) or forward coding (F).

Coding Table for Note 9: C06027, C06028

N9	C06027 is:	C06028 is:	C06027 is coded as:	C06028 is coded as:	*
1	1: yes	1-4: how often or missing response	Stands as original value	Stands as original value	
2	1: yes or missing response	-6: no appointments	2: no	.C, question should be skipped	B F
3	2: no, missing response	1-4: how often	1: yes	Stands as original value	В
4	2: no	-6: no appointments, or missing response	Stands as original value	.N, valid skip if missing; .C, question should be skipped if marked	F
5	Missing response	Missing response	Stands as original value	Stands as original value	

^{*} Indication of backward coding (B) or forward coding (F).

Coding Table for Note 10: C06030, C06031 - C06050

N10	C06030	C06031 – C06050	C06030 is coded as:	C06031 - C06050 are coded as:	*
1	1: none	are: "Blank or NA" or "all are blank" or At least one is "marked"	Stands as original value	.N, valid skip if missing; .C, question should be skipped if marked	F
2	Missing response	At least one is "marked"	Stands as original value	missing, if -6; Stands as original value, otherwise	F
3	>=2	At least one is "marked" or "all are blank"	Stands as original value	missing, if -6; Stands as original value, otherwise	F
4	>=2 or missing response	"Blank or NA"	1: none	.N, valid skip if missing; .C, question should be skipped if marked	B F
5	Missing response	"All are blank"	Stands as original value	Stand as original value	

^{*} Indication of backward coding (B) or forward coding (F).

Definition of "all are blank" in Coding Table for Note 10: All responses to questions C06031 through C06050 are missing.

Definition of "blank or NA" in Coding Table for Note 10: C06031 – C06050 are a combination of not applicable (-6) and missing.

Definition of "marked" in Coding Table for Note 10: Any pattern of marks outside the definitions "all are blank" and "blank or NA."

Coding Table for Note 11: C06031, C06032

N11	C06031 is:	C06032 is:	C06031 is coded as:	C06032 is coded as:	*
1	.N, valid skip, or .C, question should be skipped	Any value	Stands as original value	Stands as original value	
2	1: yes	1-3: problem or missing response	Stands as original value	Stands as original value	
3	1: yes or missing response	-6: no visits	2: no	.C, question should be skipped	B F
4	2: no, or missing response	1-3: problem	1: yes	Stands as original value	В
5	2: no	-6: no visits, or missing response	Stands as original value	.N, valid skip if missing; .C, question should be skipped if marked	F
6	Missing response	Missing response	Stands as original value	Stands as original value	

^{*} Indication of backward coding (B) or forward coding (F).

Coding Table for Note 12: C06033, C06034

N12	C06033 is:	C06034 is:	C06033 is coded as:	C06034 is coded as:	*
1	.N, valid skip, or .C,	Any value	Stands as original	Stands as original value	
	question should be skipped		value		
2	1: yes	1-3: problem or	Stands as original	Stands as original value	
		missing response	value		
3	1: yes or missing response	-6: no visits	2: no	.C, question should be	В
				skipped	F
4	2: no or missing response	1-3: problem	1: yes	Stands as original value	В
5	2: no	-6: no visits, or	Stands as original	.N, valid skip if missing;	F
		missing response	value	.C, question should be	
				skipped if marked	
6	Missing response	Missing response	Stands as original	Stands as original value	
			value		

^{*} Indication of backward coding (B) or forward coding (F).

Coding Table for Note 13: C06041, C06042

N13	C06041	C06042	C06041	C06042	*
	is:	is:	is coded as:	is coded as:	
1	.N, valid skip or .C, question should not have been answered	Any value	Stands as original value	Stands as original value	
2	1: yes	1-4, or missing response	Stands as original value	Stands as original value	
3	1: yes or missing response	–6: no visits	2: no	.C, question should be skipped	B F
4	2: no or missing response	1-4	1: yes	Stands as original value	В
5	2: no	Missing or –6: no visits	Stands as original value	.N, valid skip if missing; .C, question should be skipped if marked	F
6	Missing response	Missing response	Stands as original value	Stands as original value	

^{*} Indication of backward coding (B) or forward coding (F).

Coding Table for Note 14: C06044, C06045 - C06047

N14	C06044	C06045 - C06047	C06044	C06045 - C06047	*
	is:	are:	is coded as:	are coded as:	
1	.N, valid skip or .C, question should not have been answered	.N, valid skip or .C, question should not have been answered	Stands as original value	Stands as original value	
2	1: yes	"All are blank" or at least one is "marked"	Stands as original value	Stand as original value	
3	2: no or missing response	At least one is "marked"	1: yes	Stand as original value	В
4	2: no	"All are blank"	Stands as original value	.N, valid skip if missing	F
5	Missing response	"All are blank"	Stands as original value	Stand as original value	

^{*} Indication of backward coding (B) or forward coding (F).

Definition of "all are blank" in Coding Table for Note 14: All responses to questions C06045 through C06047 are missing.

Definition of "marked" in Coding Table for Note 14: Any pattern of marks outside the definition "all are blank".

Coding Table for Note 15: C06048, C06049

N15	C06048	C06049	C06048	C06049	*
	is:	are:	is coded as:	are coded as:	
1	.N, valid skip or .C, question should not have been answered	.N, valid skip or .C, question should not have been answered	Stands as original value	Stands as original value	
2	1: yes	Any value	Stands as original value	Stand as original value	
3	2: no or missing response	1-4	1: yes	Stand as original value	В
4	2: no	Missing response	Stands as original value	.N, valid skip if missing	F
5	Missing response	Missing response	Stands as original value	Stand as original value	

^{*} Indication of backward coding (B) or forward coding (F).

Coding Table for Note 16: C06051, C06052 & C06053

N16	C06051	C06052	C06053 is:	C06051	C06052	C06053	*
	is:	is:		is coded as:	is coded as:	is coded as:	
1	1: Yes	1: Yes	Any value	Stands as	Stands as original	Stands as original	
				original value	value	value	
2	1: Yes	2: No	Any value	Stands as	Stands as original	.N, valid skip if	F
				original value	value	missing;	
						.C, question	
						should be skipped	
						if marked	
3	1: Yes	Missing response	1-2	Stands as	1: Yes	Stands as original	В
				original value		value	
4	1: Yes	Missing response	Missing response	Stands as	Stands as original	Stands as original	
				original value	value	value	
5	2: No	Any value	Any value	Stands as	.N, valid skip if	.N, valid skip if	F
				original value	missing;	missing;	
					.C, question	.C, question	
					should be skipped	should be skipped	
					if marked	if marked	
6	Missing	1: Yes	Any value	1: Yes	Stands as original	Stands as original	В
	response				value	value	
7	Missing	2: No	Any value	Stands as	Stands as original	.N, valid skip if	F
	response			original value	value	missing;	
						.C, question	
						should be skipped	
						if marked	
8	Missing	Missing response	1-2	1: Yes	1: Yes	Stands as original	В
	response					value	
9	Missing	Missing response	Missing response	Stands as	Stands as original	Stands as original	
	response			original value	value	value	

^{*} Indication of backward coding (B) or forward coding (F).

Coding Table for Note 17: C06054, C06055 & C06056

N17	C06054	C06055	C06056 is:	C06054 is coded as:	C06055 is coded as:	C06056 is coded as:	*
1	1: Yes	1-2: problem or missing	Any value	Stands as original value	Stands as original value	Stands as original value	
2	1: Yes	3: no problem	Any value	Stands as original value	Stands as original value	.N, valid skip if missing; .C, question should be skipped if marked	F
3	2: No, Missing response	1-2: problem	Any value	1: Yes	Stands as original value	Stands as original value	В
4	2: No	3: no problem, Missing response	Any value	Stands as original value	.N, valid skip if missing; .C, question should be skipped if marked	.N, valid skip if missing; .C, question should be skipped if marked	F
5	Missing response	3: no problem	Any value	Stands as original value	Stands as original value	.N, valid skip if missing; .C, question should be skipped if marked	F
6	Missing response	Missing response	Any value	Stands as original value	Stands as original value	Stands as original value	

^{*} Indication of backward coding (B) or forward coding (F).

Coding Table for Note 18: C06057, C06058 & C06059

N18	C06057	C06058 Is:	C06059 is:	C06057 is coded as:	C06058 is coded as:	C06059 is coded as:	*
1	1: Yes	1-2: problem or missing response	Any value	Stands as original value	Stands as original value	Stands as original value	
2	1: Yes	3: Not a problem	Any value	Stands as original value	Stands as original value	.N, valid skip if missing; .C, question should be skipped if marked	F
3	2: No or missing response	1-2: problem	Any value	1: Yes	Stands as original value	Stands as original value	В
4	2: No	3: no problem or missing response	Any value	Stands as original value	.N, valid skip if missing; .C, question should be skipped if marked	.N, valid skip if missing; .C, question should be skipped if marked	F
5	Missing response	3: no problem	Any value	Stands as original value	Stands as original value	.N, valid skip if missing; .C, question should be skipped if marked	F
6	Missing response	Missing response	Any value	Stands as original value	Stands as original value	Stands as original value	

^{*} Indication of backward coding (B) or forward coding (F).

Coding Table for Note 19: C06060, C06061 & C06062

N19	C06060	C06061	C06062 is:	C06060	C06061	C06062	*
	is:	Is:		is coded as:	is coded as:	is coded as:	
1	1: Yes	1-2: problem, or	Any value	Stands as	Stands as original	Stands as original	
		missing response		original value	value	value	
2	1: Yes	3: Not a problem	Any value	Stands as	Stands as original	.N, valid skip if	F
				original value	value	missing;	
						.C, question	
						should be skipped	
						if marked	
3	2: No or	1-2: problem	Any value	1: Yes	Stands as original	Stands as original	В
	missing				value	value	
	response						
4	2: No	3: no problem,	Any value	Stands as	.N, valid skip if	.N, valid skip if	F
		missing response		original value	missing;	missing;	
					.C, question	.C, question	
					should be skipped	should be skipped	
					if marked	if marked	
5	Missing	3: no problem	Any value	Stands as	Stands as original	.N, valid skip if	F
	response			original value	value	missing;	
	-					.C, question	
						should be skipped	
						if marked	
6	Missing	Missing response	Any value	Stands as	Stands as original	Stands as original	
	response			original value	value	value	

^{*} Indication of backward coding (B) or forward coding (F).

Coding Table for Note 20: C06063, C06064

Cooos	, 000004				
N20	C06063	C06064	C06063	C06064	*
	is:	is:	is coded as:	is coded as:	
1	1: yes	1-2 or missing response	Stands as original value	Stands as original value	
2	2: no or missing response	1-2	1: yes	Stands as original value	В
3	2: no	Missing response	Stands as original value	.N, valid skip	F
4	Missing response	Missing response	Stands as original value	Stands as original value	

^{*}Indication of backward coding (B) or forward coding (F).

Coding Table for Note 21: C06065, C06066

N21	C06065 is:	C06066 is:	C06065 is coded as:	C06066 is coded as:	*
1	1: yes	1-3: categorize problem or missing response	Stands as original value	Stands as original value	
2	1: yes or missing response	-6: not applicable	2: no	.C, question should be skipped	B F
3	2: no or missing response	1-3: categorize problem	1: yes	Stands as original value	В
4	2: no	-6: not applicable or missing response	Stands as original value	.N, valid skip if missing; .C, question should be skipped if marked	F
5	Missing response	Missing response	Stands as original value	Stands as original value	

^{*} Indication of backward coding (B) or forward coding (F)

Coding Table for Note 22: C06067, C06068

N22	C06067 is:	C06068 is:	C06067 is coded as:	C06068 is coded as:	*
1	1: yes	1-3: categorize problem or missing response	Stands as original value	Stands as original value	
2	1: yes or missing response	-6: not applicable	2: no	.C, question should be skipped	B F
3	2: no or missing response	1-3: categorize problem	1: yes	Stands as original value	В
4	2: no	-6: not applicable or missing response	Stands as original value	.N, valid skip if missing; .C, question should be skipped if marked	F
5	Missing response	Missing response	Stands as original value	Stands as original value	

^{*} Indication of backward coding (B) or forward coding (F).

Coding Table for Note 23: C06069, C06070

N23	C06069 is:	C06070 is:	C06069 is coded as:	C06070 is coded as:	*
1	1: yes	1-3: categorize problem	Stands as original value	Stands as original	
		or missing response		value	
2	1: yes or missing	-6: not applicable	2: no	.C, question should be	В
	response			skipped	F
3	2: no or missing	1-3: categorize problem	1: yes	Stands as original	В
	response			value	
4	2: no	-6: not applicable or	Stands as original value	.N, valid skip if	F
		missing response		missing, .C, question	
				should be skipped if	
				marked	
5	Missing response	Missing response	Stands as original value	Stands as original	
				value	

^{*} Indication of backward coding (B) or forward coding (F).

Coding Table for Note 24: C06072, C06073 & C06074

N24	C06072	C06073	C06074 is:	C06072 is coded as:	C06073 is coded as:	C06074 is coded as:	*
1	1: Yes	1-2: problem, or missing response	Any value	Stands as original value	Stands as original value	Stands as original value	
2	1: Yes	3: Not a problem	Any value	Stands as original value	Stands as original value	.N, valid skip if missing; .C, question should be skipped if marked	F
3	2: No, Missing response	1-2: problem	Any value	1: Yes	Stands as original value	Stands as original value	В
4	2: No	3: no problem or missing response	Any value	Stands as original value	.N, valid skip if missing; .C, question should be skipped if marked	.N, valid skip if missing; .C, question should be skipped if marked	F
5	Missing response	3: no problem	Any value	Stands as original value	Stands as original value	.N, valid skip if missing; .C, question should be skipped if marked	F
6	Missing response	Missing response	Any value	Stands as original value	Stands as original value	Stands as original value	

^{*} Indication of backward coding (B) or forward coding (F).

Coding Table for Note 25: C06076, C06077 & C06078

N25	C06076	C06077	C06078 is:	C06076	C06077	C06078	*
	is:	is:		is coded as:	is coded as:	is coded as:	
1	1: Yes	1: Yes	Any value	Stands as	Stands as original	Stands as original	
				original value	value	value	
2	1: Yes	2: No	Any value	Stands as	Stands as original	.N, valid skip if	F
				original value	value	missing;	
						.C, question	
						should be skipped	
						if marked	
3	1: Yes	missing response	1-2	Stands as	1: Yes	Stands as original	В
				original value		value	
4	1: Yes	missing response	missing response	Stands as	Stands as original	Stands as original	
				original value	value	value	
5	2: No	Any value	Any value	Stands as	.N, valid skip if	.N, valid skip if	F
				original value	missing;	missing;	
					.C, question	.C, question	
					should be skipped	should be skipped	
					if marked	if marked	
6	Missing	2: No	Any value	Stands as	Stands as original	.N, valid skip if	F
	response			original value	value	missing;	
						.C, question	
						should be skipped	
						if marked	
7	Missing	1: Yes or missing	Any value	Stands as	Stands as original	Stands as original	
	response	response		original value	value	value	

^{*} Indication of backward coding (B) or forward coding (F).

Coding Table for Note 26: C06079, C06080 & C06081

N26	C06079	C06080	C06081 is:	C06079	C06080	C06081	*
	is:	is:		is coded as:	is coded as:	is coded as:	
1	1: Yes	1: Yes	Any value	Stands as	Stands as original	Stands as original	
				original value	value	value	
2	1: Yes	2: No	Any value	Stands as	Stands as original	.N, valid skip if	F
				original value	value	missing;	
						.C, question	
						should be skipped	
						if marked	
3	1: Yes	Missing response	1-2	Stands as	1: Yes	Stands as original	В
				original value		value	
4	1: Yes	Missing response	Missing response	Stands as	Stands as original	Stands as original	
				original value	value	value	
5	2: No	Any value	Any value	Stands as	.N, valid skip if	.N, valid skip if	F
				original value	missing;	missing;	
					.C, question	.C, question	
					should be skipped	should be skipped	
					if marked	if marked	
6	Missing	2: No	Any value	Stands as	Stands as original	.N, valid skip if	F
	response			original value	value	missing;	
						.C, question	
						should be skipped	
						if marked	
7	Missing	1: Yes or missing	Any value	Stands as	Stands as original	Stands as original	
	response	response		original value	value	value	

^{*} Indication of backward coding (B) or forward coding (F).

Coding Table for Note 27: C06082, C06083 & C06084

N27	C06082	C06083	C06084 is:	C06082	C06083	C06084	*
	is:	is:		is coded as:	is coded as:	is coded as:	
1	1: Yes	1: Yes	Any value	Stands as	Stands as original	Stands as original	
				original value	value	value	
2	1: Yes	2: No	Any value	Stands as	Stands as original	.N, valid skip if	F
				original value	value	missing;	
						.C, question	
						should be skipped	
						if marked	
3	1: Yes	Missing response	1-2	Stands as	1: Yes	Stands as original	В
				original value		value	
4	1: Yes	Missing response	Missing response	Stands as	Stands as original	Stands as original	
				original value	value	value	
5	2: No	Any value	Any value	Stands as	.N, valid skip if	.N, valid skip if	F
				original value	missing;	missing;	
					.C, question	.C, question	
					should be skipped	should be skipped	
					if marked	if marked	
6	Missing	2: No	Any value	Stands as	Stands as original	.N, valid skip if	F
	response			original value	value	missing;	
						.C, question	
						should be skipped	
						if marked	
7	Missing	1: Yes, missing	Any value	Stands as	Stands as original	Stands as original	
	response	response		original value	value	value	

^{*} Indication of backward coding (B) or forward coding (F).

Coding Table for Note 28: C06085, C06086 & C06087

N28	C06085	C06086	C06087 is:	C06085	C06086	C06087	*
	is:	is:		is coded as:	is coded as:	is coded as:	
1	1: Yes	1: Yes	Any value	Stands as	Stands as original	Stands as original	
				original value	value	value	
2	1: Yes	2: No	Any value	Stands as	Stands as original	.N, valid skip if	F
				original value	value	missing;	
						.C, question	
						should be skipped	
						if marked	
3	1: Yes	Missing response	1-2	Stands as	1: Yes	Stands as original	В
				original value		value	
4	1: Yes	Missing response	Missing response	Stands as	Stands as original	Stands as original	
				original value	value	value	
5	2: No	Any value	Any value	Stands as	.N, valid skip if	.N, valid skip if	F
				original value	missing;	missing;	
					.C, question	.C, question	
					should be skipped	should be skipped	
					if marked	if marked	
6	Missing	2: No	Any value	Stands as	Stands as original	.N, valid skip if	F
	response			original value	value	missing;	
						.C, question	
						should be skipped	
						if marked	
7	Missing	1: Yes, missing	Any value	Stands as	Stands as original	Stands as original	
	response	response		original value	value	value	

^{*} Indication of backward coding (B) or forward coding (F).

Coding Table for Note 29: C06088, C06089

N29	C06088	C06089	C06088	C06089	*
	is:	is:	is coded as:	is coded as:	
1	1: yes	Any value	Stands as original value	Stands as original value	
2	2: no	Missing response	Stands as original value	.N, valid skip	F
3	2: no or missing response	1: yes, 2: no	1: yes	Stands as original value	В
4	Missing response	Missing response	Stands as original value	Stands as original value	

^{*}Indication of backward coding (B) or forward coding (F).

Coding Table for Note 30: C06090A-C06090D, C06091

N30	C06090A-	C06090D	C06091	C06090A-	C06090D	C06091	*
	C06090C	is:	is:	C06090C	is coded	is coded as:	
	are:			are coded	as:		
				as:			
1	"All are	1: marked	Any	Stands as	Stands as	Stands as	
	blank"		value	original	original	original value	
				value	value		
2	At least	Any value	Any	Stands as	2:	.N, valid skip	F
	one is		value	original	Unmarked	if missing;	
	"marked"			value		.C, question	
						should be	
						skipped if	
						marked	
3	"All are	Unmarked	Any	Stands as	Stands as	Stands as	
	blank"		value	original	original	original value	
				value	value		

^{*}Indication of backward coding (B) or forward coding (F).

Definition of "all are blank" in Coding Table for Note 30: All responses to questions C06090A through C06090C are missing or unmarked.

Definition of "marked" in Coding Table for Note 30: Any pattern of marks outside the definitions "all are blank"

Coding Table for Note 31: C06091, C06092

N31	C06091	C06092	C06091	C06092	*
	is:	is:	is coded as:	is coded as:	
1	.N, valid skip or .C, question should not have been answered	Any value	Stands as original value	Stands as original value	
2	1: yes	Any value	Stands as original value	Stands as original value	
3	2: no	Any value	Stands as original value	.N, valid skip if missing; .C, question should be skipped if marked	F
4	Missing response	Any value	Stands as original value	Stands as original value	

^{*}Indication of backward coding (B) or forward coding (F).

PAGE IS INTENTIONALLY LEFT BLANK TO ALLOW FOR DOUBLE-SIDED (COPYING

APPENDIX D SAS PROC CONTENTS -- ALPHABETICAL 2006 CHILD HCSDB

PAGE IS INTENTIONALLY LEFT BLANK TO ALLOW FOR DOUBLE-SIDED (COPYING

The CONTENTS Procedure

Data Set Name: IN.HCS06C_1 Observations: 8928 Member Type: DATA
Engine: V612
Created: 10:02 Thursday, October 5, 2006 Variables: 291 Indexes: Ω Observation Length: 1474 Last Modified: 10:02 Thursday, October 5, 2006 Deleted Observations: 0 Protection: Compressed: YES Data Set Type: Reuse Space: NO Point to Observations: NO Label: Sorted:

----Engine/Host Dependent Information----

16384 Data Set Page Size: Number of Data Set Pages: 747 Number of Data Set Repairs: 0

F:\Q3FY2006\Data\Cfinal\hcs06c_1.sd2

Release Created: 6.08.00 Host Created: WIN

----Alphabetic List of Variables and Attributes----

#	Variable	Туре	Len	Pos	Format	Label
32	ACV	Char	1	95	\$ACV2	Alternate Care Value
229	ADJWT	Num	8	970		Adjusted Weight
5	AGESMPL	Num	8	23	AGESMPL.	AGESMPL - Age
6	BGCSMPL	Num	8	31	XBGC_S.	BGCSMPL - Beneficiary Group
228	BWT	Num	8	962		BWT - Basic Sampling Weight
37	C06001	Num	4	123	CYN1	Are you adult responsible for child
47	C06003	Num	4	163	CPLAN1	Which hlth plan did you use most
48	C06004	Num	4	167	CENROLL.	Past 12 mos,# mos in a row cvrd w/Pln
49	C06005	Num	4	171	CTYPE.	Type of facility child used most often
50	C06006	Num	4	175	CYN1	Does child have personal Dr/Nurse
51	C06007	Num	4	179	CRATE1	Rating of childs personal Dr/Nurse
52	C06008	Num	4	183	CYN1	Have same personal Dr/Nurse before
53	C06009	Num	4	187	CPROB1	How much prblem to get personal Dr/Nurse
54	C06010	Num	4	191	CYN1	Talk about feeling/growing/behaving
55	C06011	Num	4	195	CYN1	Chld has medical/behavr/oth health cndtn
56	C06012	Num	4	199	CYN1	Dr undrstnds med/beh/oth affct chld life
57	C06013	Num	4	203	CYN1	Dr undrstnds med/beh/oth affct fmly life
58	C06014	Num	4	207	CYN3	Does child have primary care manager
59	C06015	Num	4	211	CYN4	Know name of childs Primary care mgr
60	C06016	Num	4	215	CPROB2	In last 12 mos how much prblm to see PCM
61	C06017	Num	4	219	CWORK.	Is primary care mgr military or civilian
62	C06018	Num	4	223	CYN1	Did you think child needed to see spclst
63	C06019	Num	4	227	CPROB3	How much prblm to see spclst child neede
64	C06020	Num	4	231	CYN1	In last 12 mos did child see specialist
65	C06021	Num	4	235	CRATE2	Rating of specialist seen most often
66	C06022	Num	4	239	CYN5	Specialist same as personal Dr
67	C06023	Num	4	243	CYN1	Call during reg. Hrs to get help/advice
68	C06024	Num	4	247	COFTN1	Called during reg Hrs did you get hlp
69	C06025	Num	4	251	CYN1	Have illness/injury need care right away
70	C06026	Num	4	255	COFTN2	Get needed care as soon as wanted
71	C06027	Num	4	259	CYN1	Make appt for regular/routine hlthcre
72	C06028	Num	4	263	COFTN3	How oftn get appt for care soon as wnted
73	C06029	Num	4	267	CTIMES.	Times to ER
74	C06030	Num	4	271	CDOCCLIN.	Times to Dr office/Clinic (excluding ER)
75 76	C06031	Num	4 4	275 279	CYN1	Needed Any Care, test, or treatment
76 77	C06032	Num			CPROB4	Problem to get necessary care
	C06033	Num	4	283	CYN1	Needed hlth plan apprvl-care/test/treatm
78	C06034	Num	4	287	CPROB4	Problem wait for approval
79 80	C06035 C06036	Num	4 4	291 295	COFTN4	Taken to exam room within 15 minutes
81	C06036	Num Num	4	295 299	COFTN4	How oftn staff treat w/courtesy &respect How oftn were staff helpful
82	C06037	Num	4	303	COFTN4 COFTN4	How ofth did staff listen carefully
83	C06038		4	303	_	How ofth did staff explain things to you
84	C06049	Num Num	4	311	COFTN4 COFTN4	How ofth staff respect what had to say
8 4 85	C06040	Num	4	311	CYN6	Child able to talk to Dr
00	C00041	Nulli	4	213	CINO	CHITA ADIE LO LAIK LO DI

The CONTENTS Procedure

----Alphabetic List of Variables and Attributes----

#	Variable	Туре	Len	Pos	Format	Label
86	C06042	Num	4	319	COFTN5	Dr explain in way for child to undrstnd
87	C06043	Num	4	323	COFTN4	How oftn spend enough time w/child
88	C06044	Num	4	327	CYN1	Questions/concerns about chlds hlth/care
89	C06045	Num	4	331	COFTN6	How oftn Dr make it easy discuss cncrns How oftn get specific info from Dr
90 91	C06046 C06047	Num Num	4 4	335 339	COFTN6 COFTN6 .	How ofth your questions answered by Dr
92	C06047	Num	4	343	CYN1	Last 12 mos, chlds hlthcr decsns made
93	C06049	Num	4	347	COFTN6	How oftn Dr involve you as much as with
94	C06050	Num	4	351	CRATE3	Rating of childs healthcare
95	C06051	Num	4	355	CYN1	Child enrolled in school/daycare
96	C06052	Num	4	359	CYN1	Need Dr to contact school/daycare
97	C06053	Num	4	363	CYN1	Get help from Dr to contact schl/dycr
98	C06054	Num	4	367	CYN1	Get spcial med equipmnt for child
99	C06055	Num	4	371	CPROB5	Problem get spcial med equip/devices
100	C06056	Num	4	375	CYN1	Help get spcial med equip/dev
101 102	C06057	Num	4 4	379	CYN1	Try special therapy for child Problem get special therapy
102	C06058 C06059	Num Num	4	383 387	CPROB5 CYN1	Help get special therapy
103	C06060	Num	4	391	CYN1	Get treatmnt emotnl/dvlop/behav prob
105	C06061	Num	4	395	CPROB5	Problem get treatmnt emotnl/devel/behav
106	C06062	Num	4	399	CYN1	Help get treatmnt emotnl/devel/behav pro
107	C06063	Num	4	403	CYN1	Use more thn one kind prvder/hlth srvice
108	C06064	Num	4	407	CYN1	Anyone help coordinate childs care
109	C06065	Num	4	411	CYN1	Look for info/written material
110	C06066	Num	4	415	CPROB6	Find/understand info in written material
111	C06067	Num	4	419	CYN1	Call customer service to get info
112	C06068	Num	4	423	CPROB7	Problem get help when call customer svc
113	C06069	Num	4	427	CYN1	Experience with paperwork
114 115	C06070 C06071	Num Num	4	431 435	CPROB8 CRATE4	Problem with paperwork Rating of exprience with child hlth plan
116	C06071	Num	4	439	CYN1	Get prescription/refill
117	C06072	Num	4	443	CPROB5	Problem prescription/refill
118	C06074	Num	4	447	CYN1	Help get prescription/refill
119	C06075	Num	4	451	CHEALTH.	Rate child overall health
120	C06076	Num	4	455	CYN1	Child use medicine prescribed by Dr
121	C06077	Num	4	459	CYN1	Medicine b/c medical,behavioral,other
122	C06078	Num	4	463	CYN1	Medicine b/c cndtn expected last>=12 mos
123	C06079	Num	4	467	CYN1	Mre medical, mntl, education svcs thn usua
124	C06080	Num	4	471	CYN1	Use svcs b/c medical, behavioral, oth
125 126	C06081 C06082	Num Num	4 4	475 479	CYN1 CYN1	Svcs b/c condition expected last>=12 mos Limited/prevented in ability
127	C06082	Num	4	483	CYN1 .	Limited b/c medical, behavioral, other
128	C06084	Num	4	487	CYN1	Limited b/c medical, behavioral, other Limited b/c condition expected last>=1yr
129	C06085	Num	4	491	CYN1	Get special therapy
130	C06086	Num	4	495	CYN1	Therapy b/c medical, behavioral, other
131	C06087	Num	4	499	CYN1	Therapy b/c condition expected last>=1yr
132	C06088	Num	4	503	CYN1	Problem for which gets trtmnt/counseling
133	C06089	Num	4	507	CYN1	Trtmnt/counseling b/c conditn last>=1yr
138	C06091	Num	4	527	CYN1	Child's disorder requires care frm spcls
139	C06092	Num	4	531	CYN1	Family enrolled in EFMP
142	C06094	Num	4	543	CWGT.	Child's weight without shoes on
143 144	C06095 C06096	Num Num	4 4	547 551	CDAYS1 CDAYS1	Child prtcpatd in physicl actvty >= 20min Child prtcpatd in physicl actvty >= 30min
145	C06090	Num	4	555	CDAYS1	Past Week: Hrs child watched TV
146	C06098	Num	4	559	CDAYS3	Past Week: Child played video game/used c
147	C06099	Num	4	563	CTIMES2	Past Week: Child ate fast food
148	C06100	Num	4	567	CTIMES3	Past Year:Child wore seatbelt/rode in sa
149	C06101	Num	4	571	CTIMES4	Past Year:Child wore helmet while riding
150	C06102	Num	4	575	CTIMES5	Past Year:Child wore helmet while rllrbl
151	C06103	Num	4	579	CAGE2	How old is your child
152	C06104	Num	4	583	CSEX.	Is child male or female
158	C06105	Num	4	607	CHISP.	Is child Hispanic/Latino
164 165	C06107 C06108	Num	4 4	631 635	CAGE1 CSEX.	Your age now Are you male or female
166	C06108	Num Num	4	639	CSEX. CRELEDU.	Are you male or lemale Highest grade/level you completed
167	C06110	Num	4	643	CRELPOL.	How related to policyholder
-01	200110	2.4111	-	515	O	Totalda do porto/moraci

The CONTENTS Procedure

----Alphabetic List of Variables and Attributes----

#	Variable	Туре	Len	Pos	Format	Label
168	C06111	Num	4	647	CRELATE.	How related to child
38	C06002A	Num	4	127	CMARK.	Child covered by TRICARE Prime
39	C06002B	Num	4	131	CMARK.	Child covered by TRICARE Extra/Standard
40	C06002C	Num	4	135	CMARK.	Child covered by Civilian HMO
41	C06002D	Num	4	139	CMARK.	Child covered by Other Civilian Ins.
42	C06002E	Num	4	143	CMARK.	Child covered by Medicaid
43 44	C06002F	Num	4 4	147 151	CMARK.	Child governed by Endowel Employee Health
45	C06002G C06002H	Num Num	4	155	CMARK. CMARK.	Child covered by Federal Employee Health Not Sure Child used health pln last 12 m
46	C06002II	Num	4	159	CMARK.	Child not cvrd by health pln last 12 mos
134	C06090A	Num	4	511	CMARK.	Child receives services under PFPWD/ECHO
135	C06090B	Num	4	515	CMARK.	Child receives services under ICMP-PEC
136	C06090C	Num	4	519	CMARK.	Child receives services under CCTP
137	C06090D	Num	4	523	CMARK.	Child doesn't receive PFPWD/ECHO/ICMP-PE
140	C06093F	Num	4	535	CFEET.	Child's height without shoes on-feet
141	C06093I	Num	4	539	CINCH.	Child's height without shoes on-inch
153	C06105A	Num	4	587	CMARK.	Child Hispanic/Latino: No
154	C06105B	Num	4	591	CMARK.	Child Hspnc: Mexican/Mexican American/Ch
155	C06105C	Num	4	595	CMARK.	Child Hspnc: Puerto Rican
156	C06105D	Num	4	599	CMARK.	Child Hspnc: Cuban
157	C06105E	Num	4	603	CMARK.	Child Hspnc: Other Spanish/Hispanic/Lati
159	C06106A	Num	4	611	CMARK.	Child race:White
160	C06106B	Num	4	615	CMARK.	Child race:Black or African American
161 162	C06106C C06106D	Num	4 4	619 623	CMARK.	Child race:Am. Indian/Alaskan Child race:Asian
163	C06106E	Num Num	4	627	CMARK. CMARK.	Child race: Native Hawaiian/Pacific Islnd
213	CONUS	Num	3	861	CONUSMHS.	CONUS - CONUS/OCONUS Indicator
19	DAGEQY	Char	3	61	CONODINID.	Age (As of 11 December 2005)
25	DBENCAT	Char	3	74	\$BENCAT.	Beneficiary Category
31	DCATCH	Char	4	91	Ψ221.0111.	Catchment Area
26	DMEDELG	Char	1	77	\$MEDELG.	Medical Privlege Code
27	DSPONSVC	Char	1	78	\$SPONSVC.	Derived Sponsor Branch of Service
171	DUPFLAG	Char	3	658		Multiple Response Indicator
11	E1	Char	1	53	\$E	Eligibility indicator for period = 1
12	E2	Char	1	54	\$E	Eligibility indicator for period = 2
13	E3	Char	1	55	\$E	Eligibility indicator for period = 3
14	E4	Char	1	56	\$E	Eligibility indicator for period = 4
15	E5	Char	1	57	\$E	Eligibility indicator for period = 5
16	E6	Char	1	58	\$E	Eligibility indicator for period = 6
7 33	ENBGSMPL ENLSMPL	Char Num	2 8	39 96	\$ENBGS. ENLSMP.	Enrollment by beneficiary category ENLSMPL - Enrollment Sampling Group
30	ENRID	Char	4	87	\$MISSCHR.	Enrollment DMISID
20	FIELDAGE	Char	3	64	priibbeine.	Age as of April 1, 2006
170	FLAG_FIN	Char	4	654	\$FINAL.	Final Disposition
34	FNSTATUS	Num	8	104	FNSTATS.	Final Status
223	KBGPRB1	Num	8	922	HAYNN.	Big problem getting referrals to spclst
224	KBGPRB2	Num	8	930	HAYNN.	Big problem getting necessary care
227	KCIVINS	Num	8	954	HAYNN2	Beneficiary covered by civilian insuranc
222	KCIVOFFC	Num	8	914	HAYNN.	Office wait of >15 min-Civ
226	KCIVOP	Num	8	946	CTIMES.	Outpatient visits to Civilian facility
35	KEYCOUNT	Num	8	112		# of Key Questions Answered
221	KMILOFFC	Num	8	906	HAYNN.	Office wait of >15 min-Mil
225	KMILOP	Num	8	938	CTIMES.	Outpatient visits to Military facility
22	LEGDDSCD	Char	2	70	\$DDSFMT.	DDS Code
24	MBRRELCD	Char	1	73	\$MBRREL.	Member Relationship Code
28 205	MEDTYPE MISS_1	Char Num	1 8	79 797	\$MEDTYP. HAMISS.	Medicare Type Count of: Violates Skip Pattern
205	MISS_1 MISS_4	Num	8	805	HAMISS.	Count of: Incomplete grid error
200	MISS_4 MISS 5	Num	8	813	HAMISS.	Count of: Dont know or not sure
207	MISS_5 MISS_6	Num	8	821	HAMISS.	Count of: Not applicable - valid skip
209	MISS_7	Num	8	829	HAMISS.	Count of: Out-of-range error
210	MISS_8	Num	8	837	HAMISS.	Count of: Multiple response error
211	MISS_9	Num	8	845	HAMISS.	Count of: No response - invalid skip
212	MISS_TOT	Num	8	853	HAMISS.	Total number of missing responses
2	MPCSMPL	Num	5	8	MPCSMPL.	MPCSMPL - Military Personnel Category
1	MPRID	Char	8	0		Unique MPR Identifier

The CONTENTS Procedure

----Alphabetic List of Variables and Attributes----

#	Variable	Туре	Len	Pos	Format	Label
17	MRTLSTAT	Char	1	59	\$MSTATUS.	Marital Status
174	N1	Num	4	673		Coding Scheme Note 1
175	N2	Num	4	677		Coding Scheme Note 2
176	N3	Num	4	681		Coding Scheme Note 3
177	N4	Num	4	685		Coding Scheme Note 4
178	N5	Num	4	689		Coding Scheme Note 5
179	N6	Num	4	693		Coding Scheme Note 6
180 181	N7 N8	Num Num	4 4	697 701		Coding Scheme Note 7 Coding scheme Note 8
182	N9	Num	4	701		Coding scheme Note 9
183	N10	Num	4	709		Coding Scheme Note 10
184	N11	Num	4	713		Coding Scheme Note 11
185	N12	Num	4	717		Coding Scheme Note 12
186	N13	Num	4	721		Coding Scheme Note 13
187	N14	Num	4	725		Coding Scheme Note 14
188	N15	Num	4	729		Coding Scheme Note 15
189	N16	Num	4	733		Coding Scheme Note 16
190	N17	Num	4	737		Coding Scheme Note 17
191 192	N18 N19	Num Num	4 4	741 745		Coding Scheme Note 18 Coding Scheme Note 19
192	N20	Num	4	745		Coding Scheme Note 19
194	N21	Num	4	753		Coding Scheme Note 21
195	N22	Num	4	757		Coding Scheme Note 22
196	N23	Num	4	761		Coding Scheme Note 23
197	N24	Num	4	765		Coding Scheme Note 24
198	N25	Num	4	769		Coding Scheme Note 25
199	N26	Num	4	773		Coding Scheme Note 26
200	N27	Num	4	777		Coding Scheme Note 27
201	N28	Num	4	781		Coding Scheme Note 28
202	N29	Num	4	785		Coding Scheme Note 29
203	N30	Num	4	789		Coding Scheme Note 30
204 173	N31 N1A	Num Num	4 4	793 669		Coding Scheme Note 31 Coding Scheme Note 1A
169	ONTIME	Char	3	651		On time indicator
29	PATCAT	Char	3 7	80	\$AGGBCAT.	Aggregated Beneficiary Category
21	PCM	Char	3	67	\$PCM.	Primary Manager Code (CIV or MIL)
23	PNLCATCD	Char	1	72	\$PNLCAT.	Personnel Category Code (Duty Status)
230	POP	Num	8	978		DEERS population by CELLNAME for weights
36	POSTSTR	Char	3	120		Post Stratification Cell
18	RACEETHN	Char	1	60	\$RACECD.	Race/Ethnic Code
4	SEXSMPL	Num	5	18	HASEX.	SEXSMPL - Sex
8	STRATUM	Char	3	41		Sampling STRATUM
3	SVCSMPL	Num	5	13	SVCSMPL.	SVCSMPL - Branch of Service
9	TNEXREG	Char	1	44	\$TNEXREG.	Beneficiary's TNEX Region
10 172	TNEXSMPL WEB	Num Num	8 8	45 661	TNEX. WEB.	TNEXSMPL - Beneficiary TNEX region Web/mail-out survey indicator
231	WRWT	Num	8	986	WED.	Final Weight
232	WRWT1	Num	8	994		Replicated/JackKnife Weight 1
233	WRWT2	Num	8	1002		Replicated/JackKnife Weight 2
234	WRWT3	Num	8	1010		Replicated/JackKnife Weight 3
235	WRWT4	Num	8	1018		Replicated/JackKnife Weight 4
236	WRWT5	Num	8	1026		Replicated/JackKnife Weight 5
237	WRWT6	Num	8	1034		Replicated/JackKnife Weight 6
238	WRWT7	Num	8	1042		Replicated/JackKnife Weight 7
239	WRWT8	Num	8	1050		Replicated/JackKnife Weight 8
240	WRWT9	Num	8	1058		Replicated/JackKnife Weight 9
241 242	WRWT10 WRWT11	Num Num	8 8	1066 1074		Replicated/JackKnife Weight 10 Replicated/JackKnife Weight 11
242	WRWT11 WRWT12	Num	8	1074		Replicated/JackKnife Weight 12
243	WRWT13	Num	8	1092		Replicated/JackKnife Weight 12 Replicated/JackKnife Weight 13
245	WRWT14	Num	8	1098		Replicated/JackKnife Weight 14
246	WRWT15	Num	8	1106		Replicated/JackKnife Weight 15
247	WRWT16	Num	8	1114		Replicated/JackKnife Weight 16
248	WRWT17	Num	8	1122		Replicated/JackKnife Weight 17
249	WRWT18	Num	8	1130		Replicated/JackKnife Weight 18
250	WRWT19	Num	8	1138		Replicated/JackKnife Weight 19

The CONTENTS Procedure

----Alphabetic List of Variables and Attributes----

#	Variable	Туре	Len	Pos	Format	Label
251	WRWT20	Num	8	1146		Replicated/JackKnife Weight 20
252	WRWT21	Num	8	1154		Replicated/JackKnife Weight 21
253	WRWT22	Num	8	1162		Replicated/JackKnife Weight 22
254	WRWT23	Num	8	1170		Replicated/JackKnife Weight 23
255	WRWT24	Num	8	1178		Replicated/JackKnife Weight 24
256	WRWT25	Num	8	1186		Replicated/JackKnife Weight 25
257	WRWT26	Num	8	1194		Replicated/JackKnife Weight 26
258	WRWT27	Num	8	1202		Replicated/JackKnife Weight 27
259	WRWT28	Num	8	1210		Replicated/JackKnife Weight 28
260	WRWT29	Num	8	1218		Replicated/JackKnife Weight 29
261	WRWT30	Num	8	1226		Replicated/JackKnife Weight 30
262	WRWT31	Num	8	1234		Replicated/JackKnife Weight 31
263	WRWT32	Num	8	1242		Replicated/JackKnife Weight 32
264	WRWT33	Num	8	1250		Replicated/JackKnife Weight 33
265	WRWT34	Num	8	1258		Replicated/JackKnife Weight 34
266	WRWT35	Num	8	1266		Replicated/JackKnife Weight 35
267	WRWT36	Num	8	1274		Replicated/JackKnife Weight 36
268	WRWT37	Num	8	1282		Replicated/JackKnife Weight 37
269	WRWT38	Num	8	1290		Replicated/JackKnife Weight 38
270	WRWT39	Num	8	1298		Replicated/JackKnife Weight 39
271	WRWT40	Num	8	1306		Replicated/JackKnife Weight 40
272	WRWT41	Num	8	1314		Replicated/JackKnife Weight 41
273	WRWT42	Num	8	1322		Replicated/JackKnife Weight 42
274	WRWT43	Num	8	1330		Replicated/JackKnife Weight 43
275	WRWT44	Num	8	1338		Replicated/JackKnife Weight 44
276	WRWT45	Num	8	1346		Replicated/JackKnife Weight 45
277	WRWT46	Num	8	1354		Replicated/JackKnife Weight 46
278	WRWT47	Num	8	1362		Replicated/JackKnife Weight 47
279	WRWT48	Num	8	1370		Replicated/JackKnife Weight 48
280	WRWT49	Num	8	1378		Replicated/JackKnife Weight 49
281	WRWT50	Num	8	1386		Replicated/JackKnife Weight 50
282	WRWT51	Num	8	1394		Replicated/JackKnife Weight 51
283	WRWT52	Num	8	1402		Replicated/JackKnife Weight 52
284	WRWT53	Num	8	1410		Replicated/JackKnife Weight 53
285	WRWT54	Num	8	1418		Replicated/JackKnife Weight 54
286	WRWT55	Num	8	1426		Replicated/JackKnife Weight 55
287	WRWT56	Num	8	1434		Replicated/JackKnife Weight 56
288	WRWT57	Num	8	1442		Replicated/JackKnife Weight 57
289	WRWT58	Num	8	1450		Replicated/JackKnife Weight 58
290	WRWT59	Num	8	1458		Replicated/JackKnife Weight 59
291	WRWT60	Num	8	1466		Replicated/JackKnife Weight 60
219	XBMICAT	Num	3	900	BMICAT.	Body Mass Index Category
218	XBMIPCT	Num	4	896		Body Mass Index Child Percentile
217	XBNFGRP	Num	8	888	XBGC_S.	Constructed Beneficiary Group
214	XENRLLMT	Num	8	864	ENROLL.	Enrollment in TRICARE Prime
215	XENR_PCM	Num	8	872	PCM.	Enrollment by PCM type
216	XINS_COV	Num	8	880	INSURE.	Insurance Coverage
220	XTNEXREG	Num	3	903	TNEX.	TNEX Region

PAGE IS INTENTIONALLY LEFT BLANK TO ALLOW FOR DOUBLE-SIDED (COPYING

APPENDIX E SAS PROC CONTENTS -- POSITIONAL 2006 CHILD HCSDB

PAGE IS INTENTIONALLY LEFT BLANK TO ALLOW FOR DOUBLE-SIDED (COPYING

The CONTENTS Procedure

Data Set Name: IN.HCS06C_1 Observations: 8928 Member Type: DATA
Engine: V612
Created: 10:02 Thursday, October 5, 2006 Variables: 291 Indexes: Ω Observation Length: 1474 Last Modified: 10:02 Thursday, October 5, 2006 Deleted Observations: 0 Protection: Compressed: YES Data Set Type: Reuse Space: NO Point to Observations: NO Label: Sorted:

----Engine/Host Dependent Information----

Data Set Page Size: 16384
Number of Data Set Pages: 747
Number of Data Set Repairs: 0

File Name: F:\Q3FY2006\Data\Cfinal\hcs06c_1.sd2
Release Created: 6.08.00

Release Created: 6.08.00 Host Created: WIN

#	Variable	Туре	Len	Pos	Format	Label
1	MPRID	Char	8	0		Unique MPR Identifier
2	MPCSMPL	Num	5	8	MPCSMPL.	MPCSMPL - Military Personnel Category
3	SVCSMPL	Num	5	13	SVCSMPL.	SVCSMPL - Branch of Service
4	SEXSMPL	Num	5	18	HASEX.	SEXSMPL - Sex
5	AGESMPL	Num	8	23	AGESMPL.	AGESMPL - Age
6	BGCSMPL	Num	8	31	XBGC_S.	BGCSMPL - Beneficiary Group
7	ENBGSMPL	Char	2	39	\$ENBGS.	Enrollment by beneficiary category
8	STRATUM	Char	3	41		Sampling STRATUM
9	TNEXREG	Char	1	44	\$TNEXREG.	Beneficiary's TNEX Region
10	TNEXSMPL	Num	8	45	TNEX.	TNEXSMPL - Beneficiary TNEX region
11	E1	Char	1	53	\$E	Eligibility indicator for period = 1
12	E2	Char	1	54	\$E	Eligibility indicator for period = 2
13	E3	Char	1	55	\$E	Eligibility indicator for period = 3
14	E4	Char	1	56	\$E	Eligibility indicator for period = 4
15	E5	Char	1	57	\$E	Eligibility indicator for period = 5
16	E6	Char	1	58	\$E	Eligibility indicator for period = 6
17	MRTLSTAT	Char	1	59	\$MSTATUS.	Marital Status
18	RACEETHN	Char	1	60	\$RACECD.	Race/Ethnic Code
19	DAGEQY	Char	3	61		Age (As of 11 December 2005)
20	FIELDAGE	Char	3	64		Age as of April 1, 2006
21	PCM	Char	3	67	\$PCM.	Primary Manager Code (CIV or MIL)
22	LEGDDSCD	Char	2	70	\$DDSFMT.	DDS Code
23	PNLCATCD	Char	1	72	\$PNLCAT.	Personnel Category Code (Duty Status)
24	MBRRELCD	Char	1	73	\$MBRREL.	Member Relationship Code
25	DBENCAT	Char	3	74	\$BENCAT.	Beneficiary Category
26	DMEDELG	Char	1	77	\$MEDELG.	Medical Privlege Code
27	DSPONSVC	Char	1	78	\$SPONSVC.	Derived Sponsor Branch of Service
28	MEDTYPE	Char	1	79	\$MEDTYP.	Medicare Type
29	PATCAT	Char	7	80	\$AGGBCAT.	Aggregated Beneficiary Category
30	ENRID	Char	4	87	\$MISSCHR.	Enrollment DMISID
31	DCATCH	Char	4	91		Catchment Area
32	ACV	Char	1	95	\$ACV2	Alternate Care Value
33	ENLSMPL	Num	8	96	ENLSMP.	ENLSMPL - Enrollment Sampling Group
34	FNSTATUS	Num	8	104	FNSTATS.	Final Status
35	KEYCOUNT	Num	8	112		# of Key Questions Answered
36	POSTSTR	Char	3	120		Post Stratification Cell
37	C06001	Num	4	123	CYN1	Are you adult responsible for child
38	C06002A	Num	4	127	CMARK.	Child covered by TRICARE Prime
39	C06002B	Num	4	131	CMARK.	Child covered by TRICARE Extra/Standard
40	C06002C	Num	4	135	CMARK.	Child covered by Civilian HMO
41	C06002D	Num	4	139	CMARK.	Child covered by Other Civilian Ins.
42	C06002E	Num	4	143	CMARK.	Child covered by Medicaid
43	C06002F	Num	4	147	CMARK.	Child covered by USFHP
44	C06002G	Num	4	151	CMARK.	Child covered by Federal Employee Health

The CONTENTS Procedure

#	Variable	Туре	Len	Pos	Format	Label
45	C06002H	Num	4	155	CMARK.	Not Sure Child used health pln last 12 m
46	C06002I	Num	4	159	CMARK.	Child not cvrd by health pln last 12 mos
47	C06003	Num	4	163	CPLAN1	Which hlth plan did you use most
48 49	C06004	Num	4 4	167	CENROLL.	Past 12 mos, # mos in a row cvrd w/Pln
50	C06005 C06006	Num Num	4	171 175	CTYPE. CYN1 .	Type of facility child used most often Does child have personal Dr/Nurse
51	C06007	Num	4	179	CRATE1	Rating of childs personal Dr/Nurse
52	C06008	Num	4	183	CYN1	Have same personal Dr/Nurse before
53	C06009	Num	4	187	CPROB1	How much prblem to get personal Dr/Nurse
54	C06010	Num	4	191	CYN1	Talk about feeling/growing/behaving
55	C06011	Num	4	195	CYN1	Chld has medical/behavr/oth health cndtn
56 57	C06012 C06013	Num Num	4 4	199 203	CYN1 CYN1 .	Dr undrstnds med/beh/oth affct chld life Dr undrstnds med/beh/oth affct fmly life
58	C06013	Num	4	203	CYN3	Does child have primary care manager
59	C06011	Num	4	211	CYN4	Know name of childs Primary care mgr
60	C06016	Num	4	215	CPROB2	In last 12 mos how much prblm to see PCM
61	C06017	Num	4	219	CWORK.	Is primary care mgr military or civilian
62	C06018	Num	4	223	CYN1	Did you think child needed to see spclst
63	C06019	Num	4	227	CPROB3	How much prblm to see spclst child neede
64	C06020	Num	4	231	CYN1	In last 12 mos did child see specialist
65 66	C06021 C06022	Num Num	4 4	235 239	CRATE2 CYN5	Rating of specialist seen most often Specialist same as personal Dr
67	C06022	Num	4	243	CYN1	Call during req. Hrs to get help/advice
68	C06024	Num	4	247	COFTN1	Called during reg Hrs did you get hlp
69	C06025	Num	4	251	CYN1	Have illness/injury need care right away
70	C06026	Num	4	255	COFTN2	Get needed care as soon as wanted
71	C06027	Num	4	259	CYN1	Make appt for regular/routine hlthcre
72	C06028	Num	4	263	COFTN3	How oftn get appt for care soon as wnted
73	C06029	Num	4	267	CTIMES.	Times to ER
74 75	C06030 C06031	Num Num	4 4	271 275	CDOCCLIN. CYN1	Times to Dr office/Clinic (excluding ER) Needed Any Care, test, or treatment
76	C06031	Num	4	279	CPROB4	Problem to get necessary care
77	C06033	Num	4	283	CYN1	Needed hlth plan apprvl-care/test/treatm
78	C06034	Num	4	287	CPROB4	Problem wait for approval
79	C06035	Num	4	291	COFTN4	Taken to exam room within 15 minutes
80	C06036	Num	4	295	COFTN4	How oftn staff treat w/courtesy &respect
81	C06037	Num	4	299	COFTN4	How ofth were staff helpful
82 83	C06038 C06039	Num Num	4 4	303 307	COFTN4 COFTN4	How oftn did staff listen carefully How oftn did staff explain things to you
84	C06040	Num	4	311	COFTN4	How ofth staff respect what had to say
85	C06041	Num	4	315	CYN6	Child able to talk to Dr
86	C06042	Num	4	319	COFTN5	Dr explain in way for child to undrstnd
87	C06043	Num	4	323	COFTN4	How oftn spend enough time w/child
88	C06044	Num	4	327	CYN1	Questions/concerns about chlds hlth/care
89	C06045	Num	4	331	COFTN6	How ofth Dr make it easy discuss charns
90 91	C06046 C06047	Num Num	4 4	335 339	COFTN6 COFTN6	How oftn get specific info from Dr How oftn your questions answered by Dr
92	C06047	Num	4	343	CYN1	Last 12 mos, chlds hlthcr decsns made
93	C06049	Num	4	347	COFTN6	How ofth Dr involve you as much as whtd
94	C06050	Num	4	351	CRATE3	Rating of childs healthcare
95	C06051	Num	4	355	CYN1	Child enrolled in school/daycare
96	C06052	Num	4	359	CYN1	Need Dr to contact school/daycare
97	C06053	Num	4	363	CYN1	Get help from Dr to contact schl/dycr
98 99	C06054 C06055	Num Num	4 4	367 371	CYN1 CPROB5	Get spcial med equipmnt for child Problem get spcial med equip/devices
100	C06055	Num	4	375	CYN1 .	Help get speial med equip/dev
101	C06057	Num	4	379	CYN1	Try special therapy for child
102	C06058	Num	4	383	CPROB5	Problem get special therapy
103	C06059	Num	4	387	CYN1	Help get spcial therapy
104	C06060	Num	4	391	CYN1	Get treatmnt emotnl/dvlop/behav prob
105	C06061	Num	4	395	CPROB5	Problem get treatmnt emotnl/devel/behav
106	C06062	Num	4	399 403	CYN1	Help get treatmnt emotnl/devel/behav pro Use more thn one kind prvder/hlth srvice
107 108	C06063 C06064	Num Num	4 4	403 407	CYN1 CYN1	Anyone help coordinate childs care
109	C06065	Num	4	411	CYN1	Look for info/written material
110	C06066	Num	4	415	CPROB6	Find/understand info in written material
					_	

The CONTENTS Procedure

111	#	Variable	Туре	Len	Pos	Format	Label
114 C060070		C06067	Num			_	Call customer service to get info
115 C06071 Num							
115							
116						_	± ±
117						_	J 1
118 C06075 Num						_	
190						_	
120						_	
121							
123						_	
124		C06078		4		CYN1	
256 C060812 Num	123	C06079	Num	4	467	CYN1	Mre medical, mntl, education svcs thn usua
126	124	C06080	Num	4	471	CYN1	Use svcs b/c medical, behavioral, oth
127	125	C06081	Num	4	475	CYN1	Svcs b/c condition expected last>=12 mos
128	126	C06082	Num	4	479	CYN1	
129						_	
131 C06087 Num						_	
131						_	
133						_	= - · · · · · · · · · · · · · · · · · ·
133						_	
134						_	
135						_	-
136							
138							
138							
139							
140						_	1 1
142		C06093F		4		_	-
143	141	C06093I	Num	4	539	CINCH.	Child's height without shoes on-inch
144	142	C06094	Num	4	543	CWGT.	Child's weight without shoes on
145 C06097 Num 4 555 CDAYS2 Past Week: Hrs child watched TV 146 C06098 Num 4 559 CDAYS2 Past Week: Child played video game/used c 147 C06099 Num 4 563 CTIMES2 Past Week: Child at fast food 148 C06100 Num 4 567 CTIMES3 Past Year: Child wore seatbelt/rode in sa 149 C06101 Num 4 571 CTIMES3 Past Year: Child wore helmet while riding 150 C06102 Num 4 575 CTIMES4 Past Year: Child wore helmet while riding 151 C06103 Num 4 579 CAGE2 How old is your child 152 C06104 Num 4 583 CSEX. Is child hispanic/Latino: No 154 C06105B Num 4 591 CMARK. Child Hspnc: Weexican/Mexican American/Ch 155 C06105C Num 4 599 CMARK. Child Hspnc: Other Spanish/Hispanic/Latino	143	C06095	Num	4	547	CDAYS1	Child prtcpatd in physicl actvty >=20min
146 C06098 Num 4 559 CDAYS3 Past Week:Child played video game/used c 147 C06099 Num 4 563 CTIMES2 Past Week:Child ate fast food 148 C06101 Num 4 567 CTIMES3 Past Year:Child wore helmet while riding 150 C06101 Num 4 575 CTIMES5 Past Year:Child wore helmet while riding 151 C06103 Num 4 579 CAGE2 How old is your child 152 C06104 Num 4 583 CSEX. Is child male or female 153 C06105A Num 4 587 CMARK. Child Hispanic/Latino: No 154 C06105A Num 4 591 CMARK. Child Hispanic/Latino: No 155 C06105D Num 4 595 CMARK. Child Hispanic/Latino: No 156 C06105D Num 4 697 CMARK. Child Hispanic/Latino: Other Spanish/Hispanic/Latino 157 <	144	C06096	Num	4	551	CDAYS1	Child prtcpatd in physicl actvty >=30min
147 C06099 Num 4 563 CTIMES2 Past Week:Child ate fast food 148 C06100 Num 4 567 CTIMES3 Past Year:Child wore helmet while riding 150 C06101 Num 4 575 CTIMES5 Past Year:Child wore helmet while riding 151 C06103 Num 4 579 CAGE2 How old is your child 152 C06104 Num 4 583 CSEX. Is child male or female 153 C06105A Num 4 581 CMARK. Child Hispanic/Latino: No 154 C06105B Num 4 591 CMARK. Child Hspnc: Mexican/Mexican American/Ch 155 C06105C Num 4 599 CMARK. Child Hspnc: Other Spanish/Hispanic/Latino 157 C06105E Num 4 603 CMARK. Child Hspnc: Other Spanish/Hispanic/Latino 159 C06106A Num 4 611 CMARK. Child race:Black or African American 1						_	
148 C06100 Num 4 567 CTIMES3 Past Year:Child wore seatbelt/rode in sa 149 C06101 Num 4 571 CTIMES4 Past Year:Child wore helmet while riding 150 C06102 Num 4 575 CTIMES5 Past Year:Child wore helmet while riding 151 C06103 Num 4 579 CAGE2 How old is your child 152 C06104 Num 4 583 CSEX. Is child male or female 153 C06105A Num 4 587 CMARK. Child Hspnc: Latino: No 154 C06105B Num 4 591 CMARK. Child Hspnc: Puerto Rican 155 C06105C Num 4 599 CMARK. Child Hspnc: Othen 156 C06105D Num 4 697 CHISP. Is child Hspnc: Othen Spanish/Hispanic/Latino 159 C06106A Num 4 612 CMARK. Child race:White 160 C06106B Nu						_	
149 C06101 Num 4 571 CTIMES4 Past Year:Child wore helmet while riding 150 C06102 Num 4 575 CTIMES5 Past Year:Child wore helmet while riding 151 C06103 Num 4 579 CAGE2 How old is your child 152 C06104 Num 4 583 CSEX. Is child male or female 153 C06105A Num 4 587 CMARK. Child Hspnc: Mexican/Mexican American/Ch 154 C06105B Num 4 591 CMARK. Child Hspnc: Mexican/Mexican American/Ch 155 C06105C Num 4 599 CMARK. Child Hspnc: Other Spanish/Hispanic/Latin 156 C06105E Num 4 603 CMARK. Child Hspnc: Other Spanish/Hispanic/Latin 158 C06105 Num 4 607 CHISP. Is child Hspnc: Other Spanish/Hispanic/Latin 159 C06106A Num 4 611 CMARK. Child Hspnc: Other Spanish/Hispanic/Latin							
150						_	
151						_	-
152 C06104 Num						_	
153						_	-
154 C06105B Num							
155							-
157 C06105E Num			Num	4		CMARK.	
158 C06105 Num 4 607 CHISP. Is child Hispanic/Latino 159 C06106A Num 4 611 CMARK. Child race:White 160 C06106B Num 4 615 CMARK. Child race:Black or African American 161 C06106C Num 4 619 CMARK. Child race:Am. Indian/Alaskan 162 C06106D Num 4 623 CMARK. Child race:Native Hawaiian/Pacific Islnd 163 C06106E Num 4 627 CMARK. Child race:Native Hawaiian/Pacific Islnd 164 C06107 Num 4 631 CAGE1 Your age now 165 C06108 Num 4 635 CSEX. Are you male or female 166 C06109 Num 4 639 CRELEDU. Highest grade/level you completed 167 C06110 Num 4 643 CRELPOL. How related to child 169 ONTIME Char 3 <td>156</td> <td></td> <td>Num</td> <td>4</td> <td>599</td> <td>CMARK.</td> <td></td>	156		Num	4	599	CMARK.	
159 C06106A Num	157	C06105E	Num	4	603	CMARK.	Child Hspnc: Other Spanish/Hispanic/Lati
160 C06106B Num 4 615 CMARK. Child race:Black or African American 161 C06106C Num 4 619 CMARK. Child race:Am. Indian/Alaskan 162 C06106D Num 4 623 CMARK. Child race:Asian 163 C06106E Num 4 627 CMARK. Child race:Native Hawaiian/Pacific Islnd 164 C06107 Num 4 631 CAGE1 Your age now 165 C06108 Num 4 635 CSEX. Are you male or female 166 C06109 Num 4 639 CRELEDU. Highest grade/level you completed 167 C06110 Num 4 643 CRELPOL. How related to policyholder 168 C06111 Num 4 647 CRELATE. How related to child 169 ONTIME Char 3 651 On time indicator 170 FLAG_FIN Char 4 654 \$FINA	158	C06105	Num	4	607	CHISP.	Is child Hispanic/Latino
161 C06106C Num 4 619 CMARK. Child race:Am. Indian/Alaskan 162 C06106D Num 4 623 CMARK. Child race:Asian 163 C06106E Num 4 627 CMARK. Child race:Native Hawaiian/Pacific Islnd 164 C06107 Num 4 631 CAGE1 Your age now 165 C06108 Num 4 635 CSEX. Are you male or female 166 C06109 Num 4 639 CRELEDU. Highest grade/level you completed 167 C06110 Num 4 643 CRELPOL. How related to policyholder 168 C06111 Num 4 647 CRELATE. How related to child 169 ONTIME Char 3 651 On time indicator 170 FLAG_FIN Char 4 654 \$FINAL Final Disposition 171 DUFFLAG Char 3 658 Multiple Response Indic			Num				
162 C06106D Num 4 623 CMARK. Child race:Asian 163 C06106E Num 4 627 CMARK. Child race:Native Hawaiian/Pacific Islnd 164 C06107 Num 4 631 CAGE1 Your age now 165 C06108 Num 4 635 CSEX. Are you male or female 166 C06109 Num 4 639 CRELEDU. Highest grade/level you completed 167 C06110 Num 4 643 CRELEDU. How related to policyholder 168 C06111 Num 4 647 CRELATE. How related to child 169 ONTIME Char 3 651 On time indicator 170 FLAG_FIN Char 4 654 \$FINAL Final Disposition 171 DUFFLAG Char 3 658 Multiple Response Indicator 172 WEB Num 8 661 WEB. Web/mail-out survey indicator </td <td></td> <td></td> <td></td> <td></td> <td></td> <td></td> <td></td>							
163 C06106E Num 4 627 CMARK. Child race:Native Hawaiian/Pacific Islnd 164 C06107 Num 4 631 CAGE1 Your age now 165 C06108 Num 4 635 CSEX. Are you male or female 166 C06109 Num 4 639 CRELEDU. Highest grade/level you completed 167 C06110 Num 4 643 CRELEDU. How related to policyholder 168 C06111 Num 4 647 CRELATE. How related to child 169 ONTIME Char 3 651 On time indicator 170 FLAG_FIN Char 4 654 \$FINAL Final Disposition 171 DUPFLAG Char 3 658 Multiple Response Indicator 172 WEB Num 8 661 WEB. Web/mail-out survey indicator 173 N1A Num 4 669 Coding Scheme Note 1							
164 C06107 Num 4 631 CAGE1 Your age now 165 C06108 Num 4 635 CSEX. Are you male or female 166 C06109 Num 4 639 CRELEDU. Highest grade/level you completed 167 C06110 Num 4 643 CRELPOL. How related to policyholder 168 C06111 Num 4 647 CRELATE. How related to child 169 ONTIME Char 3 651 On time indicator 170 FLAG_FIN Char 4 654 \$FINAL. Final Disposition 171 DUPFLAG Char 3 658 Multiple Response Indicator 172 WEB Num 8 661 WEB. Web/mail-out survey indicator 173 N1A Num 4 669 Coding Scheme Note 1A 174 N1 Num 4 673 Coding Scheme Note 2							
165 C06108 Num 4 635 CSEX. Are you male or female 166 C06109 Num 4 639 CRELEDU. Highest grade/level you completed 167 C06110 Num 4 643 CRELPOL. How related to policyholder 168 C06111 Num 4 647 CRELATE. How related to child 169 ONTIME Char 3 651 On time indicator 170 FLAG_FIN Char 4 654 \$FINAL. Final Disposition 171 DUPFLAG Char 3 658 Multiple Response Indicator 172 WEB Num 8 661 WEB. Web/mail-out survey indicator 173 NIA Num 4 669 Coding Scheme Note 1A 174 N1 Num 4 673 Coding Scheme Note 2							
166 C06109 Num 4 639 CRELEDU. Highest grade/level you completed 167 C06110 Num 4 643 CRELPOL. How related to policyholder 168 C06111 Num 4 647 CRELATE. How related to child 169 ONTIME Char 3 651 On time indicator 170 FLAG_FIN Char 4 654 \$FINAL. Final Disposition 171 DUPFLAG Char 3 658 Multiple Response Indicator 172 WEB Num 8 661 WEB. Web/mail-out survey indicator 173 NIA Num 4 669 Coding Scheme Note 1A 174 N1 Num 4 673 Coding Scheme Note 1 175 N2 Num 4 677 Coding Scheme Note 2						_	<u> </u>
167 C06110 Num 4 643 CRELPOL. How related to policyholder 168 C06111 Num 4 647 CRELATE. How related to child 169 ONTIME Char 3 651 On time indicator 170 FLAG_FIN Char 4 654 \$FINAL. Final Disposition 171 DUPFLAG Char 3 658 Multiple Response Indicator 172 WEB Num 8 661 WEB. Web/mail-out survey indicator 173 N1A Num 4 669 Coding Scheme Note 1A 174 N1 Num 4 673 Coding Scheme Note 1 175 N2 Num 4 677 Coding Scheme Note 2							-
168 C06111 Num 4 647 CRELATE. How related to child 169 ONTIME Char 3 651 On time indicator 170 FLAG_FIN Char 4 654 \$FINAL. Final Disposition 171 DUPFLAG Char 3 658 Multiple Response Indicator 172 WEB Num 8 661 WEB. Web/mail-out survey indicator 173 N1A Num 4 669 Coding Scheme Note 1A 174 N1 Num 4 673 Coding Scheme Note 1 175 N2 Num 4 677 Coding Scheme Note 2							
169 ONTIME Char 3 651 On time indicator 170 FLAG_FIN Char 4 654 \$FINAL. Final Disposition 171 DUPFLAG Char 3 658 Multiple Response Indicator 172 WEB Num 8 661 WEB. Web/mail-out survey indicator 173 N1A Num 4 669 Coding Scheme Note 1A 174 N1 Num 4 673 Coding Scheme Note 1 175 N2 Num 4 677 Coding Scheme Note 2							
170 FLAG_FIN Char 4 654 \$FINAL. Final Disposition 171 DUPFLAG Char 3 658 Multiple Response Indicator 172 WEB Num 8 661 WEB. Web/mail-out survey indicator 173 N1A Num 4 669 Coding Scheme Note 1A 174 N1 Num 4 673 Coding Scheme Note 1 175 N2 Num 4 677 Coding Scheme Note 2						CREEFITE.	
171 DUPFLAG Char 3 658 Multiple Response Indicator 172 WEB Num 8 661 WEB. Web/mail-out survey indicator 173 N1A Num 4 669 Coding Scheme Note 1A 174 N1 Num 4 673 Coding Scheme Note 1 175 N2 Num 4 677 Coding Scheme Note 2						\$FINAL.	
172 WEB Num 8 661 WEB. Web/mail-out survey indicator 173 N1A Num 4 669 Coding Scheme Note 1A 174 N1 Num 4 673 Coding Scheme Note 1 175 N2 Num 4 677 Coding Scheme Note 2		_					-
174 N1 Num 4 673 Coding Scheme Note 1 175 N2 Num 4 677 Coding Scheme Note 2						WEB.	
175 N2 Num 4 677 Coding Scheme Note 2	173	N1A	Num	4	669		Coding Scheme Note 1A
		N1	Num				-
176 N3 Num 4 681 Coding Scheme Note 3							-
	176	И3	Num	4	681		Coding Scheme Note 3

The CONTENTS Procedure

#	Variable	Type	Len	Pos	Format	Label
177	N4	Num	4	685		Coding Scheme Note 4
178	N5	Num	4	689		Coding Scheme Note 5
179	N6	Num	4	693		Coding Scheme Note 6
180	N7	Num	4	697		Coding Scheme Note 7
181	N8	Num	4	701		Coding scheme Note 8
182	N9	Num	4	705		Coding scheme Note 9
183	N10	Num	4	709		Coding Scheme Note 10
184	N11	Num	4	713		Coding Scheme Note 11
185 186	N12 N13	Num Num	4 4	717 721		Coding Scheme Note 12 Coding Scheme Note 13
187	N13	Num	4	725		Coding Scheme Note 13
188	N15	Num	4	729		Coding Scheme Note 15
189	N16	Num	4	733		Coding Scheme Note 16
190	N17	Num	4	737		Coding Scheme Note 17
191	N18	Num	4	741		Coding Scheme Note 18
192	N19	Num	4	745		Coding Scheme Note 19
193	N20	Num	4	749		Coding Scheme Note 20
194	N21	Num	4	753		Coding Scheme Note 21
195	N22	Num	4	757		Coding Scheme Note 22
196	N23	Num	4 4	761		Coding Scheme Note 23
197 198	N24 N25	Num Num	4	765 769		Coding Scheme Note 24 Coding Scheme Note 25
199	N26	Num	4	773		Coding Scheme Note 26
200	N27	Num	4	777		Coding Scheme Note 27
201	N28	Num	4	781		Coding Scheme Note 28
202	N29	Num	4	785		Coding Scheme Note 29
203	N30	Num	4	789		Coding Scheme Note 30
204	N31	Num	4	793		Coding Scheme Note 31
205	MISS_1	Num	8	797	HAMISS.	Count of: Violates Skip Pattern
206	MISS_4	Num	8	805	HAMISS.	Count of: Incomplete grid error
207	MISS_5	Num	8	813	HAMISS.	Count of: Dont know or not sure
208 209	MISS_6	Num	8 8	821 829	HAMISS.	Count of: Not applicable - valid skip
210	MISS_7 MISS_8	Num Num	8	837	HAMISS. HAMISS.	Count of: Out-of-range error Count of: Multiple response error
211	MISS_8 MISS_9	Num	8	845	HAMISS.	Count of: No response - invalid skip
212	MISS_TOT	Num	8	853	HAMISS.	Total number of missing responses
213	CONUS	Num	3	861	CONUSMHS.	CONUS - CONUS/OCONUS Indicator
214	XENRLLMT	Num	8	864	ENROLL.	Enrollment in TRICARE Prime
215	XENR_PCM	Num	8	872	PCM.	Enrollment by PCM type
216	XINS_COV	Num	8	880	INSURE.	Insurance Coverage
217	XBNFGRP	Num	8	888	XBGC_S.	Constructed Beneficiary Group
218	XBMIPCT	Num	4	896	D147.63.55	Body Mass Index Child Percentile
219 220	XBMICAT	Num	3 3	900 903	BMICAT.	Body Mass Index Category TNEX Region
221	XTNEXREG KMILOFFC	Num Num	8	903	TNEX. HAYNN.	Office wait of >15 min-Mil
222	KCIVOFFC	Num	8	914	HAYNN.	Office wait of >15 min-Civ
223	KBGPRB1	Num	8	922	HAYNN.	Big problem getting referrals to spclst
224	KBGPRB2	Num	8	930	HAYNN.	Big problem getting necessary care
225	KMILOP	Num	8	938	CTIMES.	Outpatient visits to Military facility
226	KCIVOP	Num	8	946	CTIMES.	Outpatient visits to Civilian facility
227	KCIVINS	Num	8	954	HAYNN2	Beneficiary covered by civilian insuranc
228	BWT	Num	8	962		BWT - Basic Sampling Weight
229	ADJWT	Num	8	970		Adjusted Weight
230 231	POP WRWT	Num Num	8 8	978 986		DEERS population by CELLNAME for weights Final Weight
232	WRWT1	Num	8	994		Replicated/JackKnife Weight 1
233	WRWT2	Num	8	1002		Replicated/JackKnife Weight 2
234	WRWT3	Num	8	1010		Replicated/JackKnife Weight 3
235	WRWT4	Num	8	1018		Replicated/JackKnife Weight 4
236	WRWT5	Num	8	1026		Replicated/JackKnife Weight 5
237	WRWT6	Num	8	1034		Replicated/JackKnife Weight 6
238	WRWT7	Num	8	1042		Replicated/JackKnife Weight 7
239	WRWT8	Num	8	1050		Replicated/JackKnife Weight 8
240	WRWT9	Num	8	1058		Replicated/JackKnife Weight 9
241	WRWT10	Num	8	1066		Replicated/JackKnife Weight 10
242	WRWT11	Num	8	1074		Replicated/JackKnife Weight 11

243	WRWT12	Num	8	1082	Replicated/JackKnife Weight	12
244	WRWT13	Num	8	1090	Replicated/JackKnife Weight	13
245	WRWT14	Num	8	1098	Replicated/JackKnife Weight	14
246	WRWT15	Num	8	1106	Replicated/JackKnife Weight	15
247	WRWT16	Num	8	1114	Replicated/JackKnife Weight	16
248	WRWT17	Num	8	1122	Replicated/JackKnife Weight	17
249	WRWT18	Num	8	1130	Replicated/JackKnife Weight	18
250	WRWT19	Num	8	1138	Replicated/JackKnife Weight	19
251	WRWT20	Num	8	1146	Replicated/JackKnife Weight	20
252	WRWT21	Num	8	1154	Replicated/JackKnife Weight	21
253	WRWT22	Num	8	1162	Replicated/JackKnife Weight	22
254	WRWT23	Num	8	1170	Replicated/JackKnife Weight	23
255	WRWT24	Num	8	1178	Replicated/JackKnife Weight	24
256	WRWT25	Num	8	1186	Replicated/JackKnife Weight	25
257	WRWT26	Num	8	1194	Replicated/JackKnife Weight	
258	WRWT27	Num	8	1202	Replicated/JackKnife Weight	
259	WRWT28	Num	8	1210	Replicated/JackKnife Weight	
260	WRWT29	Num	8	1218		29
261	WRWT30	Num	8	1226		30
262	WRWT31	Num	8	1234		31
263	WRWT32	Num	8	1242	-	32
264	WRWT33	Num	8	1250	Replicated/JackKnife Weight	
265	WRWT34	Num	8	1258	Replicated/JackKnife Weight	
266	WRWT35	Num	8	1266	Replicated/JackKnife Weight	
267	WRWT36	Num	8	1274	-	36
268	WRWT37	Num	8	1282	-	
269	WRWT38	Num	8	1290	-	38
270	WRWT39	Num	8	1298	Replicated/JackKnife Weight	
271	WRWT40	Num	8	1306	Replicated/JackKnife Weight	
271	WRWT41	Num	8	1314	Replicated/JackKnife Weight	
273	WRWT42	Num	8	1322	Replicated/JackKnife Weight	
274	WRWT43	Num	8	1330	Replicated/JackKnife Weight	
275	WRWT44	Num	8	1338	Replicated/JackKnife Weight	
276	WRWT45	Num	8	1346	Replicated/JackKnife Weight	
277	WRWT46	Num	8	1354	Replicated/JackKnife Weight	
278	WRWT47	Num	8	1362	Replicated/JackKnife Weight	
279	WRWT48	Num	8	1370	Replicated/JackKnife Weight	
280	WRWT49	Num	8	1378	Replicated/JackKnife Weight	
281	WRWT50	Num	8	1386	Replicated/JackKnife Weight	
282	WRWT51	Num	8	1394	Replicated/JackKnife Weight	
283	WRWT52	Num	8	1402	Replicated/JackKnife Weight	
284	WRWT53	Num	8	1410	Replicated/JackKnife Weight	
285	WRWT54	Num	8	1418	Replicated/JackKnife Weight	
286	WRWT55	Num	8	1426	Replicated/JackKnife Weight	
287	WRWT56	Num	8	1434	Replicated/JackKnife Weight	
288	WRWT57	Num	8	1442	Replicated/JackKnife Weight	57
289	WRWT58	Num	8	1450	Replicated/JackKnife Weight	58
290	WRWT59	Num	8	1458	Replicated/JackKnife Weight	59
291	WRWT60	Num	8	1466	Replicated/JackKnife Weight	60

PAGE IS INTENTIONALLY LEFT BLANK TO ALLOW FOR DOUBLE-SIDED (COPYING

APPENDIX F RESPONSE RATE TABLE

PAGE IS INTENTIONALLY LEFT BLANK TO ALLOW FOR DOUBLE-SIDED (COPYING

RESPONSE RATES BY ENROLLMENT GROUP, AGE GROUP, CONUS/OCUNUS AND TNEX REGION

		RR Unweighted Response Rate	RR _w Weighted Response Rate
	Overall	25.8	26.5
Enrollment Group	CONUS-Enrolled CONUS-Not enrolled	27.9 22.9	28.0 23.5
Age Group	Younger than 6 years old	23.9	24.7
	Between 6 and 12 years old	26.2	26.6
	Between 13 and 17 years old	27.5	28.3
CONUS/OCONUS	CONUS	26.1	26.7
	OCONUS	23.8	23.3
TNEX Region	North	27.6	27.9
	South	24.6	25.3
	West	26.1	26.8
	Overseas	23.8	23.3

Note: TNEX region refers to Beneficiary's TNEX region.